# AGENDA REGULAR MEETING May 8, 2023 7:00 p.m.

CALL TO ORDER
PLEDGE OF ALLEGIANCE
ROLL CALL

1. A	PPROVAL	<b>OF MINUTES -</b>	Regular	Meeting.	April 24.	. 2023
------	---------	---------------------	---------	----------	-----------	--------

Pages 02-05

#### 2. PUBLIC COMMENTS

Comments in this portion of the meeting will be held to a maximum of five (5) minutes. Scheduled requests shall be allotted fifteen (15) minutes. Requests to address the council or to be on the agenda must be given to the city clerk no later than noon (12:00) on the Wednesday preceding a scheduled council meeting (council meetings are scheduled for the second and fourth Monday of every month). Prior to making comments, please state the following: First & Last Name, Your Address and Ward.

3.	<b>BUSINESS</b>	AND	<b>DISCUSSION</b>	<b>ITEMS</b>
----	-----------------	-----	-------------------	--------------

EARINGS  023-02 – 811 N 8 <sup>th</sup> Nuisance Resolution 023-03 – 605 N 15 <sup>th</sup> Nuisance Resolution 023-04 – 700 Calhoun Nuisance Resolution 023-05 – 509 Carolina Nuisance Resolution 023-06 – 906 Calhoun Nuisance Resolution	Pages 07-11 Pages 12-16 Pages 17-21 Pages 22-26 Pages 27-31
umption Request – Lee Dam Center, June 3	
Tish Outhet eport – April 2023 pense Report – April 2023 Ige's Report – April 2023	Page 32 Pages 33-34 Pages 35-36 Pages 37-40
OF APPROPRIATIONS ORDINANCE NO. 3797	Pages 41-45
crator s p – May 25th ector	Page 46 Pages 47-54 Pages 55-65
l	trator ls op – May 25th oector us/Unsafe Structure; 205 Calhoun – Will Ralph

#### 8. STANDING COMMITTEE REPORTS

- 1. Street
- 2. Water & Wastewater Treatment
- 3. Parks & Recreation
- 4. Cemetery & Airport
- 5. Police & Fire
- 6. Administration & Finance

## 9. APPOINTMENTS & WAGE DETERMINATIONS

1. Library Board --

Dixie Talbot replacing Bryan Kracht - May 2023 - April 2027 Page 66 Ross Right - Second Term May 2023 - April 2027

10. CITY ATTORNEY

- 11. EXECUTIVE SESSION
- 12. ROUNDTABLE DISCUSSION ADJOURNMENT

1

# Regular Meeting City Hall, Marysville, Kansas-April 24, 2023

Members of the Governing Body of the City of Marysville were called to order in regular session at 7:00 p.m. on the date and place noted above with Mayor Barnes in the chair. City Administrator St. John, and City Clerk Holle were also present.

After the Pledge of Allegiance, roll call was answered by the following council members: Frye, Keating, Beikman, Goracke, Price, Behrens, and Throm. A quorum was present. CM Snellings was absent.

The minutes from the April 10, 2023, regular meeting were presented for approval. CM Goracke moved; CM Beikman seconded to approve the minutes as presented. Motion carried 7-0 voice vote.

#### **PUBLIC COMMENTS:**

City Attorney McNish entered the Council Chamber at 7:06 p.m.

#### **BUSINESS AND DISCUSSION ITEMS:**

- 1. MOTHER'S DAY MARKET REQUESTS. Stacie Mayer from Chamber/Main Street requested the City's help with Mother's Day Market which helps fund the Koester House Museum. The committee requests: City Park closed from 4:00 p.m. Friday May 12<sup>th</sup> thru May 14<sup>th</sup>; No camping in the park during this period; extra trash receptacles; dumpsters from Temps; clean and restock the restrooms in the park Saturday and Sunday; pick up the potatoes prepared by RSVP (Lincoln Center) and MHS home economics class (Rm 201) and take to the Wagon Wheel for storage. The chicken BBQ will be held at the Helvering Center. Stacie will call for the porta potties and consult with Parks Supervisor Cercone for placement. CM Beikman moved, CM Throm seconded to approve the requests. Motion carried unanimously.
- 2. BIG BLUE RIVER DAYS REQUESTS. Stacie Mayer from Chamber/Main Street presented requests from the Big Blue River Days Committee: block the 7th Street Corridor from Broadway to Walnut and Elm from 6th to 8th Street including the parking lots from Thursday, June 1st until Sunday, June 4th at noon; close Broadway in front of the Pony Statue from 6 p.m. to midnight on both June 2nd and 3rd for bands and dancing; Saturday, June 3rd; close Broadway from 10th Street to 5th Street and half block side street closures for show cars; free pool passes to BBQ and car show families; use of the green space beside the Pony Statue for games Friday night and Saturday night; bin structure for information and beer sales at 7th and Broadway; allow beer sales and consumption on the blocked streets in the 7th Street Corridor and on Broadway when blocked. The committee would like to have a parade on Saturday at 4:00 p.m. CC Holle informed the Council there could be no alcohol consumption on Broadway when the street is not barricaded, and motor vehicle traffic is allowed. Alcohol sales will need to cease, and consumption will stop during the parade. CM Beikman moved, CM Goracke seconded to approve the Big Blue River Days requests. Motion carried unanimously.

**CONSENT AGENDA.** The Consent Agenda was presented for consideration. CM Throm moved, CM Frye seconded to approve the Consent Agenda. Motion carried 7-0. The Consent Agenda consisted of the following:

1. Alcohol Consumption at Lee Dam Art Center-Barbara Wilson Family Reunion July 2<sup>nd</sup>.

**2.** Due to rain the Marysville FFA postponed the Truck, Tractor and Car Show until May 7<sup>th</sup>. The City Park will be closed from 10:30 a.m. to 3:30 p.m.

### APPROPRIATIONS ORDINANCE NO. 3796

- 1. Claims against the funds of the City were submitted for Council consideration as follows: General Fund, \$238,983.29; Water Revenue Fund, \$71,341.35; Sewage Revenue Fund, \$38,581.98; Airport Revolving Fund, \$14,028.75; Bond & Interest Fund, \$45,436.60; Library Revolving, \$10,544.73; Swim Pool Sales Tax, \$5,813.95; Koester Block Maintenance, \$42,973.27; Employee Benefit Fund, \$33,178.10; Transient Guest Tax, \$33.93; Sales Tax Improvements, \$35,798.28; making a total of \$536,714.23.
- 2. An appropriations ordinance was introduced and considered to honor claims against the funds of the City as audited by the Finance Committee. CM Throm moved; CM Goracke seconded to approve the appropriations ordinance totaling \$536,714.23. Motion to approve the appropriations ordinance carried by 7-0 roll call vote. City Clerk Holle assigned Ordinance No. 3796.

#### **STAFF REPORTS:**

#### **CITY ADMINISTRATOR:**

- 1. ADA RAMPS/CURB AND GUTTER PROJECT. CA St. John presented bids for the ADA ramps and curb and gutter project for 2023: Jadwin Construction, \$215,327.90; Inline Construction, \$149,650.00. This project is to be completed by November 3, 2023. CM Throm moved to accept the low bid from Inline for \$149,650.00, CM Beikman seconded. Motion carried unanimously.
- 2. **KEYSTONE AND 11**<sup>TH</sup> **TERRACE ENGINEERING.** CA St. John included a quote from BG Consultants to include Keystone Road from 12<sup>th</sup> Road to 11<sup>th</sup> Terrace and 11<sup>th</sup> Terrace to Dawson Drive in the project. The cost would be \$48,100.00. After Council discussion about the shelf life of engineering plans and the fact that the City does not own the entire road CM Throm moved to approve the quote from BG Consultants for \$48,100.00, CM Frye seconded. Motion carried 6-1 with CM Price voting no. CM Keating stated for the record before there is a construction project on 12<sup>th</sup> Road, Keystone Road, and 11<sup>th</sup> Terrace there will be annexations of properties along those roads.
- **3. CCLIP PHASE 2 ENGINEERING.** KDOT CCLIP Highway 77 Pavement Restoration Project was approved previously. BG Consultants was the only firm to present a request for qualifications to engineer the project. CM Throm moved, CM Keating seconded to approve BG Consultants RFQ for Phase 2 of the CCLIP project on Highway 77. Motion carried unanimously.
- **4. STREAM BANK PROJECT DIRT.** CA St. John said there will be 10,000 cubic yards of dirt removed during the stream bank stabilization project near the levee. Inline Construction will haul the dirt from that location to the wetland project. CM Beikman said he had a contact near Washington looking to get rid of dirt as well. It will take large quantities of dirt to build up the wetlands for the lagoon project.
- **5. LEAD SERVICE LINE SURVEY.** The City has only received 383 surveys of the total 1603 surveys mailed out in February. These surveys for lead service lines are required by the federal government. CA St. John asked citizens turn in the surveys.

#### **STANDING COMMITTEE REPORTS:**

#### STREET:

- 1. **HOLES LEFT FROM AT&T PROJECT.** CM Throm said the AT&T crew that put new lines in along Highway 36 have left holes filled with dirt that need to be fixed with concrete before they come back to asphalt the holes.
- 2. 10<sup>th</sup> & CENTER. CM Frye said at the corner of 10<sup>th</sup> and Center Street when you are west bound on the east side the asphalt has pushed out from the concrete curb and gutter creating a large bump.
- **3. NORTH STREET & 11**<sup>TH</sup> **ROAD MARKINGS.** CM Keating said North Street and 11<sup>th</sup> Road north has been painted after the overlay. He also said 16<sup>th</sup> Street has been completed. CA St. John reported Hall Brothers will do 9<sup>th</sup> Street and Elm Street later. Hall Brothers has not asphalted the taxiway at the Airport yet but will complete it later as well.

#### **WATER & WASTEWATER:**

- 1. MANHOLES IN HIGHWAY 36. CM Throm asked for an update on the manhole project. CA St. John said that project is going out to bid.
- 2. 8<sup>TH</sup> STREET & ELM WATER PROJECT. CM Price asked for an update on the 8<sup>th</sup> Street and Elm Street water line project. CA St. John said that project has not been approved by KDHE yet.
- **3. MANHOLE S 9**<sup>TH</sup> **STREET.** CA Frye said the manhole on south 9<sup>th</sup> Street near the Advocate that was dug up and put back by AT&T during their project has loose bricks and has been raised. causing a hump in the street.

### **PARKS & RECREATION:**

1. **SWIM POOL UPDATE.** CM Throm asked for an update on the pool. CC Holle said we have 8 lifeguards plus 1 guard that needs to be recertified. The pool needs more lifeguards to be open daily. The pool may be closed on Mondays again plus Saturday evenings. Thrasher has been here to stabilize the concrete on the deck of the pool. They will not fix the zero entry until the City is replacing all the diamond brite in the bottom of the pool. Manhattan Energy Center has also been here and started to fix the diamond brite in the diving well and will replace the missing tiles on the bench in the island. They will grout the areas that are necessary. After the diamond brite cures for 3 to 24 hours the pool must be filled with water.

## **CEMETERY & AIRPORT:**

### **POLICE & FIRE:**

#### **ADMINISTRATION & FINANCE:**

1. CONVENTION & TOURISM MEETING. CM Behrens asked if an Admin Finance meeting with the C&T Committee, MCDC, and Chamber/Main Street had been scheduled yet to further discuss a tourism director. No meeting has been scheduled yet.

#### **APPOINTMENTS:**

#### **CITY ATTORNEY:**

**EXECUTIVE SESSION:** At 7:55 p.m. CM Goracke moved to recess in executive session to discuss possible acquisition of real estate exception KSA 75-4319 (b) (6) and exception K.S.A. 75-4319(b)(2) for consultation with an attorney on matters deemed privileged in an attorney-client relationship about litigation or claims against the city. This session will include the Mayor, City Council, City Administrator, and the City Attorney. The open meeting will resume in the city council chamber at 8:15 p.m. CM Throm seconded. Motion carried 7-0. At 8:15 p.m. the council reconvened. Mayor Barnes reported no action was taken during the executive session and the regular session was continuing.

### **ROUND TABLE DISCUSSION:**

- 1. CONDOLENCES TO HUGHES FAMILY. CM Frye and CM Keating extended condolences to the Hughes family. Terry Hughes served on the City Council for one term.
- **2. JUDGES EDUCATIONAL CLASSES.** CA McNish reported he had attended a free class of judges.
- **3. KOESTER BLOCK REPAIRS.** CM Price asked if the downspout on the back of the Koester Block businesses had been replaced. It was replaced today.

There being no further business, at 8:17 p.m. CM Frye moved to adjourn, CM Goracke seconded. Motion carried unanimously.

Cindy Holle City Clerk



Marysville Chamber and Main Street 617 Broadway, PO Box 16 Marysville, Ks 66508 785.562.3101

May 3, 2023

Re: Mother's Day Flea Market

Dear Mayor Barnes, City Administrator St. John and City Council Members,

Marysville Chamber and Main Street has an additional request for barricades for the Mother's Day Flea Market and Chicken Barbecue May 13<sup>th</sup> and 14<sup>th</sup>. In moving the barbecue to the Helvering Center, we will need a place for the cookers/smokers to be. We are asking to have the area between Broadway and the alley behind the Wagon Wheel Café barricaded.

Thank you for your assistance in helping create a safe environment for this event enjoyed by many.

Sincerely,

Stacie Mayer Executive Director

# **RESOLUTION NO. 2023-02**

# RESOLUTION FOLLOWING HEARING ON NUISANCE VIOLATION BEFORE THE GOVERNING BODY ON MAY 8, 2023

WHEREAS, pursuant to Chapter 8, Article 2 of the Code of the City of Marysville, Kansas, notice was given to MICHAEL TETER with regard to 811 N 8<sup>th</sup> Street, Marysville, Marshall County, Kansas, on April 10, 2023, regarding violations of Chapter **8-201** of said Code (commonly referred to as the Health and Welfare Code); and

WHEREAS Michael Teter did not request a hearing, nor did he appear on May 8 13, 2023 as pursuant to the Code of the City of Marysville; however, the Governing Body did discuss the alleged violations as aforementioned on May 8, 2023, and

WHEREAS the Governing Body indicated the following deadline would apply for compliance in the area of concern: The area of 811 N 8<sup>th</sup> Street, Marysville, Marshall County, Kansas, shall be in compliance prior to April 21, 2023.

NOW, THEREFORE, IT IS RESOLVED by the Governing Body of the City of Marysville, Kansas, that the above aforementioned deadline as applicable to the respective area shall apply and be deemed final; and


IT IS FURTHER RESOLVED that if compliance is not met in this area by May 18, 2023, the City Inspector shall abate the violation with the costs assessed against the lot or parcel of ground as provided by Chapters 8-208 and 8-210 of the Marysville Code of Ordinances.

IT IS SO RESOLVED.

PASSED AND APPROVED this 8th day of May 2023, by the Governing Body of the City of Marysville, Kansas.

FORMALIZED IN WRITING ON THIS 8<sup>TH</sup> DAY OF MAY 2023.

(Seal)	
	JASON BARNES Mayor
ATTEST:	
LUCINDA HOLLE City Clerk	



209 NORTH 8<sup>TH</sup> ST., MARYSVILLE, KS 66508 ◆ PH: (785) 562-5331 FAX: (785) 562-2449

# **NOTICE OF VIOLATION**

of City Code, Chapter 8, Article 2, Section 8-201, relating to health nuisances as defined. Providing for notice and providing for removal by the City of Marysville and providing for charges, therefore.

**DATE:** 4/10/2023

**OWNER AND/OR TENANT:** Michael Teter **LOCATION OF INSPECTION:** 811 N. 8<sup>th</sup> St.

**PHOTO(S) & INSTRUCTIONS TO ABATE:** Please note the pictures I have taken, these areas are in violation of city code, please clean up these areas at your earliest convenience which is the trash and wood and miscellaneous items. We greatly appreciate your cooperation and prompt action to this situation and helping keep Marysville clean.

Inspection of your property within the city limits of Marysville, Kansas reveals that there is a health nuisance on your property that is in violation of City Code, Chapter 8, Article 2, Section 8-201.

The above-referenced property is in violation of the Marysville Code of Ordinances because of the following conditions:

8-201. NUISANCES UNLAWFUL; DEFINED. It shall be unlawful for any person to maintain or permit any nuisance within the city as defined, without limitation, as follows:

- (a) Filth, excrement, lumber, rocks, dirt, cans, paper, trash, metal or any other offensive or disagreeable thing or substance thrown or left or deposited upon any street, avenue, alley, sidewalk, park, public or private enclosure or lot whether vacant or occupied.
- (b) All dead animals not removed within 24 hours after death.
- (c) Any place or structure or substance which emits or causes any offensive, disagreeable or nauseous odors.
- (d) All stagnant ponds or pools of water.
- (e) All grass or weeds or other unsightly vegetation not usually cultivated or grown for domestic use or to be marketed or for ornamental purposes.
- (f) Abandoned iceboxes or refrigerators kept on the premises under the control of any person or deposited on the sanitary landfill.
- (g) All articles or things whatsoever caused, kept maintained or permitted by any person to the injury, annoyance, or inconvenience of the public or of any neighborhood.
- (h) Any fence, structure, thing, or substance placed upon or being upon any street, sidewalk, alley, or public ground to obstruct the same, except as permitted by the laws of the city. (K.S.A. 21-4106:4107; Code 2011)

As the owner or tenant of the property in which the violation is found you have **10 days from the date of this notice** to abate the condition(s) in violation or request a hearing before the governing body of the matter as provided by section 8-206 of the City Code. If you so request, your hearing will be at the next City Council meeting, which is presently scheduled for **04/24/2023** at 7:00 p.m.

A follow-up inspection will be conducted on **04/21/2023** to ensure compliance with this request. Your prompt attention to this matter will be appreciated.

Should the person, corporation, partnership, or association listed on this notice fail to properly abate the nuisance or request a hearing, the matter may be referred to the prosecutor to be filed in the municipal court against such person, corporation, partnership or association and upon conviction of any violation of provisions of section 8-201, may be fined in an amount not to exceed \$250 plus court costs.

In addition to, or as an alternative to prosecution, the public officer may seek to remedy violations of this section in the following manner. If a person to whom a notice has been sent has neither alleviated the conditions causing the alleged violation nor requested a hearing before the governing body within the time periods specified, the public officer may present a resolution to the governing body for adoption authorizing the public officer or other agents of the city to abate the conditions causing the violation at the end of 10 days after passage of the resolution. The resolution shall further provide that the costs incurred by the city shall be charged against the lot or parcel of ground on which the nuisance was located. A copy of the resolution shall be served upon the person in violation.

If you have any question regarding the enforcement of this order, contact the Building Inspector at 785-562-5331.

Thank you for your cooperation in this matter.

Hober U Stock

**Code Enforcement Officer** 





5/3/2023 follow up pictures





# RESOLUTION NO. 2023-03

# RESOLUTION FOLLOWING HEARING ON NUISANCE VIOLATION BEFORE THE GOVERNING BODY ON MAY 8, 2023

WHEREAS, pursuant to Chapter 8, Article 2 of the Code of the City of Marysville, Kansas, notice was given to MAKUN PROPERTIES, LLC with regard to 605 N 15<sup>th</sup> Street, Marysville, Marshall County, Kansas, on April 10, 2023, regarding violations of Chapter **8-201** of said Code (commonly referred to as the Health and Welfare Code); and

WHEREAS Makun Properties, LLC did not request a hearing, nor did she appear on May 8, 2023, as pursuant to the Code of the City of Marysville; however, the Governing Body did discuss the alleged violations as aforementioned on May 8, 2023, and

WHEREAS the Governing Body indicated the following deadline would apply for compliance in the area of concern: The area of 605 N 15<sup>th</sup> Street, Marysville, Marshall County, Kansas, shall be in compliance prior to April 24, 2023.

NOW, THEREFORE, IT IS RESOLVED by the Governing Body of the City of Marysville, Kansas, that the above aforementioned deadline as applicable to the respective area shall apply and be deemed final; and


IT IS FURTHER RESOLVED that if compliance is not met in this area by May 18, 2023, the City Inspector shall abate the violation with the costs assessed against the lot or parcel of ground as provided by Chapters 8-208 and 8-210 of the Marysville Code of Ordinances.

IT IS SO RESOLVED.

PASSED AND APPROVED this 8th day of May 2023, by the Governing Body of the City of Marysville, Kansas.

FORMALIZED IN WRITING ON THIS 8<sup>TH</sup> DAY OF MAY 2023.

(Seal)	
	JASON BARNES Mayor
ATTEST:	
LUCINDA HOLLE City Clerk	



209 NORTH 8<sup>TH</sup> ST., MARYSVILLE, KS 66508 ◆ PH: (785) 562-5331 FAX: (785) 562-2449

# **NOTICE OF VIOLATION**

of City Code, Chapter 8, Article 2, Section 8-201, relating to health nuisances as defined. Providing for notice and providing for removal by the City of Marysville and providing for charges, therefore.

**DATE:** 4/12/2023

OWNER AND/OR TENANT: Makun Properties, LLC

LOCATION OF INSPECTION: 605 N. 15th St.

**PHOTO(S) & INSTRUCTIONS TO ABATE:** Please note the pictures I have taken, these areas are in violation of city code, please clean up these areas at your earliest convenience which is the limbs and brush and miscellaneous items. We greatly appreciate your cooperation and prompt action to this situation and helping keep Marysville clean.

Inspection of your property within the city limits of Marysville, Kansas reveals that there is a health nuisance on your property that is in violation of City Code, Chapter 8, Article 2, Section 8-201.

The above-referenced property is in violation of the Marysville Code of Ordinances because of the following conditions:

8-201. NUISANCES UNLAWFUL; DEFINED. It shall be unlawful for any person to maintain or permit any nuisance within the city as defined, without limitation, as follows:

- (a) Filth, excrement, lumber, rocks, dirt, cans, paper, trash, metal or any other offensive or disagreeable thing or substance thrown or left or deposited upon any street, avenue, alley, sidewalk, park, public or private enclosure or lot whether vacant or occupied.
- (b) All dead animals not removed within 24 hours after death.
- (c) Any place or structure or substance which emits or causes any offensive, disagreeable or nauseous odors.
- (d) All stagnant ponds or pools of water.
- (e) All grass or weeds or other unsightly vegetation not usually cultivated or grown for domestic use or to be marketed or for ornamental purposes.
- (f) Abandoned iceboxes or refrigerators kept on the premises under the control of any person or deposited on the sanitary landfill.
- (g) All articles or things whatsoever caused, kept maintained or permitted by any person to the injury, annoyance, or inconvenience of the public or of any neighborhood.
- (h) Any fence, structure, thing, or substance placed upon or being upon any street, sidewalk, alley, or public ground to obstruct the same, except as permitted by the laws of the city. (K.S.A. 21-4106:4107; Code 2011)

As the owner or tenant of the property in which the violation is found you have **10 days from the date of this notice** to abate the condition(s) in violation or request a hearing before the governing body of the matter as provided by section 8-206 of the City Code. If you so request, your hearing will be at the next City Council meeting, which is presently scheduled for **5/8/2023** at 7:00 p.m.

A follow-up inspection will be conducted on **4/24/2023** to ensure compliance with this request. Your prompt attention to this matter will be appreciated.

Should the person, corporation, partnership, or association listed on this notice fail to properly abate the nuisance or request a hearing, the matter may be referred to the prosecutor to be filed in the municipal court against such person, corporation, partnership or association and upon conviction of any violation of provisions of section 8-201, may be fined in an amount not to exceed \$250 plus court costs.

In addition to, or as an alternative to prosecution, the public officer may seek to remedy violations of this section in the following manner. If a person to whom a notice has been sent has neither alleviated the conditions causing the alleged violation nor requested a hearing before the governing body within the time periods specified, the public officer may present a resolution to the governing body for adoption authorizing the public officer or other agents of the city to abate the conditions causing the violation at the end of 10 days after passage of the resolution. The resolution shall further provide that the costs incurred by the city shall be charged against the lot or parcel of ground on which the nuisance was located. A copy of the resolution shall be served upon the person in violation.

If you have any question regarding the enforcement of this order, contact the Building Inspector at 785-562-5331.

Thank you for your cooperation in this matter.

Hobert a Stack

**Code Enforcement Officer** 



# 5/3/2023

# Follow up pictures





# **RESOLUTION NO. 2023-04**

# RESOLUTION FOLLOWING HEARING ON NUISANCE VIOLATION BEFORE THE GOVERNING BODY ON MAY 8, 2023

WHEREAS, pursuant to Chapter 8, Article 2 of the Code of the City of Marysville, Kansas, notice was given to REX EUGENE & JACI J ESTES with regard to 700 Calhoun Street, Marysville, Marshall County, Kansas, on April 13, 2023, regarding violations of Chapter **8-201** of said Code (commonly referred to as the Health and Welfare Code); and

WHEREAS Rex & Jaci Estes did not request a hearing, nor did they appear on May 8, 2023, as pursuant to the Code of the City of Marysville; however, the Governing Body did discuss the alleged violations as aforementioned on May 8, 2023, and

WHEREAS the Governing Body indicated the following deadline would apply for compliance in the area of concern: The area of 700 Calhoun Street, Marysville, Marshall County, Kansas, shall be in compliance prior to April 24, 2023.

NOW, THEREFORE, IT IS RESOLVED by the Governing Body of the City of Marysville, Kansas, that the above aforementioned deadline as applicable to the respective area shall apply and be deemed final; and


IT IS FURTHER RESOLVED that if compliance is not met in this area by May 18, 2023, the City Inspector shall abate the violation with the costs assessed against the lot or parcel of ground as provided by Chapters 8-208 and 8-210 of the Marysville Code of Ordinances.

IT IS SO RESOLVED.

PASSED AND APPROVED this 8th day of May 2023, by the Governing Body of the City of Marysville, Kansas.

FORMALIZED IN WRITING ON THIS 8<sup>TH</sup> DAY OF MAY 2023.

(Seal)	
	JASON BARNES Mayor
ATTEST:	
LUCINDA HOLLE City Clerk	



209 NORTH 8<sup>TH</sup> ST., MARYSVILLE, KS 66508 ◆ PH: (785) 562-5331 FAX: (785) 562-2449

# **NOTICE OF VIOLATION**

of City Code, Chapter 8, Article 2, Section 8-201, relating to health nuisances as defined. Providing for notice and providing for removal by the City of Marysville and providing for charges, therefore.

**DATE:** 4/13/2023

OWNER AND/OR TENANT: Rex Eugene & Jaci J. Estes

LOCATION OF INSPECTION: 700 Calhoun St.

**PHOTO(S) & INSTRUCTIONS TO ABATE:** Please note the pictures I have taken, these areas are in violation of city code, please clean up these areas at your earliest convenience which is the tires, trash, and old furniture and miscellaneous items. We greatly appreciate your cooperation and prompt action to this situation and helping keep Marysville clean.

Inspection of your property within the city limits of Marysville, Kansas reveals that there is a health nuisance on your property that is in violation of City Code, Chapter 8, Article 2, Section 8-201.

The above-referenced property is in violation of the Marysville Code of Ordinances because of the following conditions:

8-201. NUISANCES UNLAWFUL; DEFINED. It shall be unlawful for any person to maintain or permit any nuisance within the city as defined, without limitation, as follows:

- (a) Filth, excrement, lumber, rocks, dirt, cans, paper, trash, metal or any other offensive or disagreeable thing or substance thrown or left or deposited upon any street, avenue, alley, sidewalk, park, public or private enclosure or lot whether vacant or occupied.
- (b) All dead animals not removed within 24 hours after death.
- (c) Any place or structure or substance which emits or causes any offensive, disagreeable or nauseous odors.
- (d) All stagnant ponds or pools of water.
- (e) All grass or weeds or other unsightly vegetation not usually cultivated or grown for domestic use or to be marketed or for ornamental purposes.
- (f) Abandoned iceboxes or refrigerators kept on the premises under the control of any person or deposited on the sanitary landfill.
- (g) All articles or things whatsoever caused, kept maintained or permitted by any person to the injury, annoyance, or inconvenience of the public or of any neighborhood.
- (h) Any fence, structure, thing, or substance placed upon or being upon any street, sidewalk, alley, or public ground to obstruct the same, except as permitted by the laws of the city. (K.S.A. 21-4106:4107; Code 2011)

As the owner or tenant of the property in which the violation is found you have **10 days from the date of this notice** to abate the condition(s) in violation or request a hearing before the governing body of the matter as provided by section 8-206 of the City Code. If you so request, your hearing will be at the next City Council meeting, which is presently scheduled for **5/8/2023** at 7:00 p.m.

A follow-up inspection will be conducted on **4/24/2023** to ensure compliance with this request. Your prompt attention to this matter will be appreciated.

Should the person, corporation, partnership, or association listed on this notice fail to properly abate the nuisance or request a hearing, the matter may be referred to the prosecutor to be filed in the municipal court against such person, corporation, partnership or association and upon conviction of any violation of provisions of section 8-201, may be fined in an amount not to exceed \$250 plus court costs.

In addition to, or as an alternative to prosecution, the public officer may seek to remedy violations of this section in the following manner. If a person to whom a notice has been sent has neither alleviated the conditions causing the alleged violation nor requested a hearing before the governing body within the time periods specified, the public officer may present a resolution to the governing body for adoption authorizing the public officer or other agents of the city to abate the conditions causing the violation at the end of 10 days after passage of the resolution. The resolution shall further provide that the costs incurred by the city shall be charged against the lot or parcel of ground on which the nuisance was located. A copy of the resolution shall be served upon the person in violation.

If you have any question regarding the enforcement of this order, contact the Building Inspector at 785-562-5331.

Thank you for your cooperation in this matter.

Hobert a Stock

**Code Enforcement Officer** 





# 5/3/2023

# Follow up pictures





# RESOLUTION NO. 2023-05

# RESOLUTION FOLLOWING HEARING ON NUISANCE VIOLATION BEFORE THE GOVERNING BODY ON MAY 8, 2023

WHEREAS, pursuant to Chapter 8, Article 2 of the Code of the City of Marysville, Kansas, notice was given to KIM & GEORGIA BOSTON/MIKE PEARCE with regard to 509 Carolina Street, Marysville, Marshall County, Kansas, on April 19, 2023, regarding violations of Chapter 8-201 of said Code (commonly referred to as the Health and Welfare Code); and

WHEREAS Kim & Georgia Boston or Mike Pearce did not request a hearing, nor did they appear on May 8, 2023, as pursuant to the Code of the City of Marysville; however, the Governing Body did discuss the alleged violations as aforementioned on May 8, 2023, and

WHEREAS the Governing Body indicated the following deadline would apply for compliance in the area of concern: The area of 509 Carolina Street, Marysville, Marshall County, Kansas, shall be in compliance prior to May 1, 2023.

NOW, THEREFORE, IT IS RESOLVED by the Governing Body of the City of Marysville, Kansas, that the above aforementioned deadline as applicable to the respective area shall apply and be deemed final; and

IT IS FURTHER RESOLVED that if compliance is not met in this area by May 18, 2023, the City Inspector shall abate the violation with the costs assessed against the lot or parcel of ground as provided by Chapters 8-208 and 8-210 of the Marysville Code of Ordinances.

IT IS SO RESOLVED.

PASSED AND APPROVED this 8th day of May 2023, by the Governing Body of the City of Marysville, Kansas.

FORMALIZED IN WRITING ON THIS 8<sup>TH</sup> DAY OF MAY 2023.

(Seal)	
	JASON BARNES Mayor
ATTEST:	
LUCINDA HOLLE City Clerk	



209 NORTH 8<sup>TH</sup> ST., MARYSVILLE, KS 66508 ◆ PH: (785) 562-5331 FAX: (785) 562-2449

# **NOTICE OF VIOLATION**

of City Code, Chapter 8, Article 2, Section 8-201, relating to health nuisances as defined. Providing for notice and providing for removal by the City of Marysville and providing for charges, therefore.

DATE: 4/19/2023

OWNER AND/OR TENANT: Kim & Georgia Kay Boston / Mike Pearce

**LOCATION OF INSPECTION:** 509 Carolina St.

**PHOTO(S) & INSTRUCTIONS TO ABATE:** Please note the pictures I have taken, these areas are in violation of city code, please clean up these areas at your earliest convenience which is the limbs and sofas, and miscellaneoius items. We greatly appreciate your cooperation and prompt action to this situation and helping keep Marysville clean.

Inspection of your property within the city limits of Marysville, Kansas reveals that there is a health nuisance on your property that is in violation of City Code, Chapter 8, Article 2, Section 8-201.

The above-referenced property is in violation of the Marysville Code of Ordinances because of the following conditions:

8-201. NUISANCES UNLAWFUL; DEFINED. It shall be unlawful for any person to maintain or permit any nuisance within the city as defined, without limitation, as follows:

- (a) Filth, excrement, lumber, rocks, dirt, cans, paper, trash, metal or any other offensive or disagreeable thing or substance thrown or left or deposited upon any street, avenue, alley, sidewalk, park, public or private enclosure or lot whether vacant or occupied.
- (b) All dead animals not removed within 24 hours after death.
- (c) Any place or structure or substance which emits or causes any offensive, disagreeable or nauseous odors.
- (d) All stagnant ponds or pools of water.
- (e) All grass or weeds or other unsightly vegetation not usually cultivated or grown for domestic use or to be marketed or for ornamental purposes.
- (f) Abandoned iceboxes or refrigerators kept on the premises under the control of any person or deposited on the sanitary landfill.
- (g) All articles or things whatsoever caused, kept maintained or permitted by any person to the injury, annoyance, or inconvenience of the public or of any neighborhood.
- (h) Any fence, structure, thing, or substance placed upon or being upon any street, sidewalk, alley, or public ground to obstruct the same, except as permitted by the laws of the city. (K.S.A. 21-4106:4107; Code 2011)

As the owner or tenant of the property in which the violation is found you have **10 days from the date of this notice** to abate the condition(s) in violation or request a hearing before the governing body of the matter as provided by section 8-206 of the City Code. If you so request, your hearing will be at the next City Council meeting, which is presently scheduled for **5/8/2023** at 7:00 p.m.

A follow-up inspection will be conducted on **5/1/2023** to ensure compliance with this request. Your prompt attention to this matter will be appreciated.

Should the person, corporation, partnership, or association listed on this notice fail to properly abate the nuisance or request a hearing, the matter may be referred to the prosecutor to be filed in the municipal court against such person, corporation, partnership or association and upon conviction of any violation of provisions of section 8-201, may be fined in an amount not to exceed \$250 plus court costs.

In addition to, or as an alternative to prosecution, the public officer may seek to remedy violations of this section in the following manner. If a person to whom a notice has been sent has neither alleviated the conditions causing the alleged violation nor requested a hearing before the governing body within the time periods specified, the public officer may present a resolution to the governing body for adoption authorizing the public officer or other agents of the city to abate the conditions causing the violation at the end of 10 days after passage of the resolution. The resolution shall further provide that the costs incurred by the city shall be charged against the lot or parcel of ground on which the nuisance was located. A copy of the resolution shall be served upon the person in violation.

If you have any question regarding the enforcement of this order, contact the Building Inspector at 785-562-5331.

Thank you for your cooperation in this matter.

Told A Stock

**Code Enforcement Officer** 





5/3/2023

# Follow up pictures





# **RESOLUTION NO. 2023-06**

# RESOLUTION FOLLOWING HEARING ON NUISANCE VIOLATION BEFORE THE GOVERNING BODY ON MAY 8, 2023

WHEREAS, pursuant to Chapter 8, Article 2 of the Code of the City of Marysville, Kansas, notice was given to MICHAEL T & CARMEN LEE with regard to 906 Calhoun Street, Marysville, Marshall County, Kansas, on April 12, 2023, regarding violations of Chapter **8-201** of said Code (commonly referred to as the Health and Welfare Code); and

WHEREAS Michael & Carmen Lee did not request a hearing, nor did they appear on May 8, 2023, as pursuant to the Code of the City of Marysville; however, the Governing Body did discuss the alleged violations as aforementioned on May 8, 2023, and

WHEREAS the Governing Body indicated the following deadline would apply for compliance in the area of concern: The area of 906 Calhoun Street, Marysville, Marshall County, Kansas, shall be in compliance prior to April 24, 2023.

NOW, THEREFORE, IT IS RESOLVED by the Governing Body of the City of Marysville, Kansas, that the above aforementioned deadline as applicable to the respective area shall apply and be deemed final; and

IT IS FURTHER RESOLVED that if compliance is not met in this area by May 18, 2023, the City Inspector shall abate the violation with the costs assessed against the lot or parcel of ground as provided by Chapters 8-208 and 8-210 of the Marysville Code of Ordinances.

IT IS SO RESOLVED.

PASSED AND APPROVED this 8th day of May 2023, by the Governing Body of the City of Marysville, Kansas.

FORMALIZED IN WRITING ON THIS 8<sup>TH</sup> DAY OF MAY 2023.

(Seal)	
	JASON BARNES Mayor
ATTEST:	
LUCINDA HOLLE City Clerk	



209 NORTH 8<sup>TH</sup> ST., MARYSVILLE, KS 66508 ◆ PH: (785) 562-5331 FAX: (785) 562-2449

# **NOTICE OF VIOLATION**

of City Code, Chapter 8, Article 2, Section 8-201, relating to health nuisances as defined. Providing for notice and providing for removal by the City of Marysville and providing for charges, therefore.

**DATE:** 4/12/2023

OWNER AND/OR TENANT: Michael T. & Carmen R. Lee

LOCATION OF INSPECTION: 906 Calhoun St.

**PHOTO(S) & INSTRUCTIONS TO ABATE:** Please note the pictures I have taken, these areas are in violation of city code, please clean up these areas at your earliest convenience which is the limbs, brush, and miscellaneous items. We greatly appreciate your cooperation and prompt action to this situation and helping keep Marysville clean.

Inspection of your property within the city limits of Marysville, Kansas reveals that there is a health nuisance on your property that is in violation of City Code, Chapter 8, Article 2, Section 8-201.

The above-referenced property is in violation of the Marysville Code of Ordinances because of the following conditions:

8-201. NUISANCES UNLAWFUL; DEFINED. It shall be unlawful for any person to maintain or permit any nuisance within the city as defined, without limitation, as follows:

- (a) Filth, excrement, lumber, rocks, dirt, cans, paper, trash, metal or any other offensive or disagreeable thing or substance thrown or left or deposited upon any street, avenue, alley, sidewalk, park, public or private enclosure or lot whether vacant or occupied.
- (b) All dead animals not removed within 24 hours after death.
- (c) Any place or structure or substance which emits or causes any offensive, disagreeable or nauseous odors.
- (d) All stagnant ponds or pools of water.
- (e) All grass or weeds or other unsightly vegetation not usually cultivated or grown for domestic use or to be marketed or for ornamental purposes.
- (f) Abandoned iceboxes or refrigerators kept on the premises under the control of any person or deposited on the sanitary landfill.
- (g) All articles or things whatsoever caused, kept maintained or permitted by any person to the injury, annoyance, or inconvenience of the public or of any neighborhood.
- (h) Any fence, structure, thing, or substance placed upon or being upon any street, sidewalk, alley, or public ground to obstruct the same, except as permitted by the laws of the city. (K.S.A. 21-4106:4107; Code 2011)

As the owner or tenant of the property in which the violation is found you have **10 days from the date of this notice** to abate the condition(s) in violation or request a hearing before the governing body of the matter as provided by section 8-206 of the City Code. If you so request, your hearing will be at the next City Council meeting, which is presently scheduled for **5/8/2023** at 7:00 p.m.

A follow-up inspection will be conducted on **4/24/2023** to ensure compliance with this request. Your prompt attention to this matter will be appreciated.

Should the person, corporation, partnership, or association listed on this notice fail to properly abate the nuisance or request a hearing, the matter may be referred to the prosecutor to be filed in the municipal court against such person, corporation, partnership or association and upon conviction of any violation of provisions of section 8-201, may be fined in an amount not to exceed \$250 plus court costs.


In addition to, or as an alternative to prosecution, the public officer may seek to remedy violations of this section in the following manner. If a person to whom a notice has been sent has neither alleviated the conditions causing the alleged violation nor requested a hearing before the governing body within the time periods specified, the public officer may present a resolution to the governing body for adoption authorizing the public officer or other agents of the city to abate the conditions causing the violation at the end of 10 days after passage of the resolution. The resolution shall further provide that the costs incurred by the city shall be charged against the lot or parcel of ground on which the nuisance was located. A copy of the resolution shall be served upon the person in violation.

If you have any question regarding the enforcement of this order, contact the Building Inspector at 785-562-5331.

Thank you for your cooperation in this matter.

**Code Enforcement Officer** 

Dobat Cha



5/3/2023

# Follow up pictures





# CITY OF MARYSVILLE <u>APPLICATION FOR CONSUMPTION OF ALCOHOL BEVERAGES</u> PERSONAL INQUIRY WAIVER CONSENT TO RELEASE RECORDS

Full Name (Responsible Party)	175h	14.6
Last Firs	t	Middle
Address:		
Home Phone #:	Work/cell/Phone #:	
Event Sponsor (i.e., Main Street, Bank, Etc.):	3	
DATE OF EVENT:  June 3, 2023	LOCATION:	MICHAL
Reason for Event (i.e., Chamber Mixer, Art Show	w, Open House, Etc.)	
all records concerning myself to any duly authorecords are public, private, or confidential nature complete disclosure of the records of educational including background reports, efficient ratings, or records and recollections of attorneys, or of other any case, either criminal or civil in which I presel understand that any information obtained by developed directly or indirectly, in whole or in print determining my suitability of this application person(s) who may furnish such information continformation; and I do hereby release said person of furnishing such information.  A photocopy of this release will be valid as an or contain an original writing of my signature.  Signature of Responsible Party	rized agent of the City of Me. The intent of this authorize institutions, employment, a complaints, or grievances filter council whether represent tently have, or had an interest a personal history backgrowart, upon this released author by the City of Marysvil cerning me shall not be held u(s) from all liability which	zation is to give my full and and pre-employment records ed by or against me and the ing me or another person in t.  Sound investigation which is orization will be considered alle. I also certify that any diaccountable for giving this may be incurred as a result
APPROVED BY COUNCIL THIS	DAY OF	, 20

NOTE: FORMS MAY BE REJECTED IF NOT FILLED OUT COMPLETELY!!

Please Attach a Copy of a Valid Driver's License or Identification Card

## BALANCE IN FUNDS AS OF APR 2023

General	\$1,026,101.77	Cemetery Endowment	\$ 37,481.62
Water Revenue	\$ 396,767.43	Library Revolving	\$ 35,421.40
Sewage Revenue	\$ 468,391.21	Library	\$ -
Street & Highway	\$ 156,367.46	Library Employee Benefit	\$ -
Airport Revolving	\$ 49,068.51	Swimming Pool Sales Tax	\$ 856,381.94
Sewer Replacement	\$ 946,895.97	Special Law Enforcement	\$ 6,224.19
Bond & Interest	\$ -	Special Parks & Recreation	\$ 43,810.20
Bond & Interest #1	\$ 165,132.12	Koester Block Maintenance	\$ 14,339.05
Bond & Interest #1A	\$ 41,549.28	Employee Benefit	\$ 273,662.98
Special Improvements	\$ 23,114.00	Transient Guest Tax	\$ 177,296.28
Industrial	\$ 195,907.43	Mun. Equip Reserve	\$ 482,879.29
Economic Development	\$ 43,078.89	Capital Improvements	\$ 83,503.66
Fire Equipment Reserve	\$ 295,692.54	Sales Tax Improvements Fund	\$1,090,828.12
Fire Insurance Proceeds	\$ -	Water Utility Reserve	\$ 486,999.42
			\$ 7,396,894.76

Bonds of City Outstanding	\$ 970,000.00
Revolving Loans	\$ 382,285.02
Water Collection - April	\$ 58,691.25
Sewage Collection - April	\$ 61,430.54
Investment of Idle Funds	\$ 3,293,481.00
Lease Purchase - Vac Truck	\$ 324,472.69
Lease Purchase - Fire Station / Lights	\$ 562,707.65

Outstanding		Collections		
Collections:	State Set Off	Bureau(CBK)	Outstandings	Total
Water/Sewer	\$ 52,461.43	\$ 6,244.97	\$ 6,317.38	\$ 65,023.78
Municipal Court	\$ 5,392.05	\$ 25,832.25	\$ 39,750.65	\$ 70,974.95 10 Yr Tota

Respectively Submitted,

CINDY HOLLE City Clerk

## CITY CLERK'S FINANCIAL REPORT FOR APR 2023 RECEIPTS:

APR

S:				
3	ROBERT FOX	BLDG PERMIT - 609 N 6TH	\$	25.00
3	B LANI CHEATHAM	WATER CONN FEE 1/2 - 1203 OTOF	Š	50.00
3	B.JMI	BULK WATER INV 4583	Š	21.00
2	DAVID BLACKETER	2023 CAT TAG - 22	Š	10.00
_	TOYANN BUCKLAND	WATER CONN FEE - 906 N 13TH	Š	100.00
_	SOUTH HILL POTTERY	APR RENT - 915 BROADWAY	Š.	200.00
_	MIKE SEEMATTER	BLDG PERMIT - 1100 MAY	Ψ̈́	135.00
-	KINSI EY MORTHARY	M REVNOI DS - INV 4582	Ϋ́	475.00
è	S AM LEG POST 163 SMNR	LIOUOR LICENSE - 5303 (4-15-23 THRU 4-14-25)	Ψ Ž	200.00
-	COLE EBEDBICKSON	WATER CONNIEFE - 1214 8TH RD	ψ	100.00
	DER MOORE	2023 DOG TAG - 175	ψ	15.00
10	A CUIT ABOVE	ADR RENT - 000 RROADWAY	ψ	325.00
10	MARSHALL CTV	DONATION - NATIONAL NIGHT OUT	ψ	2,500.00
11	IONII SDELI MEIED	2022 DOC TAC 170 170	ψ	25.00
11	DIANA HADIC	O CEMETEDY CDACES & LIDNI DI IDIAI	Φ	550.00
11		DIDINI ODDED 2 LING	Φ	300.00
11	DENING & WALLE	ADD DENT ON DECADMAN	Φ	645.00
12	DADE DONATIONS	DADE DONATIONS	Φ	13.00
12		DI DO DEDMIT 2474 045 N 40TH	Φ	25.00
12	CONVICTOR OF A TIMA DICET LLC	2022 CMD LICENSE #5204	φ	25.00 75.00
10	DIVNY SIMEAT MARKET LLC	DI DO DEDMIT #0475 4004 IENIZINO	ψ Φ	75.00
10	D LYNN KUNNEDAUW	MATER CONNECT 4500 FLM	Φ	36.00
14	MAIN DICH	ADDIL DENT. 042 DDCADWAY	ф	100.00
17	MAIN DISH	CACE #2000 CD 000427 DAMIEN MICHAEL WILLIAM	ф	200.00
17	NEMALIA MADOLIALI	MADOLLEDANOLUCE FEE	Ф	55.00
17	NEMAHA MARSHALL	MARCH FRANCHISE FEE	ф	157.13
17	EXEL LIGHTING	SIGN PERMIT #333	Ď,	57.00
17	KERI DECKER	2023 DOG TAGS - 183, 184, 185	Ď,	45.00
17	MICHAEL MCMANUS	2023 UTV TAG - 18	<b>\$</b>	100.00
18	3 IJ FROM ASPLEN	BULK WATER	<b>5</b>	4.00
18	S PARK DONATIONS	PARK DONATIONS	Þ	31.00
18	3 SOUTHWESTERN BELL	MARCH FRANCHISE FEE	\$	282.00
18	S LAUREN TERRY	WATER CONN FEE - 501 N 11TH	<b>\$</b>	100.00
19	DEE ARMSTRONG	URN BURIAL - LARRY	<b>\$</b>	150.00
19	APPLE ONE MEDIA	SIGN PERMIT - 334	\$	208.00
21	KS GAS SERVICE	MARCH FRANCHISE FEE	\$	18,837.54
25	LEGACY BUILDINGS LLC	2023 CONTRACTORS LICENSE #5306	\$	75.00
25	ROLAND DILLEY	2023 AIRPORT HANGAR RENTAL	\$	310.00
25	TRISTAN GRIFFIN	WATER CONN FEE - 805 ALSTON	\$	100.00
26	6 MARSHALL CTY ABSTRACT	WATER PIT @ 1609 LARAME	\$	543.00
26	MARY ANN KABRIEL	2023 DOG TAG - 186	\$	10.00
27	LVERGY	MARCH FRANCHISE FEE	\$	26,881.13
27	' H & R BLOCK	MAY RENT - 907 BROADWAY	\$	400.00
27	' MEGAN ESSLINGER	2023 DOG TAG - 187, 188	\$	30.00
28	B MAIN DISH	APRL LATE FEE & MAY RENT - 913 BROADWAY	\$	210.00
		BLDG PERMIT - 609 N 6TH WATER CONN FEE 1/2 - 1203 OTOE BULK WATER INV 4583 2023 CAT TAG - 22 WATER CONN FEE - 906 N 13TH APR RENT - 915 BROADWAY BLDG PERMIT - 1100 MAY M REYNOLDS - INV 4582 LIQUOR LICENSE - 5303 (4-15-23 THRU 4-14-25) WATER CONN FEE - 1214 8TH RD 2023 DOG TAG - 175 APR RENT - 909 BROADWAY DONATION - NATIONAL NIGHT OUT 2023 DOG TAG - 178, 179 8 CEMETERY SPACES & URN BURIAL BURIAL ORDER 2 UNS APR RENT - 901 BROADWAY PARK DONATIONS BLDG PERMIT 2174 - 915 N 10TH 2023 CMB LICENSE #5304 BLDG PERMIT #2175, 1601 JENKINS WATER CONN FEE - 1506 ELM APRIL RENT - 913 BROADWAY CASE #2020-CR-000137 DAMIEN MICHAEL WILLIAI MARCH FRANCHISE FEE SIGN PERMIT #333 2023 DOG TAGS - 183, 184, 185 2023 UTV TAG - 18 BULK WATER PARK DONATIONS MARCH FRANCHISE FEE WATER CONN FEE - 501 N 11TH URN BURIAL - LARRY SIGN PERMIT - 334 MARCH FRANCHISE FEE 2023 CONTRACTORS LICENSE #5306 2023 AIRPORT HANGAR RENTAL WATER CONN FEE - 805 ALSTON WATER PIT @ 1609 LARAME 2023 DOG TAG - 186 MARCH FRANCHISE FEE MAY RENT - 907 BROADWAY 2023 DOG TAG - 187, 188 APRL LATE FEE & MAY RENT - 913 BROADWAY	•	

\$ 54,710.80

# DEPOSITED IN CITIZENS STATE BANK FOR ACCOUNT OF CITY TREASURER

General Fund	\$ 51,568.80
Water Revenue Fund	\$ 1,118.00
Koester Block Maintenance Fund	\$ 1,980.00
Airport Revolving	\$ -
Special Improvements	\$ -
Special Law	\$ -
Transient Guest Tax	\$ -
Sewer Rev	\$ -
Special Parks	\$ 44.00
	\$ 54,710.80

# UNADJUSTED STATEMENT OF REVENUES AND BUDGET APPROPRIATIONS AS OF APRIL 30, 2023

			BUDGET	PERCENT
FUND	BUDGETED	REC'D TO DATE	BALANCE	RECEIVED
GENERAL:				
TAX DISTRIBUTIONS	1,737,024	1,037,031	(699,993)	60%
ASSESSMENTS (weed/st)	2,500	233	(2,267)	9%
INTEREST	2,200	3,126	926	142%
FRANCHISE FEES	443,000	207,087	(235,913)	47%
LICENSES	12,050	3,175	(8,875)	26%
PERMITS	10,395	7,911	(2,484)	76%
GRANTS	5,000	103,218	98,218	2064%
HIGHWAY MAINTENANCE	12,000	3,536	(8,464)	29%
RURAL FIRES	45,000	28,576	(16,424)	64%
BURIAL ORDERS	10,000	3,875	(6,125)	39%
CEMETERY DEEDS	1,000	750	(250)	75%
MUNICIPAL COURT	35,000	14,835	(20,165)	42%
IMPOUNDING FEES	1,000	145	(855)	15%
CONTRACT/RENTS	2,500	312	(2,188)	12%
GIFTS-DONATIONS	400	925	525	231%
REIMBURSEMENTS	5,000	151	(4,849)	3%
MISC/TENNIS/OPIOD	25,000	11,285	(13,715)	45%
TRANSFERS	499,000	176,336	(322,664)	35%
TOTAL	2,848,069	1,602,507	(1,245,562)	56%
2022 CASH CARRYOVER	372,777			
WATER REVENUE:				
WATER SALES	840,000	233,363	(606,637)	28%
INSTALL CHARGES/RECONNEC	33,500	9,089	(24,411)	27%
PENALTIES	6,800	2,684	(4,116)	39%
SALES TAX	12,000	4,242	(7,758)	35%
INTEREST	4,000	1,097	(2,903)	27%
MISCELLANEOUS	5,000	63	(4,937)	1%
TOTAL	901,300	250,539	(650,761)	28%
2022 CASH CARRYOVER	392,849			
TOTE OF OF THE PERSON OF THE P	33 <u>2</u> ,043			
SEWAGE REVENUE:				
SEWAGE CHARGES	753,000	247,201	(505,799)	33%
PERMITS/ASSESSMENTS	2,500	1,440	(1,060)	58%
PENALTIES	9,608	4,026	(5,582)	42%
INTEREST	4,000	1,142	(2,858)	29%
REIMBURSED EXPENSE	100	10	(90)	10%
MISCELLANEOUS	1,000	0	(1,000)	0%
TOTAL	770,208	253,819	(516,389)	33%
0000 04011 045570755	040.000			
2022 CASH CARRYOVER	619,839			

# UNADJUSTED STATEMENT OF EXPENDITURES AND BUDGET APPROPRIATIONS AS OF APRIL 30, 2023

	BUDGET	EXPENDITURES	BUDGET	PERCENT
FUND	APPROPRIATION	TO DATE	BALANCE E	XPENDED
GENERAL:				
ADMINISTRATION	518,360	228,015	290,345	44%
POLICE	771,172	226,118	545,054	29%
MUNICIPAL COURT	77,800	19,465	58,335	25%
FIRE	152,526	38,422	114,104	25%
STREET	627,378	171,365	456,013	27%
PARKS	240,398	70,333	170,065	29%
RECREATION	109,710	44,219	65,491	40%
CEMETERY	223,151	61,101	162,050	27%
TRAFFIC CONTROL	46,000	11,206	34,794	24%
HEALTH & SAFETY	181,900	65,611	116,289	36%
STREET LIGHTING	80,800	23,360	57,440	29%
FORESTRY	2,150	0	2,150	0%
AIRPORT	19,900	7,667	12,233	39%
TRANSFERS	75,000	38,336	36,664	51%
ART CENTER/MAIN STREET	17,200	86	17,114	1%
GRANTS-JAG/RVCRI	8,500	109,176	(100,676)	1284%
TORT LIABILITY	68,000	15,922	52,078	23%
NOXIOUS WEED	900	0	900	0%
TOTAL	3,220,845	1,130,402	2,037,465	35%
WATER REVENUE:				
PRODUCTION	203,675	39,692	163,983	19%
T & D	682,499	104,435	578,064	15%
COMMERCIAL & GENERAL	120,975	42,355	78,620	35%
NON-OP. EXPENSE+TORT	26,000	6,439	19,561	25%
TRANSFER TO B&I #1	159,000	53,000	106,000	33%
TRANSFER TO W. UTIL. RES	60,000	20,000	40,000	33%
TRANSFER TO GENERAL	42,000	14,000	28,000	33%
TOTAL	1,294,149	279,920	1,014,229	22%
SEWAGE REVENUE:				
<b>COMMERCIAL &amp; GENERAL</b>	69,547	29,446	40,101	42%
COLLECTIONS	633,555	134,891	498,664	21%
PROCESSING	540,566	26,380	514,186	5%
TRANSFER TO SEW REPL.	50,000	16,680	33,320	33%
TRANSFER TO B&I #1 A	49,379	16,460	32,919	33%
TRANSFER TO GENERAL	42,000	14,000	28,000	33%
NON-OP TORT	5,000	0	0	0%
NON-OP GEN/ADMIN	0	0	0	0%
TOTAL	1,390,047	237,857	1,147,190	17%

# **Receipts Report for the period 04/01/2023 to 04/30/2023**

04/28/2023

Page 1

Date Case # 04/01/2023	Name	NSF	Receipt #	Pay Type	Reference #	Received By	Total Paid
<b>22TR14607</b> Fines	Mares, Fred		<b>5844</b> \$85.00	Credit Card	74768700	Ruth	\$85.00
2 22700			,	Totals for	04/01/2023:	\$85.00	
04/03/2023					. ,	·	
22TR13305	King, James O	П	5847	Cash		Ruth	\$100.00
Restitution			\$100.00				•
21TR13794	Shepardson, Karl	- 🗆	5845	Cash		Ruth	\$35.00
Fines			\$35.00				20.10
22CR14610	Smith, Steven B		5846	Cash		Ruth	\$160.00
Fines			\$160.00			400 7 00	
04/04/2023				Totals for	04/03/2023:	\$295.00	
21CR13932	Cook, Michael A		5848	Cash		Ruth	\$20.00
Fines			\$20.00				
21TR14043	Russell, Tara L		5849	Cash		Ruth	\$60.00
Fines			\$60.00				
04/05/2023				Totals for	04/04/2023:	\$80.00	
22CR14505	Odonnell,		5851	Credit Card	74841476	Ruth	\$65.00
	Jessica D		450.00	v-1 *		615 0	^
Municipal C		. —	\$50.00	Fines		\$15.0	
20CR13380 Defense Att	Smith, Jessica I	ا ر	<b>5850</b> \$85.00	Credit Card	74841476	Ruth	\$85.00
berense Acc	orney rees		Q03.00	Totals for	04/05/2023:	\$150.00	
04/06/2023					,,	,	
21CR13290	Ackerman*, Shyra		5852	Cash		Ruth	\$30.00
210113290	L	· Ш		Casii		144 011	430.00
Fines			\$30.00				
				Totals for	04/06/2023:	\$30.00	
04/18/2023							
23CR13311	Stelk, Summer J		5853	Cash		Ruth	\$50.00
Fines			\$50.00		04/10/0000	ģE0.00	
				Totals for	04/18/2023:	\$50.00	
04/19/2023							<b>A</b> 1 1 00
22CR13950	Clark *, Joshura T	a 📙	5856	Cash		Ruth	\$44.00
Restitution			\$44.00				4100 00
22TR13305 Restitution	King, James O	Ш	<b>5855</b> \$100.00	Cash		Ruth	\$100.00
23CR14703	Vass, John T	П	5854	Check	6030	Ruth	\$80.00
JBEF	vass, comi i	L	\$1.00	LETC	0030	\$22.5	
Municipal C	ourt Fees		\$56.50				
				Totals for	04/19/2023:	\$224.00	
04/20/2023							
21TR14016	Hillman, Daniel K		5857	Cash		Ruth	\$15.00
LETC			\$15.00	-78-53-78-74-74-7-7-7-7-7-7-7-7-7-7-7-7-7-7-7-	anno , la Valoria		-
22CR14313	Lindstrom, Josiah B		5858	Bond Applied	Bond ID = 835	Ruth	\$250.00
JBEF			\$1.00	LETC		\$22.5	
Municipal C		ļ,,,,j	\$76.50	Fines		\$150.0	<del>, , ,</del>
22CR14313	Lindstrom, Josiah B	L	5859	Bond Applied	Bond ID = 838	Ruth	\$200.00
Fines			\$100.00		tution.	\$100.0	0
				Totals for	04/20/2023:	\$465.00	37

# Receipts Report for the period 04/01/2023 to 04/30/2023

04/28/2023

Page 2

Date Case # 04/21/2023	Name	NSF Receipt	Pay Type	Reference #	Received By	Total Paid
21CR13872	Meyer, Caleb C	5860	Cash		Ruth	\$225.00
Fines		\$125.00		Defense Attorney Fees	\$100.0	0
			Totals :	for 04/21/2023:	\$225.00	
04/25/2023						
23TR3102	Bergeson, Benjamin	5861	Other	city hall	Ruth	\$277.00
JBEF		\$1.00	I	ETC	\$22.5	0
Municipal	Court Fees	\$76.50	F	fines	\$177.0	0
			Totals	for 04/25/2023:	\$277.00	
04/26/2023						
21TR14007	Bierbaum, Rusty S	5862	Cash		Ruth	\$40.00
Fines		\$40.00				
			Totals	for 04/26/2023:	\$40.00	
04/27/2023						
21CR13443	Kieffer, Brant	J 🔲 5863	Credit Card	75140686	Ruth	\$50.00
Fines		\$50.00				
			Totals	for 04/27/2023:	\$50.00	

Grand Totals by Fee:		Grand Totals by	Payment Type:	Grand Total:	\$1,971.00
JBEF	\$3.00	Bond Applied	\$450.00		
LETC	\$82.50	Cash	\$879.00		
Municipal Court Fees	\$259.50	Check	\$80.00		
Fines	\$1,097.00	Credit Card	\$285.00	NSF Adjustment:	\$0.00
ADSAP	\$0.00	Other	\$277.00		
Restitution	\$344.00				
DUI Diversion	\$0.00				
Traffic Diversion	\$0.00				
Bond	\$0.00				
Defense Attorney Fees	\$185.00				
Returned Check Charge	\$0.00				
In State Reinstatement	\$0.00				
Expungement Fee	\$0.00				
KBI Fee	\$0.00				
Community Service	\$0.00				
Warrant Fee	\$0.00				
UA Fee	\$0.00				
UA Lab Fee	\$0.00				
Insufficient Funds	\$0.00				
Criminal Diversion	\$0.00				
JBS Fee	\$0.00				
30 Day Letter Fee	\$0.00				
Community Corrections	\$0.00				
Seatbelt Safety Fund	\$0.00				
Collections	\$0.00				
NJ Sal Adj	\$0.00				38
Ks-Setoff	\$0.00				
•					

# REPORT AND PAYMENT OF MUNICIPAL COURT REVENUE

by certify the above to be a uired to be remitted to the 12-4115 and 12-4116, as a 12-4117 as amended by 20 ouse Bill No. 2034, K.S.A te Month of April, 2023	a true, complete, and ac State Treasurer by K.S amended and Kansas S 010 Senate Bill No. 43	ccurate reports. A. 8-2110 a Supreme Courate and 2012 and amendments.	rt and payr as amende irt Order 9 Senate Bill ents theret	l Court of <u>Marysville</u>							
by certify the above to be a uired to be remitted to the 12-4115 and 12-4116, as a 12-4117 as amended by 20 ouse Bill No. 2034, K.S.A te Month of April, 2023	a true, complete, and ac State Treasurer by K.S amended and Kansas S 010 Senate Bill No. 43 2016 Supp 74-7336 a	ccurate reports. A. 8-2110 a Supreme Could and 2012 and amendments.	rt and payr as amende art Order 9 Senate Bill ents theret Municipa	nent of municipal court revenue d by 2011 Senate Bill 97; 12- 1 SC 1 and 1992 House Bill No. l No. 60, Sec. 1; 2013 Sen Sub. o.							
by certify the above to be a uired to be remitted to the 12-4115 and 12-4116, as a 12-4117 as amended by 20 ouse Bill No. 2034, K.S.A	a true, complete, and ac State Treasurer by K.S amended and Kansas S 010 Senate Bill No. 43	270, 50 ccurate repor S.A. 8-2110 a Supreme Cou 44 and 2012 s	rt and payr as amende irt Order 9 Senate Bill ents theret	nent of municipal court revenue d by 2011 Senate Bill 97; 12- 1 SC 1 and 1992 House Bill No. l No. 60, Sec. 1; 2013 Sen Sub. o.							
by certify the above to be a uired to be remitted to the 12-4115 and 12-4116, as a 12-4117 as amended by 20	a true, complete, and ac State Treasurer by K.S amended and Kansas S 010 Senate Bill No. 43	270, 50 ccurate repor S.A. 8-2110 a Supreme Cou 44 and 2012 s	rt and payr as amende ırt Order 9 Senate Bil	nent of municipal court revenue d by 2011 Senate Bill 97; 12- 1 SC 1 and 1992 House Bill No. l No. 60, Sec. 1; 2013 Sen Sub.							
	TOTAL REMITTANO	r F	\$7	0.50							
SEAT BELT SAFETY FUN	ND			.00							
HUMAN TRAFFICKING V (Human Trafficking Fine)	\$0	\$ <u>0.00</u>									
COMMUNITY CORRECTI (DUI Fine)	IONS SUPERVISION F	EE FUND	\$ <u>0</u>	<u>.00</u>							
LAW ENFORCEMENT TR	AINING CENTER FUN	ND	\$ <u>6</u>	7.50							
A AM PARAD CELEBRATION											
	CATION FUND										
			\$ <u>0</u>	00							
	LAW ENFORCEMENT TR	JUDICIAL BRANCH EDUCATION FUND  LAW ENFORCEMENT TRAINING CENTER FUN	JUDICIAL BRANCH EDUCATION FUND  LAW ENFORCEMENT TRAINING CENTER FUND	JUDICIAL BRANCH EDUCATION FUND \$3							

# **JUDGES REPORT**

APRIL REPORT \$ 1971.00

BOND REPORT \$8570.00

RESTITUTION PD - \$ 80.78

TOTAL \$10460.22

CK BOOK TOTAL \$10460.22

TOTAL \$ 00.00

MUNICIPAL COURT JUDGE

Jet Mr Nist

# PAGE 1 OF 5

# MAY 8, 2023 -----ORDINANCE NO. 3797

# TOTAL OF EXPENDITURES IN FUNDS AS FOLLOWS:

FUND		
100	GENERAL	\$ 110,869.10
200	WATER REVENUE	12,798.28
300	SEWAGE REVENUE	9,015.48
405	SEWAGE REPLACEMENT	5,600.00
503	INDUSTRIAL	2,500.00
512	LIBRARY REVOLVING	6,944.10
600	SWIM POOL SALES TAX	6,293.63
707	KOESTER BLOCK MAINTENANCE	1,287.89
711	EMPLOYEE BENEFIT	8,996.05
715	TRANSIENT GUEST TAX	2,724.46
800	SALES TAX IMPROVEMENT	280,043.97
	TOTAL ORDINANCE	\$ 447,072.96

ORD #3797 5/8/23

Date: Time:

05/04/2023 10:22 am

Page: 1

City of Marysville	;
Vendor Name	

Vendor Name	Vendor No.	Invoice Description	Check No.	Check Date	Check Amount
ACME PLUMBING	2268	REPAIR CITY PARK RESTROOM-ADD PRESSURE REDUCER&PRESSURE TANK	0	00/00/0000	1,074.30
				Vendor Total:	1,074.30
B & W ELECTRIC INC	481	GRAVE OPENINGS APRIL B. STANLEY & UNCLAIMED BODY	0	00/00/0000	550.00
				Vendor Total:	550.00
BARDAVON	2669	POET PRE-EMPLOYMENT TESTING ROBERT STOCK	0	00/00/0000	75.00
				Vendor Total:	75.00
3G CONSULTANTS, INC.	0823	ENGINEERING-LAGOONS/WETLANDS CDBG FUNDING	0	00/00/0000	5,600.00
				Vendor Total:	5,600.00
BLUE VALLEY TECHNOLOGIES	1380	PHONE SERVICE/SYSTEM,INTERNET, &SECURITY	50505	05/03/2023	1,266.26
				Vendor Total:	1,266.26
BLUEVILLE NURSERY, INC	971	5 YEW PLANTS, 7 ARBORVITAE BUSHES, & 6 VINCA MINOR PLANTS	0	00/00/0000	787.94
				Vendor Total:	787.94
BOLTON & MC NISH LLC	1688	LEGAL SERVICES-MARCH	0	00/00/0000 Vendor Total:	1,734.50 1,734.50
BUTLER & ASSOCIATES, P.A.	1400	WITHOLDING ORDER 2015CR000038 I	0	00/00/0000 Vendor Total:	270.55 270.55
CARTER WATERS CONST MATERI	0198	8 ADA CORNERS 2X5' BRICK RED CAST PAVERS	0	00/00/0000	2,576.64
		17.14 2.1.0		Vendor Total:	2,576.64
CENTURY BUSINESS SYSTEMS	2009	SAVIN COPIER POLICE DEPARTMENT ADDITIONAL COLOR COPIES-APRIL	0	00/00/0000	43.61
				Vendor Total:	43.61
CITIZENS STATE BANK	0050	EMPLOYEE PAYROLL #673	50501	05/03/2023	52,692.87
				Vendor Total:	52,692.87
CLARK PLUMBING, HEATING, & AIF	2865	PARTS TO PLUMB #6606-TEES, NIPPLES,TAPE,PIPE,CLAMPS,ETC	0	00/00/0000	656.16
				Vendor Total:	656.16
DELTA INDUSTRIAL SERVICE & SU	. 2747	2 SETS BUNKER GEAR-COATS/PANTS ETC & 1 PAIR BOOTS	0	00/00/0000 Vendor Total:	7,544.82
					7,544.82
EFT-FEDERAL TAX,FICA,MEDICAR	2025	FEDERAL TAX, FICA, & MEDICARE	0	00/00/0000 Vendor Total:	16,074.12 16,074.12
EVERGY	1401	ELECTRICITY STREET LIGHTS 3/30/23-4/28/23	50502	05/03/2023	5,153.88
EVERGY	1401	ELECTRICITY	50503	05/03/2023 Vendor Total:	8,008.21
	0000	COURT LEGAL CERVICES	0		13,162.09 25.00
GALLOWAY, WIEGERS & BRINEGA	U208	COURT LEGAL SERVICES	0	00/00/0000 Vendor Total:	25.00
GLOCK PROFESSIONAL, INC	2280	SPACER SLEEVE & FRONT SIGHT TOOL	0	00/00/0000	27.00
			Ü	Vendor Total:	27.00
GRAINGER, INC	1234	BACKFLOW PREVENTER REPAIR KIT FOR POOL	0	00/00/0000	175.65
				Vendor Total:	175.65
HACH COMPANY	0324	REAGENT SET CHLORINE FREE CL17 & DPD FREE CHLORINE REAGENT	0	00/00/0000	561.03
				Vendor Total:	561.03

ORD #3797 5/8/23

City of Marysville

Date: Time: 05/04/2023 10:22 am

2

Page:

Vendor Name	Vendor No.	Invoice Description	Check No.	Check Date	Check Amount
HALL BROTHERS INC	0200	MILL, OVERLAY, & MARK 11TH RD NORTH I let St North St to Lyhawk i	i≤q 0	00/00/0000 Vendor Total:	277,423.25 277,423.25
HAWKINS, INC	1493	CHLORINE CYLINDERS-WATER PLANT	0	00/00/0000 Vendor Total:	30.00
HONEYMAN AUTO SALES & SERV	1 2694	REAR LATCH AJAR LIGHT ON-FIXED WIRING #1000	0	00/00/0000	210.24
				Vendor Total:	210.24
INTERNATIONAL CODE COUNCIL	1566	MEMBERSHIP DUES-WILL RALPH	0	00/00/0000 Vendor Total:	145.00 145.00
JOHN DEERE FINANCIAL	2322	POWER WASHER, FESCUE, MULCH,	0	00/00/0000	1,067.84
		SPRAYER,TRIMMER HEAD,BOOTS,ETC		Vendor Total:	1,067.84
K.P.E.R.S. EFT	0103	RETIREMENT CONTRIBUTIONS	0	00/00/0000	10,799.89
	0,00	+ Optional Group Life	J	Vendor Total:	10,799.89
KANSAS GAS SERVICE	1201	GAS SERVICE	50504	05/03/2023	2,401.68
KANSAS GAS SERVICE	1201	GAS SERVICE-KOESTER RESTAURANT & APARTEMENT	50507	05/03/2023	179.41
				Vendor Total:	2,581.09
KANSAS PAYMENT CENTER	1238	WITHOLDING ORDER MS17DM000091	0	00/00/0000	363.69
				Vendor Total:	363.69
KANSAS RURAL WATER ASSOCIA	0696	2023 KRWA CONFERENCE-KENT BARGMAN & NATHAN MUSIL	0	00/00/0000	490.00
		3.1		Vendor Total:	490.00
KANSAS WITHHOLDING TAX	0299	STATE TAX WITHHELD	0	00/00/0000	2,992.80
				Vendor Total:	2,992.80
STEVEN ALLEN KRAUSHAAR	0974	COURT APPOINTED SERVICES-J. ODONNELL&J. LINDSTROM	0	00/00/0000	200.00
				Vendor Total:	200.00
LIFEGUARD STORE, INC	1554	9 SUITS,7 RESCUE TUBE JACKETS, 12 WHISTLES, & 12 LANYARDS	0	00/00/0000	459.13
				Vendor Total:	459.13
LINK MEDIA OUTDOOR	2786	BILLBOARD RENT HWY 24-MAY 5/4/23-5/31/23	0	00/00/0000	200.00
				Vendor Total:	200.00
LOYAL AMERICAN	1935	INSURANCE PREMIUM MAY EMPLOYEE WITHELD	0	00/00/0000	79.19
				Vendor Total:	79.19
MAR KAN SALES CO.	0121	TOILET PAPER & URINAL BLOCKS FOR PARKS	0	00/00/0000	76.90
				Vendor Total:	76.90
MARSHALL CO TRANSFER STATIC	664	LANDFILL FEES-PALLETS & STREET SWEEPER BROOMS	0	00/00/0000	10.85
				Vendor Total:	10.85
MARYSVILLE AMBULANCE SERVICE	0072	AMBULANCE CONTRACT PAYMENT	0	00/00/0000	14,349.00
				Vendor Total:	14,349.00
MARYSVILLE CHAMBER & MAIN S	7 0013	2023 CONTRIBUTION PER CONTRACT 2ND QUARTER	0	00/00/0000	5,000.00
				Vendor Total:	5,000.00
MARYSVILLE HEALTH & FITNESS	1738	EMPLOYEE MEMBERSHIPS	0	00/00/0000 Vendor Total:	42.00

ORD #3797 5/8/23

City of Marysville

Date: Time: 05/04/2023 10:22 am

Page: 3

Vendor Name	Vendor No.	Invoice Description	Check No.	Check Date	Check Amount
MARYSVILLE POSTMASTER	0340	BULK POSTAGE 1336 WATER/SEWER BILLS	50509	05/03/2023 Vendor Total:	526.38 F
MIKE'S O.K. TIRES	2079	2 NEW TIRES #2572 & USED TIRE #4539	0	00/00/0000 Vendor Total:	574.66 574.66
MOSQUITO SQUAD	2695	MOSQUITO & TICK TREATMENT CORRECTED INVOICEFOR DARGATZ	0	00/00/0000	203.00
				Vendor Total:	203.00
NATIONAL SIGN CO, INC	1383	150 28" TRAFFIC CONES WITH COLLARS & BLACK BASE	0	00/00/0000	3,300.00
				Vendor Total:	3,300.00
NETWORK COMPUTER SOLUTION	2223	TECH SUPPORT-SET UP 8 DELL TOUGHBOOKS AT POLICE DEPT	0	00/00/0000	1,297.73
		+ monthly microsoft, Av, backups, etc		Vendor Total:	1,297.73
NORTHWESTERN UNIVERSITY	2889	SCHOOL OF POLICE STAFF&COMMAND LT LEIS 6/26/23-12/4/23 ONLINE + LT Escala	-nte	00/00/0000	8,400.00
		4/11/23-2/2	5/24	Vendor Total:	8,400.00
OEHM PLUMBING & HEATING	1616	REPAIR PIPES ABOVE MOP SINK AT POOL	0	00/00/0000 Vendor Total:	230.19
PACE ANALYTICAL SERVICES INC	2519	WASTE WATER ANALYSIS-APRIL	0	00/00/0000	523.00
TOE THE THORE OF CHOCO INC	2010	WIGHT WITELVILLE OF THE	0	Vendor Total:	523.00
QUILL CORPORATION	0132	TAPE, PAPER TOWELS, NOTE PADS, PENS,ADD MACHINE TAPE,&PAPER	0	00/00/0000	187.53
		,		Vendor Total:	187.53
ROSEBAUGH JANITORIAL SERVIC	2043	JANITORIAL SERVICE AT POLICE DEPT-APRIL X8	0	00/00/0000	600.00
				Vendor Total:	600.00
RUGGED DEPOT-DEPT 730088	2896	THERMAL PRINTERS,ADAPTERS,USB CABLES,CARRYING CASE,&PAPER	0	00/00/0000	2,463.53
				Vendor Total:	2,463.53
SAVE A LIFE EMERGENCY TRAINII	2727	CPR/FIRST AID/AED TRAINING & PEDIATRIC FIRE DEPARTMENT(15)	0	00/00/0000	840.00
				Vendor Total:	840.00
SIGNS TO GO	2894	CREATE & APPLY GRAPHICS #1006	0	00/00/0000 Vendor Total:	480.00 480.00
SITEONE LANDSCAPE SUPPLY	2437	BUFFALO GRASS SEED & SOD STAPLES	0	00/00/0000 Vendor Total:	1,232.62
THRASHER FOUNDATION REPAIR	2884	REMAINDER POOL DECK REPAIRS	0	00/00/0000 Vendor Total:	3,190.45 3,190.45
VANTAGEPOINT TRANSFER AGEN	921	ICMA RETIREMENT CONTRIBUTION MARCH & APRIL	0	00/00/0000	500.00
				Vendor Total:	500.00
VERIZON CONNECT	2848	VEHICLE TRACKING SERVICE 7 VEHICLES	0	00/00/0000	129.15
	0.1.10			Vendor Total:	129.15
VERIZON WIRELESS	2146	CELL PHONE, HOT SPOT, CAMERA, & TABLET SERVICE	50506	05/03/2023	638.08 F
MAL MART 0.05 (11 11 11 11 11 11 11 11 11 11 11 11 11	1051	ON OUR ATOP 111/01-1-0 G :		Vendor Total:	638.08
WAL-MART COMMUNITY	1254	CALCULATOR,INK,NETS,GATORADE, OFFICE/CLEAN SUPPLIES,ETC	50508	05/03/2023	338.23 H
				Vendor Total:	338.23

ORD #3797 5/8/23

City of Marysville

Date:

05/04/2023

Time:

10:22 am

Page:

4

Vendor Name	Vendor No.	Invoice Description	Check No.	Check Date	Check Amount
<del></del>				Grand Total:	447,072.96
				Less Credit Memos:	0.00
	Total Invoices:	66		Net Total:	447,072.96
			Le	ess Hand Check Total:	71,205.00
				tanding Invoice Total :	375,867,96

# **City Administrator's Report**

5/4/2023 **5/8/2023 Council Meeting** 

#### 1. Financials

The General Fund is at a little over \$1 million as of the end of April. The balance is about the amount its been for the last three years. The Water Fund saw a \$23,664 decrease in balance. We are looking to hopefully see some increases due to the Summer months and increased water usage. The Sewer Fund had a \$13,622 increase, which was about the same increase as in 2022. The Sales Tax Fund saw a decrease due to the Sales Tax disbursement coming in later than what was needed for our reporting process.

Pages: 47-54

## 2. Workshop Date: May 25th at 6 pm

We are looking at having the next workshop on May 25<sup>th</sup> at 6 pm. This is the workshop where we go over the departmental five-year plans.

			C	CASH & BUDGE April 2						
Fund	Begin Bal	Revenue	Expenses	Journal Entries	End Bal	Budget	YTD Rev	YTD Exp	Remaining	% Spent
General*	1,228,757.54	151,802.45	354,583.22	125.00	1,026,101.77	3,220,846	1,450,704.75	776,324.91	2,444,521.09	24.10%
Administration			104,819.31			518,360	518,360		395,164.74	23.77%
Police			61,271.72			771,172		164,846.25	606,325.75	21.38%
Municipal Court			5,326.78			77,799		14,138.31	63,660.69	18.17%
Fire			12,958.65			152,527		25,463.72	127,063.28	16.69%
Street			52,283.16			627,379		119,082.28	508,296.72	18.98%
Parks			14,194.90			240,399		56,137.79	184,261.21	23.35%
Recreation			26,305.11			109,710		17,913.85	91,796.15	16.33%
Cemetery			11,983.30			223,150		49,117.80	174,032.20	22.01%
Traffic Control			9,958.49			46,000		1,247.53	44,752.47	2.71%
Health & Safety			21,898.00			181,900		43,713.29	138,186.71	24.03%
Street Lighting			5,756.54			80,800		17,603.11	63,196.89	21.79%
Forestry			-			2,150		-	2,150.00	0.00%
Airport Maintenance			5,617.26			19,900		2,049.25	17,850.75	10.30%
Transfers			4,583.00			75,000		33,753.00	41,247.00	45.00%
Art Center/Old PD			-			17,200		86.00	17,114.00	0.50%
Grants/Gifts			1,580.00			8,500		107,596.22	(99,096.22)	1265.84%
Tort Liability			15,922.00			68,000		-	0.00%	
Noxious Weed			-			900		-	900.00	0.00%
Water Revenue	420,431.28	60,835.04	84,498.89	-	396,767.43	1,294,149	189,703.47	195,421.21	1,098,727.79	15.10%
Sewage Revenue	453,216.69	62,387.24	47,212.72	-	468,391.21	1,390,047	191,431.52	190,644.22	1,199,402.78	13.71%
Street & Highway	134,969.35	21,398.11	-	-	156,367.46	180,723	24,049.50	-	180,723.00	0.00%
Bond & Interest	45,394.16	42.44	45,436.60	-	(0.00)	112,161	45,302.75	-	112,161.00	0.00%
Bond & Interest #1	151,749.61	13,382.51	-	-	165,132.12	302,301	39,986.46	29,371.73	272,929.27	9.72%
Bond & Interest #1A	37,403.99	4,145.29	-	-	41,549.28	99,355	12,424.50	24,689.78	74,665.22	24.85%
Industrial	195,771.16	136.27	-	-	195,907.43	202,500	6,469.06	-	202,500.00	0.00%
Library	6,837.91	-	6,837.91	-	-	218,500	127,872.62	125,415.72	93,084.28	57.40%
Library Employee Benefit	1,222.03	-	1,222.03	-	(0.00)	37,000	20,801.72	22,574.90	14,425.10	61.01%
Swimming Pool Sales Tax	861,949.05	618.80	6,185.91	-	856,381.94	1,280,383	199,755.63	28,578.10	1,251,804.90	2.23%
Special Parks and Rec	43,744.00	66.20	-	-	43,810.20	42,666	2,467.61	-	42,666.00	0.00%
Employee Benefit	315,497.76	201.45	42,036.22	-	273,662.99	598,000	285,134.92	122,345.46	475,654.54	20.46%
Transient Guest Tax	145,922.23	37,632.60	6,258.55	-	177,296.28	166,919	35,090.98	14,727.00	152,192.00	8.82%
Sales Tax	1,126,068.16	772.23	36,012.27	-	1,090,828.12	1,696,346	365,906.73	134,368.87	1,561,977.13	7.92%
TOTAL	5,168,934.92	353,420.63	630,284.32	125.00	4,892,196.23	10,841,896	2,997,102.22	1,664,461.90	9,177,434.10	15.35%

		CAS	Н 8	BUDGET S	TEMENT (NC April 2023	N B	UDGET F	UN.	DS)			
Fund		Begin Bal		Revenue	Expenses	Jou	rnal Entry		End Bal		YTD Rev	YTD Exp
					•							•
Airport Revolving	\$	63,047.67	\$	49.59	\$ 14,028.75	\$	-	\$	49,068.51	\$	10,432.58	\$ 33,648.75
Sewer Replacement	\$	942,037.33	\$	4,858.67	\$ -	\$	-	\$	946,896.00	\$	22,558.75	\$ 87,915.77
Special Improvement	\$	23,114.00	\$	-	\$ -	\$	-	\$	23,114.00	\$	23,114.00	\$ -
Economic Development	\$	43,043.33	\$	35.56	\$ -	\$	-	\$	43,078.89	\$	20,088.11	\$ -
Fire Equipment Reserve	\$	292,179.89	\$	3,512.65	\$ -	\$	-	\$	295,692.54	\$	14,015.87	\$ -
Fire Insurance Proceeds	\$	-	\$	-	\$ -	\$	-	\$	-	\$	-	\$ -
Cemetery Endowment	\$	37,481.62	\$	-	\$ -	\$	-	\$	37,481.62	\$	-	\$ -
Library Revolving	\$	33,018.22	\$	20,000.00	\$ 17,596.82	\$	-	\$	35,421.40	\$	100,000.00	\$ 68,481.99
Special Law Enforcement	\$	6,219.31	\$	4.88	\$ -	\$	-	\$	6,224.19	\$	1,340.94	\$ 4,913.27
Koester Block Maintenance	\$	55,832.25	\$	2,427.52	\$ 43,920.72	\$	-	\$	14,339.05	\$	60,305.83	\$ 63,969.18
Municipal Equipment Reserve	\$	482,521.70	\$	357.59	\$ -	\$	-	\$	482,879.29	\$	91,099.92	\$ -
Capital Improvement	\$	81,927.07	\$	1,326.59	\$ -	\$	250.00	\$	83,503.66	\$	5,215.76	\$ -
Water Utility Reserve	\$	482,189.35	\$	5,310.07	\$ -	\$	-	\$	487,499.42	\$	22,470.31	\$ -
TOTAL NON-BUDGETED	\$ 2	2,542,611.74	\$	37,883.12	\$ 75,546.29	\$	250.00	\$ 2	2,505,198.57	\$	370,642.07	\$ 258,928.96
TOTAL BUDGETED	\$ 3	5,168,934.92	\$	353,420.63	\$ 630,284.32	\$	125.00	\$ 4	4,892,196.23	\$ 2	2,997,102.22	\$ 1,664,461.90
GRAND TOTAL	\$ '	7,711,546.66	\$	391,303.75	\$ 705,830.61	\$	375.00	\$	7,397,394.80	\$ 3	3,367,744.29	\$ 1,923,390.86
				UT	TY STATEMI April 2023	ENT						
Fund		Month		YTD	17111 2025				Current		Number	
I wiid	Oı	perating Ratio	O	perating Ratio					Position		of Days*	
Water Revenue		0.720		0.971				\$	396,767.43		90.73	
Sewer		1.321		1.004				\$	468,391.21		170.90	

Month	Year	Beginning	ind Monthly Incor Monthly	Monthly	Journal	Expense	Ending	Differe
Mondi	ı cui	Balance	Receipts	Expenses	Entries	To Date	Balance	Dillor
		Dalance	Neceipts	2023	Littles	10 Date	Balance	
January	2023	\$553,996	\$1,116,749	\$169,003		\$169,003	\$1,501,742	\$947.
February		\$1,501,742	\$104,957	\$329,037		\$498,041	\$1,277,662	(\$224,
March		\$1,277,662	\$228,999	\$278,284	\$381	\$775,944	\$1,228,758	(\$48,9
April		\$1,228,758	\$151,802	\$354,583	\$125	\$1,130,402	\$1,026,102	(\$202,
May		ψ1,220,700	Ψ101,002	Ψ00+,000	Ψ120	ψ1,100,402	ψ1,020,102	(ΨΖΟΖ
June								
July								
August								
September								
October								
November								
December								
		Totals	\$1,602,507	\$1,130,908	\$506	Change in F	Fund Balance	\$472,
			¥ -,,	2022	****			¥ ··· =,
January	2022	\$666,661	\$984,565	\$126,436		\$126,436	\$1,524,790	\$858,
February		\$1,524,790	\$51,137	\$274,348		\$400,784	\$1,301,579	(\$223,
March		\$1,301,579	\$200,323	\$266,127	(\$110,116)	\$777,027	\$1,125,659	(\$175,
April		\$1,125,659	\$94,725	\$305,736	\$813	\$1,081,950	\$915,461	(\$210
May		\$915,461	\$105,287	\$217,343	\$30	\$1,299,263	\$803,435	(\$112
June		\$803,435	\$582,034	\$238,865		\$1,538,128	\$1,146,604	\$343,
July		\$1,146,604	\$64,846	\$203,381	\$9,000	\$1,732,508	\$1,017,070	(\$129
August		\$1,017,070	\$314,072	\$222,034	, , , , , , ,	\$1,954,543	\$1,109,108	\$92,0
September		\$1,109,108	\$203,209	\$291,894		\$2,246,436	\$1,020,423	(\$88,
October		\$1,020,423	\$133,756	\$225,792	(\$34,771)	\$2,506,999	\$893,616	(\$126
November		\$893,616	\$53,514	\$220,840	(, , ,	\$2,727,840	\$726,289	(\$167
December		\$726,289	\$152,708	\$312,901	(\$12,100)	\$3,052,841	\$553,996	(\$172
		Totals	\$2,940,176	\$2,905,697	(\$147,144)		Fund Balance	(\$112,
				2021		· ·		
January	2021	\$816,080	\$966,204	\$131,822		\$131,822	\$1,650,462	\$834,
February		\$1,650,462	\$88,945	\$269,029	(\$49,862)	\$450,714	\$1,420,515	(\$229
March		\$1,420,515	\$162,497	\$218,514	(\$110,000)	\$779,228	\$1,254,497	(\$166
April		\$1,254,497	\$158,721	\$399,225	(\$10)	\$1,178,463	\$1,013,983	(\$240
May		\$1,013,983	\$94,522	\$183,454		\$1,361,918	\$925,051	(\$88,
June		\$925,051	\$539,652	\$167,153		\$1,529,071	\$1,297,550	\$372,
July		\$1,297,550	\$116,604	\$202,940		\$1,732,011	\$1,211,214	(\$86,
August		\$1,211,214	\$121,339	\$205,902	\$20	\$1,937,892	\$1,126,671	(\$84,
September		\$1,126,671	\$202,911	\$262,032		\$2,199,924	\$1,067,551	(\$59,
October		\$1,067,551	\$127,424	\$234,247	(\$2,017)	\$2,436,188	\$958,711	(\$108
November		\$958,711	\$76,225	\$190,935		\$2,627,123	\$844,001	(\$114
December		\$844,001	\$93,910	\$271,250		\$2,898,373	\$666,661	(\$177
		Totals	\$2,748,953	\$2,736,503	(\$161,869)	Change in F	Fund Balance	(\$149
				2020				
January	2020	\$602,122	\$875,342	\$179,278		\$179,278	\$1,298,186	\$696
February		\$1,298,186	\$107,057	\$218,222	\$51	\$397,449	\$1,187,072	(\$111,
March		\$1,187,072	\$160,834	\$263,863		\$661,312	\$1,084,043	(\$103
April		\$1,084,043	\$101,350	\$354,123		\$1,015,435	\$831,270	(\$252,
May		\$831,270	\$75,905	\$150,830	\$453	\$1,165,812	\$756,798	(\$74,
June		\$756,798	\$770,479	\$203,745		\$1,369,557	\$1,323,532	\$566,
July		\$1,323,532	\$98,236	\$220,204		\$1,589,761	\$1,201,564	(\$121
August		\$1,201,564	\$61,207	\$170,377		\$1,760,138	\$1,092,393	(\$109
September		\$1,092,393	\$191,539	\$224,681		\$1,984,820	\$1,059,251	(\$33,
October		\$1,059,251	\$145,112	\$149,406		\$2,134,226	\$1,054,958	(\$4,2
November		\$1,054,958	\$53,384	\$151,226		\$2,285,451	\$957,116	(\$97,
		\$957,116	\$109,308	\$250,394	\$50	\$2,535,795	\$816,080	(\$141
December								

# Water revenue balances Monthly Income/Expense Comparisons

				Journal	Year to Date	
Month	Revenue	Expense	Difference	Entry	expense	Balance
Jan. 1, 2022 carryover						\$426,149
January	\$61,963	\$49,907	\$12,056		\$49,907	\$438,205
February	\$67,835	\$84,978	(\$17,143)		\$152,029	\$421,061
March	\$59,905	\$60,535	(\$630)		\$213,195	\$420,431
April	\$60,835	\$84,499	(\$23,664)		\$321,357	\$396,767
May						
June						
July						
August						
September October						
November						
December						
Totals	\$250,539	\$279,920				
Variance, Year to Date	Ψ200,000	Ψ213,320	-\$29,382	\$0		
Average monthly spread			-\$7,345	ΨΟ		
Jan. 1, 2022 carryover			Ψ1,040			\$515,195
January	\$64,659	\$46,087	\$18,571		\$46,087	\$533,767
February	\$71,856	\$81,194	(\$9,338)		\$136,620	\$524,429
March	\$58,824	\$57,314	\$1,510		\$192,424	\$525,938
April	\$63,560	\$92,803	(\$29,244)		\$314,471	\$496,695
May	\$69,823	\$63,304	\$6,519	(\$23)	\$371,257	\$503,191
June	\$79,280	\$136,640	(\$57,360)	(\$6)	\$565,256	\$445,825
July	\$77,738	\$111,788	(\$34,050)	(\$7)	\$711,093	\$411,768
August	\$83,612	\$69,313	\$14,299		\$766,107	\$426,068
September	\$96,166	\$76,719	\$19,447	(\$6)	\$823,379	\$445,509
October	\$80,330	\$70,595	\$9,735		\$884,239	\$455,243
November	\$87,026	\$84,684	\$2,342		\$966,580	\$457,586
December	\$59,181	\$102,718	(\$43,537)	\$12,100	\$1,112,835	\$426,149
Totals	\$892,055	\$993,159		040.050		
Variance, Year to Date			(\$101,104)	\$12,058		
lan 4 2004 sammeres			(\$8,425)			6744 400
Jan. 1, 2021 carryover	\$62,655	<b>CEA 100</b>	<b>CO EE</b> 2	(\$75)	\$54,177	\$711,102 \$710,590
January February	\$56,082	\$54,102 \$73,197	\$8,553 (\$17,116)	(475)	\$127,374	\$719,580 \$702,464
March	\$69,218	\$60,118	(\$17,116) \$9,100		\$187,492	\$702,464 \$711,564
April	\$60,495	\$110,253	(\$49,758)		\$297,745	\$661,806
May	\$67,264	\$192,869	(\$125,605)	(\$12)	\$490,626	\$536,190
June	\$69,890	\$73,462	(\$3,572)	(Ψ · Δ)	\$564,088	\$532,618
July	\$99,737	\$144,802	(\$45,065)		\$708,890	\$487,552
August	\$94,254	\$122,462	(\$28,208)	(\$6)	\$831,358	\$459,338
September	\$109,754	\$97,947	\$11,807	(\$6)	\$929,311	\$471,139
October	\$86,633	\$59,160	\$27,473	<b>(</b> )	\$988,471	\$498,613
November	\$78,793	\$52,636	\$26,157	\$0	\$1,041,107	\$524,770
December	\$69,133	\$78,701	(\$9,568)	(\$6)	\$1,119,814	\$515,195
Totals	\$923,908	\$1,119,709				
Variance, Year to Date			(\$195,802)	(\$105)		
Average monthly spread			(\$16,317)			
Jan. 1, 2020 carryover	40/ 5/5	A=	***	(0.2)	<b>MEO 300</b>	\$687,849
January	\$61,942	\$52,577	\$9,365	(\$6)	\$52,583	\$697,207
February	\$61,560	\$68,891	(\$7,331)	(00)	\$121,474	\$689,876
March	\$62,668	\$136,856	(\$74,188)	(\$6)	\$258,336	\$615,682
April	\$66,881	\$81,845	(\$14,964)	(\$59)	\$340,239	\$600,659 \$603,045
May	\$62,316 \$75,011	\$60,150 \$55,707	\$2,166 \$20,204	\$220	\$400,169 \$455,876	\$603,045 \$623,240
June	\$75,911 \$06,030	\$55,707 \$77,230	\$20,204 \$10,600		\$455,876 \$533,116	\$623,249 \$642,048
July August	\$96,939 \$93,177	\$77,239 \$56,798	\$19,699 \$36,379		\$533,116 \$589,914	\$642,948 \$670,327
September	\$93,177 \$85,633	\$82,011	\$36,379 \$3,622		\$671,925	\$679,327 \$682,949
October	\$97,581	\$55,036	\$3,622 \$42,545	(\$6)	\$726,967	\$725,487
November	\$80,818	\$63,411	\$42,545 \$17,407	(40)	\$790,378	\$742,894
December	\$64,085	\$95,912	(\$31,827)	\$35	\$886,256	\$711,102
Totals	\$ <b>909,509</b>	\$886,433	(ΨΟ1,ΟΣ1)	+	T 1	Ψ111,102
Variance, Year to Date	+ <b>- ,</b>	+ <b>-, ·</b>	\$23,075	\$178		
Average monthly spread			\$1,923			
5 , ,			. ,			

## Sewage Revenue Fund Monthly Income/Expense Comparisons

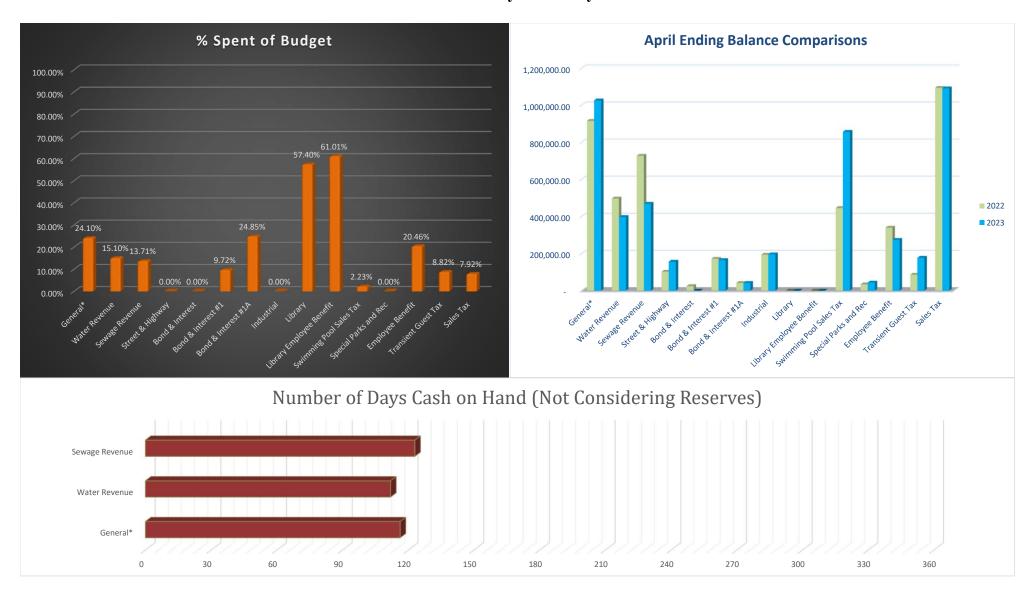
Month	Revenue	Expense	Difference	Journal Entry	Year to date expense	Balance
	Revenue	2023	Dillerence	Linkly	CAPCIICO	
January 1, 2022 Carryover	ФСО 00F	Φ04 <b>0</b> 4 <b>Γ</b>	(#40.0E0)		TO1 245	\$452,429 \$434,470
January February	\$62,995 \$66,293	\$81,245 \$77,363	(\$18,250) (\$11,070)		\$81,245 \$169,677	\$434,179 \$423,109
March	\$62,144	\$32,037	\$30,107		\$171,607	\$453,217
April	\$60,835	\$47,213	\$13,622		\$205,198	\$453,217
May June July August September October November						
December  Total revenue/expenses	\$252,267	\$237,857				
Variance, Year to Date	Ψ202,201	Ψ201,001	\$14,410	\$0		
Average monthly spread			\$3,602			
January 1, 2022 Carmovar		2022				£262 100
January 1, 2022 Carryover January	\$461,483	\$29,057	\$432,426		\$29,057	<b>\$263,109</b> \$695,536
February	\$68,516	\$71,632	(\$3,116)		\$103,806	\$692,419
March	\$58,664	\$36,193	\$22,472		\$117,527	\$714,891
April	\$63,235	\$51,221	\$12,015		\$156,732	\$726,905
May	\$64,107	\$39,384	\$24,723	(\$7)	\$171,393	\$751,621
June	\$64,534	\$37,081	\$27,453		\$181,021	\$779,074
July	\$59,943	\$464,499	(\$404,556)		\$1,050,076	\$374,518
August	\$66,081	\$34,289	\$31,792		\$1,052,573	\$406,310
September October	\$64,810	\$51,523	\$13,287		\$1,090,808 \$1,110,046	\$419,597 \$443,330
November	\$66,502 \$65,791	\$42,870 \$47,553	\$23,632 \$18,238		\$1,139,361	\$443,230 \$461,468
December	\$58,943	\$67,982	(\$9,039)		\$1,216,381	\$452,429
Total revenue/expenses	\$1,162,608	\$973,282	(ψυ,υυυ)		Ψ1,210,001	ψ+02,+20
Variance, Year to Date	¥ 1,10=,000	40.0,202	\$189,327	(\$7)		
Average monthly spread			\$15,777			
Attorage monthly opioua			Ψ. Ο,			
		2021	<b>V.O,</b>			£206 402
January 1, 2021 Carryover	\$63.064			(\$103)	\$37.490	\$206,192 \$232,666
January 1, 2021 Carryover January	\$63,964 \$58,943	\$37,387	\$26,577	(\$103)	\$37,490 \$112,756	\$232,666
January 1, 2021 Carryover January February	\$58,943	\$37,387 \$75,266	\$26,577 (\$16,323)	(\$103)	\$112,756	\$232,666 \$216,343
January 1, 2021 Carryover January February March	\$58,943 \$69,589	\$37,387 \$75,266 \$34,939	\$26,577	(\$103)		\$232,666 \$216,343 \$250,993
January 1, 2021 Carryover January February	\$58,943	\$37,387 \$75,266	\$26,577 (\$16,323) \$34,651	(\$103)	\$112,756 \$147,695	\$232,666 \$216,343
January 1, 2021 Carryover January February March April	\$58,943 \$69,589 \$65,889	\$37,387 \$75,266 \$34,939 \$80,958	\$26,577 (\$16,323) \$34,651 (\$15,068)	(\$103)	\$112,756 \$147,695 \$228,653	\$232,666 \$216,343 \$250,993 \$235,925
January 1, 2021 Carryover January February March April May	\$58,943 \$69,589 \$65,889 \$66,568	\$37,387 \$75,266 \$34,939 \$80,958 \$43,620	\$26,577 (\$16,323) \$34,651 (\$15,068) \$22,948	(\$103)	\$112,756 \$147,695 \$228,653 \$272,273 \$315,425 \$414,958	\$232,666 \$216,343 \$250,993 \$235,925 \$258,873
January 1, 2021 Carryover January February March April May June July August	\$58,943 \$69,589 \$65,889 \$66,568 \$64,272 \$70,872 \$65,914	\$37,387 \$75,266 \$34,939 \$80,958 \$43,620 \$43,152 \$99,533 \$153,650	\$26,577 (\$16,323) \$34,651 (\$15,068) \$22,948 \$21,120 (\$28,661) (\$87,736)	(\$103)	\$112,756 \$147,695 \$228,653 \$272,273 \$315,425 \$414,958 \$568,608	\$232,666 \$216,343 \$250,993 \$235,925 \$258,873 \$279,993 \$251,333 \$163,596
January 1, 2021 Carryover January February March April May June July August September	\$58,943 \$69,589 \$65,889 \$66,568 \$64,272 \$70,872 \$65,914 \$66,268	\$37,387 \$75,266 \$34,939 \$80,958 \$43,620 \$43,152 \$99,533 \$153,650 \$39,136	\$26,577 (\$16,323) \$34,651 (\$15,068) \$22,948 \$21,120 (\$28,661) (\$87,736) \$27,132	(\$103)	\$112,756 \$147,695 \$228,653 \$272,273 \$315,425 \$414,958 \$568,608 \$607,744	\$232,666 \$216,343 \$250,993 \$235,925 \$258,873 \$279,993 \$251,333 \$163,596 \$190,728
January 1, 2021 Carryover January February March April May June July August September October	\$58,943 \$69,589 \$65,889 \$66,568 \$64,272 \$70,872 \$65,914 \$66,268 \$66,594	\$37,387 \$75,266 \$34,939 \$80,958 \$43,620 \$43,152 \$99,533 \$153,650 \$39,136 \$30,834	\$26,577 (\$16,323) \$34,651 (\$15,068) \$22,948 \$21,120 (\$28,661) (\$87,736) \$27,132 \$35,760	(\$103)	\$112,756 \$147,695 \$228,653 \$272,273 \$315,425 \$414,958 \$568,608 \$607,744 \$638,579	\$232,666 \$216,343 \$250,993 \$235,925 \$258,873 \$279,993 \$251,333 \$163,596 \$190,728 \$226,488
January 1, 2021 Carryover January February March April May June July August September October November	\$58,943 \$69,589 \$65,889 \$66,568 \$64,272 \$70,872 \$65,914 \$66,268 \$66,594 \$63,166	\$37,387 \$75,266 \$34,939 \$80,958 \$43,650 \$43,152 \$99,533 \$153,650 \$39,136 \$30,834 \$36,147	\$26,577 (\$16,323) \$34,651 (\$15,068) \$22,948 \$21,120 (\$28,661) (\$87,736) \$27,132 \$35,760 \$27,019	(\$103)	\$112,756 \$147,695 \$228,653 \$272,273 \$315,425 \$414,958 \$568,608 \$607,744 \$638,579 \$674,726	\$232,666 \$216,343 \$250,993 \$235,925 \$258,873 \$279,993 \$251,333 \$163,596 \$190,728 \$226,488 \$253,508
January 1, 2021 Carryover January February March April May June July August September October November December	\$58,943 \$69,589 \$65,889 \$66,568 \$64,272 \$70,872 \$65,914 \$66,268 \$66,594 \$63,166 \$67,143	\$37,387 \$75,266 \$34,939 \$80,958 \$43,620 \$43,152 \$99,533 \$153,650 \$39,136 \$30,834 \$36,147 \$57,541	\$26,577 (\$16,323) \$34,651 (\$15,068) \$22,948 \$21,120 (\$28,661) (\$87,736) \$27,132 \$35,760	(\$103)	\$112,756 \$147,695 \$228,653 \$272,273 \$315,425 \$414,958 \$568,608 \$607,744 \$638,579	\$232,666 \$216,343 \$250,993 \$235,925 \$258,873 \$279,993 \$251,333 \$163,596 \$190,728 \$226,488
January 1, 2021 Carryover January February March April May June July August September October November December Total revenue/expenses Variance, Year to Date	\$58,943 \$69,589 \$65,889 \$66,568 \$64,272 \$70,872 \$65,914 \$66,268 \$66,594 \$63,166	\$37,387 \$75,266 \$34,939 \$80,958 \$43,650 \$43,152 \$99,533 \$153,650 \$39,136 \$30,834 \$36,147	\$26,577 (\$16,323) \$34,651 (\$15,068) \$22,948 \$21,120 (\$28,661) (\$87,736) \$27,132 \$35,760 \$27,019 \$9,602	(\$103) (\$103)	\$112,756 \$147,695 \$228,653 \$272,273 \$315,425 \$414,958 \$568,608 \$607,744 \$638,579 \$674,726	\$232,666 \$216,343 \$250,993 \$235,925 \$258,873 \$279,993 \$251,333 \$163,596 \$190,728 \$226,488 \$253,508
January 1, 2021 Carryover January February March April May June July August September October November December Total revenue/expenses	\$58,943 \$69,589 \$65,889 \$66,568 \$64,272 \$70,872 \$65,914 \$66,268 \$66,594 \$63,166 \$67,143	\$37,387 \$75,266 \$34,939 \$80,958 \$43,620 \$43,152 \$99,533 \$153,650 \$39,136 \$30,834 \$36,147 \$57,541 \$732,164	\$26,577 (\$16,323) \$34,651 (\$15,068) \$22,948 \$21,120 (\$28,661) (\$87,736) \$27,132 \$35,760 \$27,019 \$9,602		\$112,756 \$147,695 \$228,653 \$272,273 \$315,425 \$414,958 \$568,608 \$607,744 \$638,579 \$674,726	\$232,666 \$216,343 \$250,993 \$235,925 \$258,873 \$279,993 \$251,333 \$163,596 \$190,728 \$226,488 \$253,508
January 1, 2021 Carryover January February March April May June July August September October November December Total revenue/expenses Variance, Year to Date Average monthly spread	\$58,943 \$69,589 \$65,889 \$66,568 \$64,272 \$70,872 \$65,914 \$66,268 \$66,594 \$63,166 \$67,143	\$37,387 \$75,266 \$34,939 \$80,958 \$43,620 \$43,152 \$99,533 \$153,650 \$39,136 \$30,834 \$36,147 \$57,541	\$26,577 (\$16,323) \$34,651 (\$15,068) \$22,948 \$21,120 (\$28,661) (\$87,736) \$27,132 \$35,760 \$27,019 \$9,602		\$112,756 \$147,695 \$228,653 \$272,273 \$315,425 \$414,958 \$568,608 \$607,744 \$638,579 \$674,726	\$232,666 \$216,343 \$250,993 \$235,925 \$258,873 \$279,993 \$251,333 \$163,596 \$190,728 \$226,488 \$253,508 \$263,109
January 1, 2021 Carryover January February March April May June July August September October November December Total revenue/expenses Variance, Year to Date Average monthly spread January 1, 2020 Carryover	\$58,943 \$69,589 \$65,889 \$66,568 \$64,272 \$70,872 \$65,914 \$66,268 \$66,594 \$63,166 \$67,143 \$789,184	\$37,387 \$75,266 \$34,939 \$80,958 \$43,620 \$43,152 \$99,533 \$153,650 \$39,136 \$30,834 \$36,147 \$57,541 \$732,164	\$26,577 (\$16,323) \$34,651 (\$15,068) \$22,948 \$21,120 (\$28,661) (\$87,736) \$27,132 \$35,760 \$27,019 \$9,602 \$4,752		\$112,756 \$147,695 \$228,653 \$272,273 \$315,425 \$414,958 \$568,608 \$607,744 \$638,579 \$674,726	\$232,666 \$216,343 \$250,993 \$235,925 \$258,873 \$279,993 \$251,333 \$163,596 \$190,728 \$226,488 \$253,508 \$263,109
January 1, 2021 Carryover January February March April May June July August September October November December Total revenue/expenses Variance, Year to Date Average monthly spread	\$58,943 \$69,589 \$65,889 \$66,568 \$64,272 \$70,872 \$65,914 \$66,268 \$66,594 \$63,166 \$67,143	\$37,387 \$75,266 \$34,939 \$80,958 \$43,620 \$43,152 \$99,533 \$153,650 \$39,136 \$30,834 \$36,147 \$57,541 \$732,164	\$26,577 (\$16,323) \$34,651 (\$15,068) \$22,948 \$21,120 (\$28,661) (\$87,736) \$27,132 \$35,760 \$27,019 \$9,602		\$112,756 \$147,695 \$228,653 \$272,273 \$315,425 \$414,958 \$568,608 \$607,744 \$638,579 \$674,726 \$732,267	\$232,666 \$216,343 \$250,993 \$235,925 \$258,873 \$279,993 \$251,333 \$163,596 \$190,728 \$226,488 \$253,508 \$263,109
January 1, 2021 Carryover January February March April May June July August September October November December Total revenue/expenses Variance, Year to Date Average monthly spread  January 1, 2020 Carryover January	\$58,943 \$69,589 \$65,889 \$66,568 \$64,272 \$70,872 \$65,914 \$66,268 \$66,594 \$63,166 \$67,143 \$789,184	\$37,387 \$75,266 \$34,939 \$80,958 \$43,620 \$43,152 \$99,533 \$153,650 \$39,136 \$30,834 \$36,147 \$57,541 \$732,164	\$26,577 (\$16,323) \$34,651 (\$15,068) \$22,948 \$21,120 (\$28,661) (\$87,736) \$27,132 \$35,760 \$27,019 \$9,602 \$57,020 \$4,752		\$112,756 \$147,695 \$228,653 \$272,273 \$315,425 \$414,958 \$568,608 \$607,744 \$638,579 \$674,726 \$732,267	\$232,666 \$216,343 \$250,993 \$235,925 \$258,873 \$279,993 \$251,333 \$163,596 \$190,728 \$226,488 \$253,508 \$263,109 \$322,501 \$340,667
January 1, 2021 Carryover January February March April May June July August September October November December Total revenue/expenses Variance, Year to Date Average monthly spread  January 1, 2020 Carryover January February March April	\$58,943 \$69,589 \$65,889 \$66,568 \$64,272 \$70,872 \$65,914 \$66,268 \$66,594 \$63,166 \$67,143 \$789,184	\$37,387 \$75,266 \$34,939 \$80,958 \$43,620 \$43,152 \$99,533 \$153,650 \$39,136 \$30,834 \$36,147 \$57,541 \$732,164 2020 \$45,019 \$71,940 \$33,984 \$49,354	\$26,577 (\$16,323) \$34,651 (\$15,068) \$22,948 \$21,120 (\$28,661) (\$87,736) \$27,132 \$35,760 \$27,019 \$9,602 \$57,020 \$4,752		\$112,756 \$147,695 \$228,653 \$272,273 \$315,425 \$414,958 \$568,608 \$607,744 \$638,579 \$674,726 \$732,267 \$45,019 \$116,960	\$232,666 \$216,343 \$250,993 \$235,925 \$258,873 \$279,993 \$251,333 \$163,596 \$190,728 \$226,488 \$253,508 \$263,109 \$322,501 \$340,667 \$330,886
January 1, 2021 Carryover January February March April May June July August September October November December Total revenue/expenses Variance, Year to Date Average monthly spread  January 1, 2020 Carryover January February March April May	\$58,943 \$69,589 \$65,889 \$66,568 \$64,272 \$70,872 \$65,914 \$66,268 \$66,594 \$63,166 \$67,143 \$789,184 \$63,185 \$62,159 \$62,815 \$62,815 \$64,532 \$60,835	\$37,387 \$75,266 \$34,939 \$80,958 \$43,620 \$43,152 \$99,533 \$153,650 \$39,136 \$30,834 \$36,147 \$57,541 \$732,164 2020 \$45,019 \$71,940 \$33,984 \$49,354 \$34,659	\$26,577 (\$16,323) \$34,651 (\$15,068) \$22,948 \$21,120 (\$28,661) (\$87,736) \$27,132 \$35,760 \$27,019 \$9,602 \$57,020 \$4,752 \$18,166 (\$9,781) \$28,830 \$15,178 \$26,176	(\$103)	\$112,756 \$147,695 \$228,653 \$272,273 \$315,425 \$414,958 \$568,608 \$607,744 \$638,579 \$674,726 \$732,267 \$45,019 \$116,960 \$150,944 \$200,387 \$234,820	\$232,666 \$216,343 \$250,993 \$235,925 \$258,873 \$279,993 \$251,333 \$163,596 \$190,728 \$226,488 \$253,508 \$263,109 \$322,501 \$340,667 \$330,886 \$359,716 \$374,805 \$401,207
January 1, 2021 Carryover January February March April May June July August September October November December Total revenue/expenses Variance, Year to Date Average monthly spread  January 1, 2020 Carryover January February March April May June	\$58,943 \$69,589 \$65,889 \$66,568 \$64,272 \$70,872 \$65,914 \$66,268 \$66,594 \$63,166 \$67,143 \$789,184 \$63,185 \$62,159 \$62,815 \$62,815 \$64,532 \$60,835 \$66,574	\$37,387 \$75,266 \$34,939 \$80,958 \$43,620 \$43,152 \$99,533 \$153,650 \$39,136 \$30,834 \$36,147 \$57,541 \$732,164 2020 \$45,019 \$71,940 \$33,984 \$49,354 \$34,659 \$33,687	\$26,577 (\$16,323) \$34,651 (\$15,068) \$22,948 \$21,120 (\$28,661) (\$87,736) \$27,132 \$35,760 \$27,019 \$9,602 \$57,020 \$4,752 \$18,166 (\$9,781) \$28,830 \$15,178 \$26,176 \$32,887	(\$103) (\$89) \$226	\$112,756 \$147,695 \$228,653 \$272,273 \$315,425 \$414,958 \$568,608 \$607,744 \$638,579 \$674,726 \$732,267 \$45,019 \$116,960 \$150,944 \$200,387 \$234,820 \$268,506	\$232,666 \$216,343 \$250,993 \$235,925 \$258,873 \$279,993 \$251,333 \$163,596 \$190,728 \$226,488 \$253,508 \$263,109 \$322,501 \$340,667 \$330,886 \$359,716 \$374,805 \$401,207 \$434,094
January 1, 2021 Carryover January February March April May June July August September October November December Total revenue/expenses Variance, Year to Date Average monthly spread  January 1, 2020 Carryover January February March April May June July	\$58,943 \$69,589 \$65,889 \$66,568 \$64,272 \$70,872 \$65,914 \$66,268 \$66,594 \$63,166 \$67,143 \$789,184 \$63,185 \$62,159 \$62,815 \$64,532 \$60,835 \$66,574 \$65,146	\$37,387 \$75,266 \$34,939 \$80,958 \$43,620 \$43,152 \$99,533 \$153,650 \$39,136 \$30,834 \$36,147 \$57,541 \$732,164 2020 \$45,019 \$71,940 \$33,984 \$49,354 \$34,659 \$33,687 \$349,845	\$26,577 (\$16,323) \$34,651 (\$15,068) \$22,948 \$21,120 (\$28,661) (\$87,736) \$27,132 \$35,760 \$27,019 \$9,602  \$57,020 \$4,752  \$18,166 (\$9,781) \$28,830 \$15,178 \$26,176 \$32,887 (\$284,699)	( <b>\$103</b> ) ( <b>\$89</b> )	\$112,756 \$147,695 \$228,653 \$272,273 \$315,425 \$414,958 \$568,608 \$607,744 \$638,579 \$674,726 \$732,267 \$45,019 \$116,960 \$150,944 \$200,387 \$234,820 \$268,506 \$611,625	\$232,666 \$216,343 \$250,993 \$235,925 \$258,873 \$279,993 \$251,333 \$163,596 \$190,728 \$226,488 \$253,508 \$263,109 \$322,501 \$340,667 \$330,886 \$359,716 \$374,805 \$401,207 \$434,094 \$156,122
January 1, 2021 Carryover January February March April May June July August September October November December Total revenue/expenses Variance, Year to Date Average monthly spread  January 1, 2020 Carryover January February March April May June July August	\$58,943 \$69,589 \$65,889 \$66,568 \$64,272 \$70,872 \$65,914 \$66,268 \$66,594 \$63,166 \$67,143 \$789,184 \$63,185 \$62,159 \$62,815 \$64,532 \$60,835 \$66,574 \$65,146 \$68,022	\$37,387 \$75,266 \$34,939 \$80,958 \$43,620 \$43,152 \$99,533 \$153,650 \$39,136 \$30,834 \$36,147 \$57,541 \$732,164 2020 \$45,019 \$71,940 \$33,984 \$49,354 \$34,659 \$33,687 \$349,845 \$44,824	\$26,577 (\$16,323) \$34,651 (\$15,068) \$22,948 \$21,120 (\$28,661) (\$87,736) \$27,132 \$35,760 \$27,019 \$9,602 \$57,020 \$4,752 \$18,166 (\$9,781) \$28,830 \$15,178 \$26,176 \$32,887 (\$284,699) \$23,197	(\$103) (\$89) \$226	\$112,756 \$147,695 \$228,653 \$272,273 \$315,425 \$414,958 \$568,608 \$607,744 \$638,579 \$674,726 \$732,267 \$45,019 \$116,960 \$150,944 \$200,387 \$234,820 \$268,506 \$611,625 \$656,449	\$232,666 \$216,343 \$250,993 \$235,925 \$258,873 \$279,993 \$251,333 \$163,596 \$190,728 \$226,488 \$253,508 \$263,109 \$322,501 \$340,667 \$330,886 \$359,716 \$374,805 \$401,207 \$434,094 \$156,122 \$179,320
January 1, 2021 Carryover January February March April May June July August September October November December Total revenue/expenses Variance, Year to Date Average monthly spread  January 1, 2020 Carryover January February March April May June July August September	\$58,943 \$69,589 \$65,889 \$66,568 \$64,272 \$70,872 \$65,914 \$66,268 \$66,594 \$63,166 \$67,143 \$789,184 \$62,159 \$62,815 \$64,532 \$60,835 \$66,574 \$65,146 \$68,022 \$62,790	\$37,387 \$75,266 \$34,939 \$80,958 \$43,620 \$43,152 \$99,533 \$153,650 \$39,136 \$30,834 \$36,147 \$57,541 \$732,164 2020 \$45,019 \$71,940 \$33,984 \$49,354 \$34,659 \$33,687 \$349,845 \$44,824 \$66,905	\$26,577 (\$16,323) \$34,651 (\$15,068) \$22,948 \$21,120 (\$28,661) (\$87,736) \$27,132 \$35,760 \$27,019 \$9,602 \$57,020 \$4,752 \$18,166 (\$9,781) \$28,830 \$15,178 \$26,176 \$32,887 (\$284,699) \$23,197 (\$4,114)	(\$103) (\$89) \$226	\$112,756 \$147,695 \$228,653 \$272,273 \$315,425 \$414,958 \$568,608 \$607,744 \$638,579 \$674,726 \$732,267 \$45,019 \$116,960 \$150,944 \$200,387 \$234,820 \$268,506 \$611,625 \$656,449 \$723,354	\$232,666 \$216,343 \$250,993 \$235,925 \$258,873 \$279,993 \$251,333 \$163,596 \$190,728 \$226,488 \$253,508 \$263,109 \$322,501 \$340,667 \$330,886 \$359,716 \$374,805 \$401,207 \$434,094 \$156,122 \$179,320 \$175,205
January 1, 2021 Carryover January February March April May June July August September October November December Total revenue/expenses Variance, Year to Date Average monthly spread  January 1, 2020 Carryover January February March April May June July August September October	\$58,943 \$69,589 \$65,889 \$66,568 \$64,272 \$70,872 \$65,914 \$66,268 \$66,594 \$63,166 \$67,143 \$789,184 \$62,159 \$62,815 \$64,532 \$60,835 \$66,574 \$66,574 \$65,146 \$68,022 \$62,790 \$69,338	\$37,387 \$75,266 \$34,939 \$80,958 \$43,620 \$43,152 \$99,533 \$153,650 \$39,136 \$30,834 \$36,147 \$57,541 \$732,164 2020 \$45,019 \$71,940 \$33,984 \$49,354 \$34,659 \$33,687 \$349,845 \$44,824 \$66,905 \$40,117	\$26,577 (\$16,323) \$34,651 (\$15,068) \$22,948 \$21,120 (\$28,661) (\$87,736) \$27,132 \$35,760 \$27,019 \$9,602 \$57,020 \$4,752 \$18,166 (\$9,781) \$28,830 \$15,178 \$26,176 \$32,887 (\$284,699) \$23,197 (\$4,114) \$29,221	(\$103) (\$89) \$226	\$112,756 \$147,695 \$228,653 \$272,273 \$315,425 \$414,958 \$568,608 \$607,744 \$638,579 \$674,726 \$732,267 \$45,019 \$116,960 \$150,944 \$200,387 \$234,820 \$268,506 \$611,625 \$656,449 \$723,354 \$763,470	\$232,666 \$216,343 \$250,993 \$235,925 \$258,873 \$279,993 \$251,333 \$163,596 \$190,728 \$226,488 \$253,508 \$263,109 \$322,501 \$340,667 \$330,886 \$359,716 \$374,805 \$401,207 \$434,094 \$156,122 \$179,320 \$175,205 \$204,427
January 1, 2021 Carryover January February March April May June July August September October November December Total revenue/expenses Variance, Year to Date Average monthly spread  January 1, 2020 Carryover January February March April May June July August September October November	\$58,943 \$69,589 \$65,889 \$66,568 \$64,272 \$70,872 \$65,914 \$66,268 \$66,594 \$63,166 \$67,143 \$789,184 \$63,185 \$62,159 \$62,815 \$64,532 \$60,835 \$66,574 \$65,146 \$68,022 \$68,022 \$62,790 \$69,338 \$65,233	\$37,387 \$75,266 \$34,939 \$80,958 \$43,620 \$43,152 \$99,533 \$153,650 \$39,136 \$30,834 \$36,147 \$57,541 \$732,164 2020 \$45,019 \$71,940 \$33,984 \$49,354 \$34,659 \$33,687 \$349,845 \$44,824 \$66,905 \$40,117 \$36,108	\$26,577 (\$16,323) \$34,651 (\$15,068) \$22,948 \$21,120 (\$28,661) (\$87,736) \$27,132 \$35,760 \$27,019 \$9,602 \$57,020 \$4,752 \$18,166 (\$9,781) \$28,830 \$15,178 \$26,176 \$32,887 (\$284,699) \$23,197 (\$4,114) \$29,221 \$29,125	(\$103) (\$89) \$226 \$6,727	\$112,756 \$147,695 \$228,653 \$272,273 \$315,425 \$414,958 \$568,608 \$607,744 \$638,579 \$674,726 \$732,267 \$45,019 \$116,960 \$150,944 \$200,387 \$234,820 \$268,506 \$611,625 \$656,449 \$723,354 \$763,470 \$799,578	\$232,666 \$216,343 \$250,993 \$235,925 \$258,873 \$279,993 \$251,333 \$163,596 \$190,728 \$226,488 \$253,508 \$263,109 \$322,501 \$340,667 \$330,886 \$359,716 \$374,805 \$401,207 \$444,094 \$156,122 \$179,320 \$175,205 \$204,427 \$233,552
January 1, 2021 Carryover January February March April May June July August September October November December Total revenue/expenses Variance, Year to Date Average monthly spread  January 1, 2020 Carryover January February March April May June July August September October November December October November December	\$58,943 \$69,589 \$65,889 \$66,568 \$64,272 \$70,872 \$65,914 \$66,268 \$66,594 \$63,166 \$67,143 \$789,184 \$63,185 \$62,159 \$62,815 \$64,532 \$60,835 \$66,574 \$65,146 \$65,146 \$68,022 \$68,022 \$62,790 \$69,338 \$65,233 \$64,730	\$37,387 \$75,266 \$34,939 \$80,958 \$43,620 \$43,152 \$99,533 \$153,650 \$39,136 \$30,834 \$36,147 \$57,541 \$732,164 2020 \$45,019 \$71,940 \$33,984 \$49,354 \$34,659 \$33,687 \$349,845 \$44,824 \$66,905 \$40,117 \$36,108 \$92,098	\$26,577 (\$16,323) \$34,651 (\$15,068) \$22,948 \$21,120 (\$28,661) (\$87,736) \$27,132 \$35,760 \$27,019 \$9,602 \$57,020 \$4,752 \$18,166 (\$9,781) \$28,830 \$15,178 \$26,176 \$32,887 (\$284,699) \$23,197 (\$4,114) \$29,221	(\$103) (\$89) \$226	\$112,756 \$147,695 \$228,653 \$272,273 \$315,425 \$414,958 \$568,608 \$607,744 \$638,579 \$674,726 \$732,267 \$45,019 \$116,960 \$150,944 \$200,387 \$234,820 \$268,506 \$611,625 \$656,449 \$723,354 \$763,470	\$232,666 \$216,343 \$250,993 \$235,925 \$258,873 \$279,993 \$251,333 \$163,596 \$190,728 \$226,488 \$253,508 \$263,109 \$322,501 \$340,667 \$330,886 \$359,716 \$374,805 \$401,207 \$434,094 \$156,122 \$179,320 \$175,205 \$204,427
January 1, 2021 Carryover January February March April May June July August September October November December Total revenue/expenses Variance, Year to Date Average monthly spread  January 1, 2020 Carryover January February March April May June July August September October November	\$58,943 \$69,589 \$65,889 \$66,568 \$64,272 \$70,872 \$65,914 \$66,268 \$66,594 \$63,166 \$67,143 \$789,184 \$63,185 \$62,159 \$62,815 \$64,532 \$60,835 \$66,574 \$65,146 \$68,022 \$68,022 \$62,790 \$69,338 \$65,233	\$37,387 \$75,266 \$34,939 \$80,958 \$43,620 \$43,152 \$99,533 \$153,650 \$39,136 \$30,834 \$36,147 \$57,541 \$732,164 2020 \$45,019 \$71,940 \$33,984 \$49,354 \$34,659 \$33,687 \$349,845 \$44,824 \$66,905 \$40,117 \$36,108	\$26,577 (\$16,323) \$34,651 (\$15,068) \$22,948 \$21,120 (\$28,661) (\$87,736) \$27,132 \$35,760 \$27,019 \$9,602 \$57,020 \$4,752 \$18,166 (\$9,781) \$28,830 \$15,178 \$26,176 \$32,887 (\$284,699) \$23,197 (\$4,114) \$29,221 \$29,125	(\$103) (\$89) \$226 \$6,727	\$112,756 \$147,695 \$228,653 \$272,273 \$315,425 \$414,958 \$568,608 \$607,744 \$638,579 \$674,726 \$732,267 \$45,019 \$116,960 \$150,944 \$200,387 \$234,820 \$268,506 \$611,625 \$656,449 \$723,354 \$763,470 \$799,578	\$232,666 \$216,343 \$250,993 \$235,925 \$258,873 \$279,993 \$251,333 \$163,596 \$190,728 \$226,488 \$253,508 \$263,109 \$322,501 \$340,667 \$330,886 \$359,716 \$374,805 \$401,207 \$444,094 \$156,122 \$179,320 \$175,205 \$204,427 \$233,552

Sales Tax Fund

		Monthly Inc	come/Expense C	omparison			
Month	Beginning	Monthly	Monthly	Journal	Expense	Ending	Difference
	Balance	Receipts	Expenses	Entries	To-Date	Balance	
lanuary	\$804 530	\$107,879	<b>2023</b> \$50,221		\$50,221	\$952,188	\$57,658
January February	\$894,530 \$952,188	\$107,679	\$44,061		\$94,283	\$1,028,251	\$76,063
March	\$1,028,251	\$120,124	\$40,086		\$134,369	\$1,026,231	\$97,817
April	\$1,126,068	\$772	\$36,012		\$170,381	\$1,090,828	(\$35,240)
	\$1,120,000	Φ112	φ30,012		\$170,361	\$1,090,626	(\$35,240)
May June							
July							
August							
-							
September October							
November							
December	Totals	\$366,679	\$170,381	\$0	Change in F	und Balance	\$196,298
			2022				
January	\$627,013	\$163,377	\$30,909		\$30,909	\$759,480	\$132,468
February	\$759,480	\$317,063	\$58,837	(\$13,895)	\$103,641	\$1,003,811	\$244,331
March	\$1,003,811	\$88,146	\$49,420		\$153,061	\$1,042,537	\$38,726
April	\$1,042,537	\$82,880	\$31,769		\$184,830	\$1,093,648	\$51,111
May	\$1,093,648	\$99,649	\$33,852		\$218,682	\$1,159,445	\$65,797
June	\$1,159,445	\$104,350	\$35,401		\$254,083	\$1,228,394	\$68,950
July	\$1,228,394	\$87,397	\$267,165		\$521,248	\$1,048,626	(\$179,768)
August	\$1,048,626	\$144,700	\$126,523		\$647,771	\$1,066,803	\$18,177
September	\$1,066,803	\$225,824	\$126,593		\$774,364	\$1,166,034	\$99,231
October	\$1,166,034	\$90,984	\$102,226	\$500	\$876,090	\$1,155,292	(\$10,741)
November	\$1,155,292	\$108,900	\$192,488		\$1,068,578	\$1,071,704	(\$83,588)
December	\$1,071,704	\$104,447	\$281,621		\$1,350,199	\$894,530	(\$177,174)
	Totals	\$1,617,717	\$1,336,804 2021	(\$13,395)	Change in F	und Balance	\$267,518
January	\$895,883	\$89,675	\$32,623		\$32,623	\$952,935	\$57,052
February	\$952,935	\$94,163	\$43,220	\$10,060	\$65,783	\$1,013,938	\$61,003
March	\$1,013,938	\$134,393	\$45,969	(\$770,000)	\$881,752	\$332,362	(\$681,576)
April	\$332,362	\$240,279	\$33,860	(, ,,,,,,,	\$915,612	\$538,781	\$206,419
May	\$538,781	\$94,529	\$86,023		\$1,001,635	\$547,287	\$8,505
June	\$547,287	\$97,160	\$69,801		\$1,071,436	\$574,646	\$27,359
July	\$574,646	\$95,603	\$72,194		\$1,143,629	\$598,055	\$23,409
August	\$598,055	\$296,075	\$34,174		\$1,177,804	\$859,956	\$261,901
September	\$859,956	\$96,259	\$155,126		\$1,332,930	\$801,088	(\$58,867)
October	\$801,088	\$86,939	\$122,272		\$1,455,202	\$765,756	(\$35,333)
November	\$765,756	\$75,833	\$34,243		\$1,489,445	\$807,346	\$41,590
December	\$807,346	\$108,846	\$289,179		\$1,778,624	\$627,013	(\$180,333)
December	Totals	\$1,509,753	\$1,018,684	(\$759,940)		und Balance	(\$268,871)
lanuar.	<b>MEDE 400</b>	<b>604.047</b>	<b>2020</b>		<b>#04.000</b>	<b>PCAC 444</b>	<b>#EO 070</b>
January	\$595,432	\$81,947	\$31,268 \$31,070		\$31,268	\$646,111	\$50,679
February	\$646,111	\$90,829 \$73,650	\$31,070 \$37,463		\$62,339	\$705,870	\$59,759
March	\$705,870 \$742,066	\$73,659	\$37,463		\$99,802	\$742,066	\$36,196
April	\$742,066	\$77,335 \$90,750	\$82,442		\$182,243	\$736,959	(\$5,106)
May	\$736,959 \$715,646	\$80,750	\$102,063 \$206,200		\$284,307	\$715,646	(\$21,313)
June	\$715,646	\$88,815	\$206,290		\$490,597	\$598,171	(\$117,475)
July	\$598,171	\$85,544	\$33,543		\$524,139	\$650,172	\$52,001
August	\$650,172	\$97,320	\$30,913		\$555,053	\$716,579	\$66,407
September	\$716,579	\$85,215	\$35,990		\$591,043	\$765,804	\$49,225
October	\$765,804	\$87,491	\$37,327		\$628,370	\$815,968	\$50,164
November	\$815,968	\$120	\$41,223		\$669,593	\$774,864	(\$41,104)
December	\$774,864	\$167,287	\$46,268		\$715,861	\$895,883	\$121,019
	Totals	\$1,016,312	\$715,861	\$0.00	Change in F	und Balance	\$300,451

Z:\Admin Report Templates\Budget Balances

# **Monthly Summary**



	Date				
	approved	Estimated			
	or	project cost		Expenses to date	
	agreement	(includes		or Amount earned	
Project	date	engineering)	Funding source	per contract	Notes
11th Road South		\$350,000.00	Sales Tax Fund	\$0.00	Planning Stage
Police Department Bathroom Remodel		\$40,000.00	General Fund	\$32,613.83	Holding check until completion
Tennis Court Parking Area		\$56,000.00	Sales Tax Fund	\$0.00	Project to begin this Summer
8th Street/Elm Street Waterline Replacement		\$250,000.00	Water Revenue/Water Reserve	\$7,525.00	Waiting on KDHE
North 11th Road Mill and Overlay		\$160,657.50	Sales Tax Fund	\$0.00	Hall Brothers Bid Accepted
North 16th Street Mill and Overlay		\$99,740.00	Street and Highway/Sales Tax	\$0.00	Hall Brothers Bid Accepted
ADA Ramps		\$115,000.00	Sales Tax Fund	\$0.00	Out to Bid
Cemetery Kiosk		\$24,000.00	General Fund	\$11,755.87	Approved Shurly Signs Proposal
Manhole Installation - Highway 36		\$200,000.00	Sewer Revenue/Sewer Reserve	\$3,555.00	Planning Stage
Flush Tank Replacement		\$100,000.00	General Fund	\$4,672.50	Jadwin Bid Accepted
CCLIP Pavement Reconstruction 10th St		\$1,700,000.00	Temp Note and KDOT Funding	\$0.00	Planning Stage
Lagoon Improvements		\$4,000,000.00	CDBG/Sewer Reserve/KDHE loan- grant/ARPA funding	\$174,500.00	Planning Stage
Totals		\$6,745,397.50		\$234,622.20	
		Future Pot	ential Projects		
Geometric Improvement: 11th Road and US 36			Access Management		
	F	Projects identif	fied but not funded		<u> </u>
7th Street Corridor		\$3,300,000.00	Searching for funding		
Geometric Improvement: Hwy 77 and US 36		\$672,375.00	KDOT Funding		
Geometric Improvement: 12th Rd and US 36			Access Management		



209 NORTH 8<sup>TH</sup> ST., MARYSVILLE, KS 66508 ◆ PH: (785) 562-5331 FAX: (785) 562-2449

TO:

Governing Body

FROM:

William Ralph

City Inspector

DATE

205 Calhoun St.

RE:

Dangerous/ Unsafe Structure

Upon inspection of the house at 205 Calhoun I found that the roof on this house needs replaced. The soffits around the majority of the house have rotted and are falling off. What is left of the soffits has paint that is peeling. The front porch is missing all of it's asphalt shingles and the wood shingles that are on it are broken up. On the back of the house the shingles have been replaced but the plywood they put down looks like it is lifting and they did not fix the rotted soffits when they roofed it. There are a few places around the house where the grout between the blocks is cracking or missing. Two of the storm windows are missing the glass and the storm doors glass has came out and is broken on the porch. The deck on the back has rotted boards and holes in it. It also has trees growing through it. The water to this property has not been on since December 23, 2019.

My recommendation to council is that this property is a dangerous/unsafe Structure and that it is unfit for human habitation. Attached is the Dangerous Structures checklist and pictures of the property.

William Ralph

City Inspector

William Kaph

#### INSPECTION CHECKLIST AND REPORT

#### DANGEROUS AND UNSAFE STRUCTURES

In accordance with Article 6 of Chapter IV of the City Code of Marysville and K.S.A. 17-4759, the following structure was inspected on the below-stated date.

DATE INSPECTE	ED: May 4, 2023
ADDRESS:	205 Calhoun
LEGAL DESCRIP	The state of the s
NAME OF PROI	THEN OGNACION
TYPE OF STRUC	CTURE: Kegi dentia
The property is f	found to be dangerous and unsafe because of the following conditions.
X	The structure has been damaged by weather, want of repair or other causes so as to become dangerous to life, safety, morals, or general health and welfare of the people of the City of Marysville.
$\times$	The structure fails to provide the necessities to decent living which makes it unfit for human habitation.
,	The structure is vacant and open which makes it definitely attractive to loiterers, vagrants, and children.
	The building has parts which are so attached that they may fall and injure other property or the public.
	The exterior surface of the structure reflects deterioration and constitutes a blighting influence on adjoining property by:
	Broken glass
	Loose shingles, siding, or lumber
	Crumbling bricks or stones  Excessive peeling paint
	Uncleanliness
	Other
	Foundations, exterior walls, exterior doors, basement hatchway, windows or roof are not being kept substantially weathertight ad rodent proof.
	Basement/cellar windows or openings are providing an entry for rodents and are not
	supplied with screens or other devises to effectively prevent their entrance.  Structure constitutes a fire or safety hazard to the property itself and to the public
	safety and general welfare.
	Structure lacks adequate ventilation, sanitary facilities, or inadequate ingress or egress.
	Structure violates health, fire, building or zoning regulations.
	Other:
	1) Mim Resser
	City Inspector




















## **Article 6. Dangerous and Unsafe Structures**

#### 4-601. Purpose.

The governing body has found that there exist within the corporate limits of the city structures which are unfit for human use or habitation because of dilapidation, defects increasing the hazards of fire and accidents, structural defects or other conditions which render such structures unsafe, unsanitary or otherwise inimical to the general welfare of the city, or conditions which provide a general blight upon the neighborhood or surrounding properties. It is hereby deemed necessary by the governing body to require or cause the repair, closing or demolition or removal of such structures as provided in this article.

(K.S.A. 12-1751; Ord. 1717, Sec. 1; Code 2011)

#### 4-602. Definitions.

For the purpose of this article, the following words and terms shall have the following meanings;

- (a) Enforcing officer means the City Inspector or his or her authorized representative.
- (b) <u>Structure</u> shall include any building, wall, superstructure or other structure which requires location on the ground, or is attached to something having a location on the ground.

(K.S.A. 12-1750; Ord. 1717, Sec. 2; Code 2011)

#### 4-603. Enforcing officer; duties.

The enforcing officer is hereby authorized to exercise such powers as may be necessary to carry out the purposes of this article, including the following:

- (a) Inspect any structure which appears to be unsafe, dangerous or unfit for human habitation.
- (b) Have authority to enter upon premises at reasonable hours for the purpose of making such inspections. Entry shall be made so as to cause the least possible inconvenience to any person in possession of the structure. If entry is denied, the enforcing officer may seek an order for this purpose from a court of competent jurisdiction;
- (c) Report all structures which he or she believes to be dangerous, unsafe or unfit for human habitation to the governing body;
  - (d) Receive petitions as provided in this article.

(Ord. 1717, Sec. 3; Code 2011)

#### 4-604. Procedure petition.

Whenever a petition is filed with the enforcing officer by at least five residents charging that any structure is dangerous, unsafe or unfit for human habitation, or whenever it appears to the enforcing officer on his or her own motion that any structure is dangerous, unsafe or unfit for human habitation, he or she shall, if his or her preliminary investigation discloses a basis for such charges, report such findings to the governing body.

(Ord. 1717, Sec. 4; Code 2011)

#### 4-605. Same; notice.

The governing body upon receiving a report as provided in section 4-604 shall by resolution fix a time and place at which the owner, the owner's agent, any lienholder of records and any occupant of the structure may appear and show cause why the structure should not be condemned and ordered repaired or demolished.

(K.S.A. 12-1752; Ord. 1717, Sec. 5; Code 2011)

#### 4-606. Same; publication.

- (a) The resolution shall be published once each week for two consecutive weeks on the same day of each week. At least 30 days shall elapse between the last publication and the date set for the hearing.
- (b) A copy of the resolution shall be mailed by certified mail within three days after its first publication to each owner, agent, lienholder and occupant at the last known place of residence and shall be marked "deliver to addressee only".

(K.S.A. 12-1752; Ord. 1717, Sec. 6; Code 2011)

## 4-607. Same; hearing, order.

If, after notice and hearing, the governing body determines that the structure under consideration is dangerous, unsafe or unfit for human use or habitation, it shall state in writing its findings of fact in support of such determination and shall cause the resolution to be published once in the official city newspaper and a copy mailed to the owners, agents, lienholders of record and occupants in the same manner provided for the notice of hearing. The resolution shall fix a reasonable time within which the repair or removal of such structure shall be commenced and a statement that if the owner of such structure fails to commence the repair or removal of such structure within the time stated or fails to diligently prosecute the same until the work is completed, the governing body will cause the structure to be repaired or razed and removed.

(Ord. 1717, Sec. 7; Code 2011; Code 2020)

## 4-608. Duty of owner.

Whenever any structure within the city shall be found to be dangerous, unsafe or unfit for human use or habitation, it shall be the duty and obligation of the owner of the property to render the same secure and safe or to remove the same.

(Ord. 1717, Sec. 8; Code 2011)

#### 4-609. Same; failure to comply.

- (a) If, within the time specified in the order, the owner fails to comply with the order to repair, alter, improve or vacate the structure, the enforcing officer may cause the structure to be repaired, altered, improved, or to be vacated and closed.
- (b) If, within the time specified in the order, the owner fails to comply with the order to remove or demolish the structure, the enforcing officer may cause the structure to be removed and demolished.

(Ord. 1717, Sec. 9; Code 2011)

#### 4-610. Same; make site safe.

Upon removal of any structure, the owner shall fill any basement or other excavation located upon the premises and take any other action necessary to leave the premises in a safe condition. If the owner fails to take such action, the enforcing officer may proceed to make the site safe.

(Ord. 1717, Sec. 10; Code 2011)

#### 4-611. Assessment of costs.

- (a) The cost to the city of any repairs, alterations, improvements, vacating, removal or demolition by the enforcing officer, including making the site safe, shall be reported to the city clerk.
- (b) The city shall give notice to the owner of the structure by restricted mail of the cost of removing the structure and making the premises safe and secure. The notice shall also state that payment of the cost is due and payable within 30 days following receipt of the notice.
- (c) If the costs remain unpaid after 30 days following receipt of notice, the city clerk may sell any salvage from the structure and apply the proceeds or any necessary portion thereof to pay the cost of removing the structure and making the site safe. Any proceeds in excess of that required to recover the costs shall be paid to the owner of the premises upon which the structure was located.
- (d) If the proceeds of the sale of salvage or from the proceeds of any insurance policy in which the city has created a lien pursuant to K.S.A. 40-3901, et seq., and amendments thereto, are insufficient to recover the above stated costs, or if there is not salvage, the balance shall be collected in the manner provided by K.S.A. 12-1,115, and amendments thereto, or shall be assessed as special assessments against the lot or parcel of land on which the structure was located and the city clerk, at the time of certifying other city taxes, shall certify the unpaid portion of the costs to the county clerk and who shall extend the same on the tax rolls of the county against such lot or parcel of land and it shall be collected by the county treasurer and paid to the city as other city taxes are collected and paid. The city may pursue collection both by levying a special assessment and in the manner provided by K.S.A. 12-1,115, and amendments thereto, but only until the full cost and applicable interest has been paid in full.
- (e) If there is no salvage material, or if the moneys received from the sale of salvage or from the proceeds of any insurance policy in which the city has created a lien pursuant to K.S.A. 40-3901, et seq., and amendments thereto, are insufficient to pay the costs of the work and the costs of providing notice, such costs or any portion thereof in excess of that received from the sale of salvage or any insurance proceeds may be financed, until the costs are paid, out of the general fund or by the issuance of no-fund warrants.

(K.S.A. 12-1755; Ord. 1717, Sec. 11; Code 2011)

#### 4-612. Immediate hazard.

When in the opinion of the governing body any structure is in such condition as to constitute an immediate hazard requiring immediate action to protect the public, the governing body may direct the enforcing officer to erect barricades or cause the property to be vacated, taken down, repaired, shored or otherwise made safe without delay. Such action may be taken without prior notice to or hearing of the owners, agents, lienholders and occupants. The cost of any action under this section shall be assessed against the property as provided in section 4-611.

(K.S.A. 12-1756; Ord. 1717, Sec. 12; Code 2011)

#### 4-613. Appeals from order.

Any person affected by an order issued by the governing body under this article may, within 30 days following service of the order, petition the district court of the county in which the structure is located for an injunction restraining the enforcing officer from carrying out the provisions of the order pending final disposition of the case.

(Ord. 1717, Sec. 13; Code 2011)

#### 4-614. Scope of article.

Nothing in this article shall be construed to abrogate or impair the powers of the courts or of any department of the city to enforce any provisions of its charter or its ordinances or regulations, nor to prevent or punish violations thereof; and the powers conferred by this article shall be in addition to and supplemental to the powers conferred by the constitution, any other law or ordinance. Nothing in this article shall be construed to impair or limit in any way the power of the city to define and declare nuisances and to cause their removal or abatement by summary proceedings or otherwise or to exercise those powers granted specifically by K.S.A. 12-1750:1756.

(Ord. 1717, Sec. 14; Code 2011)



4/28/2023

To Mayor Jason Barnes:

The Marysville Public Library Board would like to add a member.

Dixie Talbot, Marysville, KS, will replace Bryan Kracht. Bryan's last meeting was April 26, 2023. We'd like Dixie's first meeting to be Wednesday, May 24, 2023.

Please let me know if you have any questions.

Thank you.

Mandy Cook

Marysville Public Library Director on the behalf of the Library Board