AGENDA REGULAR MEETING January 11, 2021 7:00 p.m.

CALL TO ORDER PLEDGE OF ALLEGIANCE ROLL CALL

1.	APPROVAL OF MINUTES-Regular Meeting: December 28, 2020	Pages 02-05
2.	PUBLIC COMMENTS Due to the current restrictions with the COVID-19 the public is not attending our re restrictions are lifted, we will go back to our previous requirements for public comm	
3.	 BUSINESS AND DISCUSSION ITEMS 1. Ord 1894 – Mask Mandate 2. Marysville Chamber & Main Street Agreement 	Pages 06-11 Pages 12-14
4.	NOTICES AND HEARINGS 1. Condemnation Hearing – 1205 Carolina (Mlnarik)	Pages 15-42
5.	 CONSENT AGENDA 1. Clerks Report – Dec. 2020 2. Revenue / Expense Report – Dec. 2020 3. Municipal Judge's Report – Dec. 2020 	Pages 43-45 Pages 46-47 Pages 48-51
6.	PRESENTATION OF APPROPRIATIONS ORDINANCE NO. 3739	Pages 52-54
7.	STAFF REPORTS 1. City Administrator a. Parks/Cemetery Mowers b. Parks/Cemetery Vehicle c. Police Vehicle d. Building Inspector Vehicle e. Financials/Project Costs	Pages 55-56 Pages 57-61 Pages 62-66 Pages 67-71 Pages 72-80 Pages 81-88

8. STANDING COMMITTEE REPORTS

- a. Street
- b. Water & Wastewater Treatment
- c. Parks & Recreation
- d. Cemetery & Airport
- e. Police & Fire
- f. Administration & Finance

9. APPOINTMENTS & WAGE DETERMINATIONS

Library Board – Anthony Ring resigned, and the board would like to replace his with Brandon Wagner. His term will end April 30, 2023.

Convention & Tourism – Chairman, Mandy Cook; Vice-Chairman, Maureen Crist for 2021.

10. CITY ATTORNEY-

11. ROUNDTABLE DISCUSSION

ADJOURNMENT

Regular Meeting City Hall, Marysville, Kansas-December 28, 2020

Members of the Governing Body of the City of Marysville were called to order in regular session at 7:00 p.m. on the date and place noted above with Mayor Barnes in the chair. City Administrator St. John, City Attorney McNish and City Clerk Holle were also present.

After the Pledge of Allegiance, roll call was answered by the following council members: Pippia, Frye, Schroller, Hughes, Price, Behrens and Throm. A quorum was present.

The minutes from the December 14th regular meeting were presented for approval. CM Throm moved, CM Frye seconded to approve the minutes as presented. Motion carried by 7-0 voice vote.

PUBLIC COMMENTS:

BUSINESS AND DISCUSSION ITEMS:

- 1. USD 364 BALL PARK AND POOL AGREEMENT. The agreement between USD 364 and the City for the school to use of the swimming pool, Lakeview, and Feldhausen Field ballparks in exchange for the City's recreation programs' use of the school facilities was presented for discussion. The current agreement expired June 30, 2020. The new recreation company's name and or their successor was updated into the agreement. The expiration date of the new agreement will be June 30, 2022. CM Behrens moved to approve the agreement with these changes, CM Throm seconded. Motion carried 6-1, CM Pippia voted no.
- 2. AIRPORT HANGAR LEASES. The current airport hangar lease agreement was presented to Council for discussion. These agreements are in effect from April 1, 2019 thru March 2022. The condition of the hangars was discussed. The governing body also discussed what was stored in the hangars besides airplanes. CM Behrens moved to have the Cemetery and Airport Committee explore the option to have only planes stored in hangers and requiring more maintenance of the hangars. CM Throm seconded. Motion carried 7-0.
- **3. USE PERMITED UPON REVIEW.** The Planning Commission met December 10 for a Use Permitted Upon Review hearing. Trent and Mandy Becker asked to add a daycare facility for 6 or more persons to their Lighthouse business. The Planning Commission approved the request to add a daycare facility at 1189 Highway 77.

NOTICES AND HEARINGS:

1. **BUDGET HEARING.** A budget hearing was conducted at 7:25 p.m. The amendment changes the 2020 expenditures in the Swim Pool Sales Tax Fund to \$3,096,373 and the Bond and Interest expenditures to \$259,591. CM Throm moved to approve the budget amendments, CM Pippia seconded. Motion passed unanimously.

CONSENT AGENDA. The Consent Agenda was presented for consideration. CM Throm moved, CM Behrens seconded to approve the Consent Agenda. Motion carried unanimously. The Consent Agenda consisted of the following:

- 1. Convention and Tourism request \$1,755 full page advertisement.in Highway 36 Association Publication. This ad will be shared with Chamber/Main Street and the Museums. C & T's share should not exceed \$800.
- 2. CMB 2021 License-Dollar General.
- **3.** Renew the maintenance and support agreement for AWOS at the Municipal Airport with DBT Transportation Services for two years for \$1,100 annually. The contract is from January 1, 2021 through December 31, 2022.

APPROPRIATIONS ORDINANCE NO. 3738

- Claims against the funds of the City were submitted for Council consideration as follows: General Fund, \$149,882.10; Water Revenue Fund, \$58,422.54; Sewage Revenue Fund, \$67,671.86; Street & Highway Fund, \$1,571.78; Industrial, \$2,500.00; Library Revolving, \$11,699.26; Koester Block Maintenance, \$116.24; Employee Benefit Fund, \$15,933.59; Transient Guest Tax, \$142.87; Municipal Equipment Reserve, \$5,149.50; Capital Improvements, \$13,140.47; Sales Tax Improvements, \$46,139.28; making a total of \$372,369.49.
- 2. An appropriations ordinance was introduced and considered to honor claims against the funds of the City as audited by the Finance Committee. CM Throm moved, CM Behrens seconded to approve the appropriations ordinance totaling \$372,369.49. Motion to approve the appropriations ordinance carried by 7-0 roll call vote. City Clerk Holle assigned Ordinance No. 3738.

STAFF REPORTS:

CITY ADMINISTRATOR:

- 1. AUTO READ ANTENNAS FOR WATER METERS. CA St. John reported the auto read antennas for the water system have been delivered. CA St. John is working with Haug Communications to get them installed on the water towers at 17th Street and Prairie Lane. Blue Valley Technologies has internet available at 17th Street and is working on the tower at Prairie Lane.
- 2. HIGHLIGHTS VS MONTHLY STAFF REPORTS. The council discussed the benefits of monthly staff reports vs weekly highlights. Consensus of council was to try monthly staff reports to replace weekly highlights.
- **3. TRUCK #571-INSPECTOR.** CA St. John reported truck #571 the Ford F-150 was taken to the Ford mechanic and reported to have engine failure. The cost to replace the engine is approximately \$14,000. Options for replacement with a new or used truck are being researched.

STANDING COMMITTEE REPORTS:

STREET:

- 1. AIRPORT ROAD. The encroaching equipment and supplies along airport road were discussed. Landoll Corporation stores iron, pallets, and parts next to their property along this street. It is difficult to navigate around some of the objects in the street and would be very difficult to plow snow. This is a safety issue, and the line of site is also difficult. CM Price suggested the City paint a line at the curb line to establish a clear boundary. CA St. John will talk with Landoll Corporation.
- 2. S 11TH ROAD, S 12TH ROAD AND KEYSTONE ROAD. CM Throm suggested the City start digging out the asphalt at the large potholes and road failures near Keating Drive and Keystone Road. The asphalt does not hold. He would like to try replacing those sections with rock. CM Throm said the limestone base along these 3 roads seep moisture into the asphalt causing failures. Different types of road surfaces were discussed. The governing body would like to see a traffic count on these roads.
- 3. 12th AND SPRING STREET. CM Frye asked if the street project near the high school was still on our project list. CA St. John said it is on the list for 2021 and he will show an add-on bid to the school district if they would like to replace their angle parking at the same time. The last time CA St. John discussed it with the school district they were not interested.
- 4. ALLEY APPROACH OFF S 12TH STREET BETWEEN ELM & WALNUT. CM Frye said the City had fixed a water leak in that alley a couple of years ago and the City had put rock on the alley approach. The citizens near there wondered if the rock would be replaced with concrete. CA St. John said it was also on the project list.

WATER & WASTEWATER:

1. WATER METER PITS. CM Throm asked how far behind the Water Department was on installing meter pits that have been paid for and or requested. The city is several years behind.

PARKS & RECREATION:

 LAKEVIEW AND FELDHAUSEN FIELD. CM Price and CM Throm walked through the facilities at Lakeview Complex and Feldhausen Field. They said there are several updates that need to be made to the facilities and encouraged councilmembers to walk through the facilities. Some of the old inventory will be purged and some will be replaced. CM Price said the existing chalk and paint should be sold to Marshall County Sports and Recreation LLC. CM Price moved, CM Throm seconded to have the Parks and Recreation Committee meet and take pictures with recommendations for necessary updates at the facilities. Motion passed unanimously.

CEMETERY & AIRPORT:

POLICE & FIRE:

Regular Meeting December 28, 2020 Page **4** of **4**

1. FIRE STATION CONSTRUCTION. Inline Construction has started preliminary groundwork at the new fire station site.

ADMINISTRATION & FINANCE:

- 1. **OPENING MEETINGS TO PUBLIC.** CM Throm asked when the City Council meetings would be opened up to the public. CA St. John said when the Council could be seated at the horseshoe again.
- 2. CONDEMNATION ON N 10TH STREET. CM Throm asked if the City could recover costs for demolition of a condemned property. City Attorney McNish said the demolition cost becomes a special assessment and there is not much hope of recovery if the property goes to sheriff's auction.
- **3. CONDEMNATION OF PROPERTY AT 1205 CAROLINA.** City Attorney McNish said there will be a public hearing at the next Council Meeting about the condemnation and clean-up of the property at 1205 Carolina.

APPOINTMENTS:

EXECUTIVE SESSION: At 8:25 p.m. CM Throm moved, CM Pippia seconded to recess in executive session to discuss possible acquisition of real estate pursuant to the acquisition of real estate exception K.S.A. 75-4319 (b) (6). This session will include the mayor, city council, the city administrator, and the city attorney. The open meeting will resume in the city council chamber at 8:40 p.m. Motion carried unanimously. At 8:40 p.m. council reconvened. Mayor Barnes reported no action was taken during the executive session and the regular session was continuing.

ROUND TABLE DISCUSSION:

- 1. HAPPY NEW YEAR.
- 2. AWESOME CHRISTMAS LIGHTS AROUND TOWN THIS YEAR.
- 3. HOPING FOR A BETTER YEAR IN 2021.
- 4. DALE RICHARDSON RETIRED DECEMBER 25 AFTER 22 YEARS OF SERVICE.

There being no further business, at 8:43 p.m. CM Frye moved to adjourn, CM Pippia seconded. Motion carried unanimously.

Cindy Holle City Clerk





To: Governing Body

From: Austin St. John, City Administrator

RE: Mask Ordinance 1894

The existing mask ordinance is scheduled to expire on January 17th. We were asked to bring the ordinance back for consideration on whether to extend it or not. For reference, the City of Manhattan, where we copied the ordinance from, has extended their mask mandate until April 1st.

The question to the governing body is if we should let the mask ordinance expire or extend it for an amount of time and come back to reevaluate if necessary. Something to consider would be the rate at which vaccines are being given out. I have included the Kansas Department of Health and Environment's (KDHE) expected vaccine distribution (Updated 12/16/2020).

If the governing body were to extend the ordinance to April 1st, that would get us into the "Increased Availability" stage of what KDHE expects our distribution of vaccines would. We would reevaluate our position at the March 22nd council meeting.

ORDINANCE NO. 1894

AN ORDINANCE CREATING NEW SECTONS 11-212, 11-213 AND 11-214 REQUIRING INDIVIDUALS TO WEAR MASKS OR OTHER FACE COVERINGS IN CERTAIN CIRCUMSTANCES; REQUIRING BUSINESSES AND ORGANIZATIONS TO REQUIRE ALL EMPLOYEES, CUSTOMERS, VISITORS, MEMBERS, OR MEMBERS OF THE PUBLIC TO WEAR A MASK OR OTHER FACE COVERING IN CERTAIN CIRCUMSTANCES; AND ESTABLISHING PENALTIES THEREFORE.

WHEREAS, the governing body of the City of Marysville prioritizes the protection of the health, safety, welfare and economic well-being of residents and visitors of the City of Marysville; and,

WHEREAS, the City of Marysville is facing a crisis with the pandemic and public health emergency of COVID-19, resulting in illness, quarantines, school closures, and temporary closure of businesses resulting in lost wages and financial hardship; and,

WHEREAS, the United States Department of Health and Human Services declared a public health emergency for COVID-19 beginning January 27, 2020; and,

WHEREAS, the World Health Organization declared a pandemic on March 11, 2020; and,

WHEREAS, a State of Disaster Emergency was proclaimed for the State of Kansas on March 12, 2020;

and,

WHEREAS, this worrying trend of increased COVID-19 spread is a danger to the health and safety of residents and visitors to the City of Marysville, and also presents a serious threat to reopening and reviving the City's economy; and,

WHEREAS, wearing a mask in public is the easiest and most effective way to protect each other to prevent COVID-19 spread and to help support local businesses, schools and at risk population; and,

WHEREAS, wearing a mask in public is not only safe and easy, it is necessary to avoid more restrictive local measures that could involve closing higher education institutions, K-12 schools, businesses, organized youth sports, and other important activities; and,

WHEREAS, for the aforementioned and other reasons, the governing body of the City of Marysville is acting pursuant to its constitutional home rule authority to provide for the health, safety, welfare and economic well-being of residents and visitors of the City of Marysville, by requiring that masks or other face coverings be worn as described in this ordinance.

BE IT ORDAINED BY THE GOVERNING BODY OF THE CITY OF MARYSVILLE, KANSAS:

Section 1. That Section 11-212 of the <u>Code of Ordinances</u> of the City of Marysville, Kansas,

67

is hereby created to read as follows:

Sec. 11-212. Mask or other face coverings

(a) Definitions. The following words, terms, and phrases, when used in this section, shall have the meanings ascribed to them in this subsection.

(1) "Mask or other face covering" means a covering of the nose and mouth that is secured to the head with ties, straps, or loops over the ears or is simply wrapped around the lower face. A mask or other face covering can be made of a variety of synthetic and natural fabrics, including cotton, silk, or linen. Ideally, a mask or other face covering has two or more layers. A mask or other face covering may be factory-made, sewn by hand, or can be improvised from household items such as scarfs, bandanas, t-shirts, sweatshirts, or towels.

(2) "Public space" means any indoor or outdoor space or area that is open to the public; this does not include private residential property or private offices or workspaces that are not open to customers or public visitors.

- (b) All persons in the city shall cover their mouths and noses with masks or other face coverings when they are in the following situations:
 - (1) Inside, or in line to enter, any indoor public space;
 - (2) Obtaining services from the healthcare sector in settings, including but not limited to, a hospital, pharmacy, medical clinic, laboratory, physician or dental office, veterinary clinic, or blood bank, unless directed otherwise by an employee thereof or a health care provider;
 - (3) Waiting for or riding on public transportation or while in a taxi, private car service, or ride-sharing vehicle; or,
 - (4) While outdoors in public spaces and unable to maintain a 6-foot distance between individuals (not including individuals who reside together) with only infrequent or incidental moments of closer proximity.
- (c) The persons responsible for all businesses or organizations in the city must require all employees, customers, visitors, members, or members of the public to wear a mask or other face covering as follows:
 - (1) Employees, when working in any space visited by customers or members of the public, where distancing of six feet at all times is not possible;
 - (2) Employees, when working in any space where food is prepared or packaged for sale or distribution to others;
 - (3) Employees, when working in or walking through common areas, such as hallways, stairways, elevators, and parking facilities;

- (4) Customers, members, visitors, or members of the public, when in a facility managed by the business or organization; or
- (5) Employees, when in any room or enclosed area where other people (except for individuals who reside together) are present and are unable to maintain a 6foot distance except for infrequent or incidental moments of closer proximity.
- (d) The following individuals are exempt from wearing masks or other face coverings in the situations described in subsections (a) and (b):
 - (1) Persons age five years or under—children age two years and under in particular should not wear a face covering because of the risk of suffocation;(2) Persons with a medical condition, mental health condition, or disability that prevents wearing a face covering—this includes persons with a medical condition for whom wearing a face covering could obstruct breathing or who are unconscious, incapacitated, or otherwise unable to remove a face covering without assistance;
 - (3) Persons who are deaf or hard of hearing, or communicating with a person who is deaf or hard of hearing, where the ability to see the mouth is essential for communication;
 - (4) Persons for whom wearing a face covering would create a risk to the person related to their work, as determined by local, state, or federal regulators or workplace safety guidelines;
 - (5) Persons who are obtaining a service involving the nose or face for which temporary removal of the face covering is necessary to perform the service;
 - (6) Persons who are seated at a restaurant or other establishment that offers food or beverage service, while they are eating or drinking, provided they maintain a 6-foot distance between individuals (not including individuals who reside together or are seated together) with only infrequent or incidental moments of closer proximity;
 - (7) Athletes who are engaged in an organized sports activity that allows athletes to maintain a 6-foot distance from others with only infrequent or incidental moments of closer proximity;
 - (8) Persons who are engaged in an activity that a professional or recreational association, regulatory entity, medical association, or other public-healthoriented entity has determined cannot be safely conducted while wearing a mask or other face covering;
 - (9) Persons engaged in a court-related proceeding held or managed by the Kansas Judiciary; and,
 - (10) Persons engaged in any lawful activity during which wearing a mask or other face covering is prohibited by law.

(e) USD 364 shall be exempt from this ordinance as they are governed by Kansas State High School Activities Association.

11-213. Penalty for Violating 11-212

A violation of any provision of Section 11-212 shall be punished as follows:

- (1) A person found in violation of 11-212 shall be punished with a fine of \$20.
- (2) A business found in violation of 11-212 shall be punished with a fine of \$50.

No court costs shall be assessed as a result of conviction.

The person responsible for any business or organization that does not comply with Section 22-71(b) includes a sole proprietor, or any officer, partner, member, manager, director, or other supervisor for the business or organization, who may be held jointly and severally responsible for such violation with respect to any enforcement of the violation.

11-214 Mask or other face coverings; effective term.

The provisions of Section 11-212 through Section 11-213 of the city code shall be in effect until 11:59 p.m. on January 17, 2021.

Section 2 Effective Date. This ordinance shall take effect upon publication in the official city newspaper.

PASSED BY THE GOVERNING BODY OF THE CITY OF MARYSVILLE, KANSAS, THIS 13th DAY OF NOVEMBER 2020.

Jason Barnes, Mayor

ATTEST:

Lucinda Holle, City Clerk

Expected Vaccine Availability Status to Population Group

Population Group	Very Limited Availability (Winter)	Limited Availability (Late Winter)	Increased Availability (Spring)	Generally Available (Summer)
Health Care Personnel				
Long Term Care Facility Staff				
Long Term Care Residents				
EMS/Frontline Public Health Workers				
First Responders				
Includes some public facing workers in essential and critical infrastructure				
Teachers, school staff, child-care workers				
Individuals at high risk for adverse health consequences	-			
All other adults				
Children				

Information and groups may be updated based upon federal guidance.



Agreement Marysville Chamber & Main Street/City of Marysville

AGREEMENT

THIS AGREEMENT is made and entered into by and between the City of Marysville, State of Kansas, hereinafter referred as "City", and the Marysville Chamber & Main Street, a non-profit organization, referred as "Chamber & Main Street". This agreement is effective January 11, 2021 and will expire December 31, 2021, with the option to renew with 60 days written notice.

WHEREAS, the City desires that the Chamber & Main Street will promote, encourage and develop tourism and conventions by managing a Visitors Center in the best interest of the City.

NOW, THEREFORE, in consideration of the premises and covenants herein, the City and Chamber & Main Street do hereby agree as follows:

- 1. The Chamber & Main Street is engaged as an independent contractor and is not an officer, agent or employee of the City.
- 2. The Chamber & Main Street will perform the following duties.
 - a. Manage a building, including:
 - i. Greet visitors and group tours.
 - ii.Keep brochure racks updated-local brochures as well as brochures from other areas.
 - iii. Manage Marysville merchandise for sale.
 - b. Collaborate with the City of Marysville Convention & Tourism Committee to:
 - i. Promote local attractions and events.
 - ii.Coordinate group tours.
 - c. Post current information on websites managed by the Marysville Chamber & Main Street and provide links to websites sponsored by the City of Marysville and/or City of Marysville Convention and Tourism Committee.
 - d. Promote and host community events
 - i. Mother's Day Market
 - 1. Chicken Barbecue benefits the Koester House Museum
 - ii.Big Blue River Days
 - 1. Brings thousands of people to downtown promoting local businesses.
 - iii. Pony Express Gravel Dash
 - 1. Targets a demographic that brings diversity to Marysville and helping promote local restaurants and hotels
 - e. An advocate for local businesses
 - f. Oversee the economic vitality and design of our historic downtown
- 3. The City will make quarterly payments of FIVE THOUSAND DOLLARS (\$5,000.00) to the Chamber & Main Street. On the first business day after approval of the appropriations ordinance beginning January 2021, the City shall make said payment to the Chamber & Main Street.
- 4. It is understood and agreed that either party may terminate this agreement by giving to the other party sixty (60) days notice in writing of said termination.

Agreement

Marysville Chamber & Main Street/City of Marysville

- 5. The Chamber & Main Street will be open 4 hours a day at the Director's discretion Monday through Friday. The other 4 hours a day will be used visiting with local businesses. When the Director is not present for the other 4 hours the visitors will have access to their cell or a QR Code provided by Chamber & Main Street.
- 6. Chamber & Main Street will be closed on Saturday & Sunday. Visitors will have access to a QR Code and Directors Cell.
- 7. It is essential that the Chamber & Main Street personnel and board members, the Convention & Tourism Committee and the Director of Convention and Tourism coordinate efforts to promote tourism for the City.
- 8. The City will be kept informed on upcoming Chamber & Main Street events and will be encouraged to participate.
- 9. The City will be kept informed on the use of the downtown speakers for Chamber & Main Street events. If another party wants to use the speakers they are to fill out a form through The City.
- 10. Force Majeure Clause. Neither party will be liable for failure or delay to perform obligations under this Agreement, which have become practicably impossible because of circumstances beyond the reasonable control of the applicable party. In the Unforeseeable event of a future "act of God", both parties will come together in a mutual agreement if either party is unable to perform obligations under this agreement which would become practicably impossible. Such circumstances include without limitations natural disasters or act of God, acts of terrorism, war, breakdown fo communication facilities, breakdown of web host, breakdown of internet servie provider, natural catastrophes, govermental acts or omissions, epidemics, quarantines, or nation or regional emergencies. Written notice of a party's failure or delay in performance due to force majeure must be given to the other party no later than five (5) business days following the force majeure event commencing, which notice shall describe the force majeure event and the actions taken to minimize the impact thereof. The parties hereby agree, when feasible, not to cancel but reschedule obligations outlined in the contract as soon as practicable after the force majeure condition ceases to exist.

Dated this _____ day of January 11, 2021.

JASON BARNES Mayor

ATTEST:

Agreement Marysville Chamber & Main Street/City of Marysville

CINDY HOLLE City Clerk

(Seal)

Agreed to and accepted this _____ day of _____, 2021

MARYSVILLE CHAMBER & MAIN STREET

President

Executive Director

PROPERTY ADDRESS:	1205 Carolina Street Marysville, KS 66508
OWNER OF RECORD:	Walter G. Mlnarik
CONTRACT PURCHASER:	None of Record
LIENHOLDER:	None of Record
OCCUPANT:	None; not habitable
TAXES:	Delinquent Property Taxes and Interest \$12,356.72 As of January 6, 2021
SERVICE:	No services are being provided to the structure
CRIMINAL PROCEEDINGS:	Marysville Municipal Court Case 19 MC 09 Criminal Proceedings terminate; probation revoked. Owner/defendant refused, neglected or declined to clean-up property. Municipal Court jurisdiction limited Municipal Court cannot appropriate money to clean-up property

INSPECTION CHECKLIST AND REPORT

DANGEROUS AND UNSAFE STRUCTURES

In accordance with Article 5 of Chapter IV of the City Code of Marysville and K.S.A. 17-4759, the following structure was inspected on the below-stated date.

DATE INSPECTED:	Dec 10, 2020
ADDRESS:	1205 Caroling St. Marvsville KS 66508
LEGAL DESCRIPTION:	Rimotto, Block 102, Lot 3 & E 1/2-4
NAME OF PROPERTY OWNER:	Walter G. MLNarik
TYPE OF STRUCTURE:	Wood Frame Residential

The property is found to be dangerous and unsafe because of the following conditions.

The structure has been damaged by weather, want of repair or other causes so as to become dangerous to life, safety, morals, or general health and welfare of the people of the City of Marysville. Back porch has no siding and aminals can get under The structure fails to provide the necessities to decent living which makes it unfit for Porch human habitation. No Water or electricity

The structure is vacant and open which makes it definitely attractive to loiterers, vagrants, and children. No water or electricity

The building has parts which are so attached that they may fall and injure other property or the public.

The exterior surface of the structure reflects deterioration and constitutes a blighting influence on adjoining property by:

General Broken glass

Loose shingles, (siding) or lumber

Crumbling bricks or stones) Limestone basement walls

L Excessive peeling paint

/_Uncleanliness

Other

Foundations, exterior walls, exterior doors, basement hatchway, windows or roof are not being kept substantially weathertight ad rodent proof.

Basement/cellar windows or openings are providing an entry for rodents and are not supplied with screens or other devises to effectively prevent their entrance.

Structure constitutes a fire or safety hazard to the property itself and to the public safety and general welfare.

Structure lacks adequate ventilation, sanitary facilities, or inadequate ingress or egress.


Structure violates health, fire, building or zoning regulations.


Other:

William Ral

City Inspector


16






Southwest corner of the house. Morter is missing between limestone block

Paint peclins on North side of house and under eaves




East side of house. Driveway is full of Miscellaneous item to make it when you can not walk up to h house.

Picture of motor shows there is no electrical at the property



Broken Window on east side of house

Broken Window and Missing siding north side of house




Looking in window on East side of house, House is full of miscellandous items. I don't even think you could set inside the window,




1

Looking in the Basement window. Looks like bounds slid in the window



Siding missing on the garage.

cistern lid open where kids could fall in



miscellaneous Items Scattered accoross South porch and Yard

> Siding missing on garage

2019 Kansas Statutes

12-1750. Unsafe or dangerous structures; abandoned property; commercial real estate; definitions. As used in this act:

(a) "Structure" means any building, wall or other structure.

(b) "Enforcing officer" means the building inspector or other officer designated by ordinance and charged with the administration of the provisions of this act.

(c) "Abandoned property" means:

(1) Any residential real estate for which taxes are delinquent for the preceding two years and which has been unoccupied continuously by persons legally in possession for the preceding 90 days; or

(2) commercial real estate for which the taxes are delinquent for the preceding two years and which has a blighting influence on surrounding properties. "Commercial real estate" means any real estate for which the present use is other than one to four residential units or for agricultural purposes.

(d) "Blighting influence" means conditions in such structure which are dangerous or injurious to the health, safety or morals of the occupants of such buildings or other residents of the municipality or which have an adverse impact on properties in the area. Such conditions may include, but are not limited to, the following: Defects increasing the hazards of fire, accident, or other calamities; air pollution; light or sanitary facilities; dilapidation; disrepair; structural defects; uncleanliness; dead and dying trees, limbs or other unsightly natural growth or unsightly appearances that constitute a blight to adjoining property, the neighborhood or the city; walls, sidings or exteriors of a quality and appearance not commensurate with the character of the properties in the neighborhood; unsightly stored or parked material, equipment, supplies, machinery, trucks or automobiles or parts thereof; vermin infestation; inadequate drainage; or any violation of health, fire, building or zoning regulations.

(e) "Organization" means any nonprofit corporation organized under the laws of this state and which has among its purposes the improvement of housing.

(f) "Rehabilitation" means the process of improving the property into compliance with applicable fire, housing and building codes.

(g) "Parties in interest" means any owner or owners of record, judgment creditor, tax purchaser or other party having any legal or equitable title or interest in the property.

(h) "Last known address" includes the address where the property is located, or the address as listed in the tax records.

History: L. 1961, ch. 74, § 1; L. 1994, ch. 242, § 1; L. 2003, ch. 90, § 1; L. 2010, ch. 116, § 26; L. 2012, ch. 126, § 4; July 1.

I have included two properties to be set for hearing. The resolution must be published one time for 2 consecutive weeks. The first publication will be January 14, 2021, if we are able to get the publication to the Marysville Advocate before its deadline. Please insert a resolution number into the draft resolution.

The hearing date must be set not earlier than 30 days after the first publication. Looking at my calendar, the earliest hearing date will be Monday, February 22, 2021.

After publication, we will need to send a copy of the resolution to the property owner by certified mail within 3 days after the first publication.

I will send you a notice of hearing to be included with the copy of the resolution to be mailed to the property owner. Please note personal service by law enforcement will work so long as the officer signs a return to document that the owner received notice.

Form KS7 // /
IN THE MUNICIPAL COURT
OF Mary sulle, KANSAS
STATE OF KANSAS OF CITY OF Mary Sulle
vs.
Walter G Minarik Defendant
FIRST APPEARANCE/ARRAIGNMENT JOURNAL ENTRY District Court Felony or Misdemeanor or Municipal Court Case No
HEARING: This matter came on for hearing on <u>BenchTrig</u> .
Defendant appears in person in custody; on bond; pursuant to summons or notice to appear.
FIRST APPEARANCE/ARRAIGNMENT: The court reads the charges or explains the substance of the charges and applicable penalties to defendant and informs defendant of all constitutional and statutory rights at all stages of the proceedings including the right to counsel, to trial and all matters pertaining to trial, the burden upon the prosecution to prove guilt beyond a reasonable doubt, and of the available pleas. Defendant states that he/she understands the charges and penalties.
COUNSEL (requested/appointed/appointment denied/waived/or privately retained):
 The defendant asks for a court appointed attorney. The court provides defendant with an affidavit of indigence and after review of the same; The court finds that defendant is entitled to a court appointed attorney and appoints
PLEA: The defendant enters a plea of 🗋 guilty; 🗋 no contest; 🗋 not guilty; 🗋 no plea at this time.
FURTHER HEARING: The court sets this matter for
ADDITIONAL PROVISIONS: (bond setting if not already set or review of terms and conditions, etc.) UOduys unsupervised prubation
City of Mary cuille. Court Finds Desandant Gaulty \$100 time Social and next court date Desandant Must class up property. 30 days to pay five + courts: Older extending Time to Bay is the Depl.
Signature below by counsel, when applicable, signifies appearance at the hearing in the capacity indicated below and approval of accuracy of this journal.
Attorney for Plaintiff
Attempt for Defendent
Attorney for Defendant

© Copyright 2008, NDF Co., P.O. Box 725, Newton, Kansas 67114, Reorder Ph. 316-283-3628, FAX 316-283-3635, www.ndfco.com.

26

ŧ,

IN THE MUNICIPAL COURT OF THE CITY OF MARYSVILLE, KANSAS

CITY OF MARYSVILLE V. WALTER MLNARIK

DEFENDANTS.

PLAINTIFF,

САSE NO. 2019-MC-___9

NGY 2-5 2019

COMPLAINT

Meghan K. Voracek, Marysville City Attorney, of lawful age, being first duly sworn on oath, for complaint against the above-shown Defendant, alleges and states:

That the above-named Defendant within the City of Marysville, State of Kansas, then and there being, did then and there contrary to the ordinances of the City of Marysville, Kansas:

COUNT I

That on or about September 26, 2019 through October 30, 2019, and continuously thereafter, the above-named defendants unlawfully permitted the entire property, including the public right of way, to be littered with lumber, metal, trash, accumulated debris and litter on the property, and have allowed the nuisance to remain upon his premises, to wit: the property located at 1205 Carolina (Palmetto, Block 102, Lot 3 & E1/2-4), Marysville, Kansas causing a nuisance, in violation of City Code of Marysville, Code Chapter 8, Article 2, Section 201.

Code violated: City Code 8-201;

Penalty Section: City Code Section 8-207

Witnesses: Francis (Butch) Schmitz, City of Marysville Code Enforcement Officer

MECHANK. VORACEK

STATE OF KANSAS)) ss: COUNTY OF MARSHALL)

I, the undersigned, being duly sworn according to law, says: I am the City Attorney of the City of Marysville, Kansas, or a designee for the City Attorney named above, and I have read the above and foregoing information and know the contents thereof, and that the statement, averments, allegations, matters and things set forth therein are true.

MECHAN K. VORACEK, #22548

MEGH/IN K. VORACEK, #2254 City of Marysville Attorney Complainant 209 North 8th St. Marysville, KS 66508 (785) 294-1841

Subscribed and sworn to before me this ____ day of November, 2019.

(Seal)

NOTARY PUBLIC - State of Kansas RUTH E. MASCHMEIER My Appl. Exp. 9-18-23

E Maschmer

Summons was issued by the Court on the date appended above for the defendants' appearance herein.

Copies: Court Original City Attorney Process Server-For Service and Return Process Server-Handed to Defendant

IN THE MUNICIPAL COURT OF THE CITY OF MARYSVILLE, KANSAS

	SUM	MONS	
WALTER MLNARIK	DEFENDANTS.)	
V.	PLAINTIFF,)	CASE NO. 2019-MC0 ^{_Q}
CITY OF MARYSVILLE)	

Ň

TO THE ABOVE-NAMED DEFENDANT:

MARYSWILE MUNICIPAL COURT

Walter Mlnarik 1205 Carolina Marysville, KS 66508

WHEREAS Complaint in writing under oath has been made to me, the undersigned, by Meghan K. Voracek, City Attorney of the City of Marysville, Kansas, and it appearing that there is probable cause for believing:

COUNT I

That on or about September 26, 2019 through October 30, 2019, and continuously thereafter, the above-named defendants unlawfully permitted the entire property, including the public right of way, to be littered with lumber, metal, trash, accumulated debris and litter on the property, and have allowed the nuisance to remain upon his premises, to wit: the property located at 1205 Carolina (Palmetto, Block 102, Lot 3 & E1/2-4), Marysville, Kansas causing a nuisance, in violation of City Code of Marysville, Code Chapter 8, Article 2, Section 201.

Code violated: City Code 8-201;

Penalty Section: City Code Section 8-207

Witnesses: Francis (Butch) Schmitz, City of Marysville Code Enforcement Officer

YOU ARE HEREBY COMMANDED to appear in person on the 11th day of December, 2019, at 5:00 p.m. in this above-named court at 209 N. 8th St, Marysville, Kansas, to answer to said charge or charges, AND THIS DO YOU IN NO WISE OMIT UNDER PENALTY OF THE LAW.

Witness my hand and official seal this 21st day of November, 2019.

Honorable Ken Lamoreaux

Municipal Judge

Form KS7 IN THE MUNICIPAL COURT OF May sulle, KANSAS	
OF May sulle, KANSAS	
STATE OF KANSAS OF CITY OF	LIAR 1 1 2020
vs. Walter G Minarik Defendant	RATURLE MARCHAL COURT
	Case No. 19 MC 09
HEARING: This matter came on for hearing on $\underbrace{BenchTrid}_{O}$ Defendant appears in person \Box in custody; \Box on bond; \Box pursu	ant to summons or notice to appear.
FIRST APPEARANCE/ARRAIGNMENT: The court reads the charges of and applicable penalties to defendant and informs defendant of all constitut of the proceedings including the right to counsel, to trial and all matters per prosecution to prove guilt beyond a reasonable doubt, and of the available understands the charges and penalties.	ional and statutory rights at all stages ertaining to trial, the burden upon the
 COUNSEL (requested/appointed/appointment denied/waived/or privated) The defendant asks for a court appointed attorney. The court provides de and after review of the same; The court finds that defendant is entitled to a court appointed attorney to represent the defendant. The court finds that defendant is not entitled to a court appointed attorney to represent the defendant is not entitled to a court appointed attorney of the defendant waives counsel by a separate waiver of counsel and after review of the defendant the court finds from all evidence and statements that sagently made and was voluntary. The defendant states the intention to retain private counsel. 	fendant with an affidavit of indigence and appoints prney. eviewing the same and further inquiry
PLEA: The defendant enters a plea of \Box guilty; \Box no contest; \Box	not guilty; 🔲 no plea at this time.
FURTHER HEARING: The court sets this matter for, at, M.	
Property in viblation of the Nuisance ordine City of Mary sville. Court Finds Defanded \$ 85 ct costs 5 day suspinded, ail sentine NOW and next court dute Defendant Must 30 days to pay five + courts, 'Ordon extendit Signature below by coursel, when applicable, signifies appearance at the hearing in the capacity indicated below and approval of accuracy of this journal.	e. AS Between Clean up property.
Attorney for Plaintiff	

Attorney for Defendant

© Copyright 2008, NDF Co., P.O. Box 725, Newton, Kansas 67114, Reorder Ph. 316–283–3628, FAX 316–283–3635, www.ndfco.com.



JUL 17 2020

MARYSVILLE MUNICIPAL COURT

IN THE MUNICIPAL COURT OF THE CITY OF MARYSVILLE, KANSAS

CITY OF MARYSVILLE

PLAINTIFF,

CASE NO. 2019-MC-9

WALTER MLNARIK

V.

DEFENDANTS.)

JOURNAL ENTRY

Now on this 8 day of July, 2020, this matter comes before this Court on the City's Motion to Revoke Probation. The City of Marysville, Kansas, appears by Meghan K Voracek, Marysville City Attorney. The defendant appears in person.

THEREUPON, after consideration of the file, the defendant's acknowledgement of the violations alleged by the City within its Motion to Revoke, recommendations by the parties, and being otherwise well and duly advised in the premises, the Court finds and orders:

1. That the defendant's probation in this matter is hereby revoked.

2. The Court will continue the matter until to August 19, 2020 at 5:00 for Disposition.

IT IS THEREFORE ORDERED that the findings herein made shall be, and hereby are, the order of this Court.

IT IS SO ORDERED.

Hon. Roberta L. Price Municipal Court Judge

Submitted and prepared by:

Meghan K. Voracek #22548 Marysville City Attorney

12/10/2020 11:43AM 785-562-5421 Marshall Co Treasur PAGE 01/02 Display Spooled File File : TXPk_JLQP1 Page/Line 1/1Control Columns 1 - 78Find *...+....1....+....2....+....3....+....4.....5....+....6....+....7....+... Tax ID 1-MD1484 Delinquency Information Latest taxpayer of record: WALTER G MLNARIK 1205 CAROLINA MARYSVILLE KS 66508 Property description: PALMETTO ADDITION LOT 3 & E 1/2 LOT 4, BLOCK 102 12/10/2020 Tax ID Bill Amt Sale Amt Interest Fees Total Due 2020 1-MD1484 531.43 531.43 531.43 2014 1-MD1484 428.57 428.57 210.73 16.00 655.30 2015 1-MD1484 434.84 434.84 196.08 16.00 646.92 495.70 2016 1-MD1484 495.70 200.14 16.00 711.84 2017 1-MD1484 2,898.06 2,898.06 878.25 16.00 3,792.31 SF4100 NUISANCE (OTH 2,383.30 More... F3=Exit F12=Cancel F19=Left F20=Right F24=More keys

12/10/2020 11:43AM 785-562-5421 Marshall Co Treasur Display Spooled File PAGE 02/02 File : TXPR_JLQP1 Page/Line 1/23 Control Columns 1 - 78 Find *...+....1....+....2....+....3....+....4.....5....+....6....+....7....+... 2019 1-MD1484 2018 1-MD1484 106.96 16.00 422.69 16.00 535.89 535,89 658.85 4,843.41 4,843.41 5,282.10 SF4100 NUISANCE (OTH 4,316.75 TOTAL DUE 12,278.75

.....


F3=Exit F12=Cancel F19=Left F20=Right F24=More keys

Bottom

34

ENTERED IN TRANSFER RECORD IN MY OFFICE

MLNARIK



State of Kansas, Marshall County Linda Finchan, Register of Deeds BOOK: 457 Page: 300 Ktoript #: 13758 Total Fees: \$8.00 Pages Recorded: 1 Date Recorded: 5/27/2010 3:10:15 PM

Minarik

NUMBER

ALFHA COPIED

FILMED PROOF

ORIG. COMP

QUIT CLAIM DEED

Claude L. Hittle, a single person, QUI CLAIMS TO Walter G. Milnarik, a single person, all the following described real estate in the County of Marshall, and the State of Kansas, tormit:

All of Lot 3, and the East half of Lot 4, all in Block 102, Palmetto, now incorporated and a part of the City of Marysville, Marshall County, Kansas (commonly known as 1205 Carolina Street, Marysville, Kansas).

EXCEPT AND SUBJECT TO: Easements, restrictions and rights-of-way, both visible and of record;


for the sum of One Dollar (\$1.00) and other valuable consideration.

Dated: May 11, 2010.

STATE OF KANSAS, SS: MARSHALL COUNTY,

BE IT REMEMBERED, That on this 11th day of May, 2010, before me, the undersigned, a notary public in and for the County and State aforesaid, came Claude L. Hittle, a single person, personally known to me to be the same who executed the within instrument of writing and duly acknowledged the execution of the same.

IN WITNESS WHEREOF, I have hereunto set my hand and affixed my seal, the day and year last above written.



In McNish, Notary Public

My Appointment Expires: 6-30-2012.

Detail Information

2

		or this Proper	Back to Search Page ty is 058-078-28-0-40-5				
		Quick Ref	ID: 3193				
		Owner Info	ormation				
Owner Name	MLNARIK, WALTER	G					
Address	1205 CAROLINA MA	RYSVILLE, KS 66	508				
		Property Situ	is Address				
Address 120	5 CAROLINA, Marysville, K	S 66508					
	Land	Based Classi	fication System				
Function	Single family resider	nce (detached)					
Activity	Household activities						
Ownership	Private-fee simple						
Site	Developed site - with	n buildings					
	Ger	neral Property	y Information				
Prop Class		R	esidential - R				
Living Units		1					
Zoning		R	2				
Neighborhood		5	512				
Tax Unit Group		4	00				
Topography		Property F					
Utilities	,,	Level - 1 Rolling - 4 All Public - 1					
Access			Paved Road - 1 Alley - 7				
Fronting			Residential Street - 4				
Location			Neighborhood or Spot - 6				
Parking Type			On and Off Street - 3				
Parking Quantity			Adequate - 2				
Parking Proximity	On Site - 3						
Parking Covered							
Parking Uncovered							
		2020 Apprais	sed Value				
Class		Land	Building	,	Total		
Residential - R		5	,710	22,690	28,400		
Total	1		710	22.6221			
		5	,710	22,690	28,400		
		Tract Desc	-		a.		
PALMETTO, BLOCK 102, Lot 3 & E1/	2 - 4 Lot Width: 066.0 Lot	Depth: 132.0 Dee	ed Book/Page 0457/0300				
Vie	These Links May Requ w Tax Information	ire Adobe Acrobat <u>View Sketch</u>	Reader, Click <u>here</u> to Downl	oad it. <u>Home</u>			

View Parcel Information --- Tax Search Page

				Pı	operty A	ddress					
					1205 CARO	DLINA					
Tax	ID	Sec-Twn- Rng	Sub	Blk	Lot	I	Description	1		Parcel Id/Cama	Parcel Classes
2020 Real MD1484	Estate -	-	PALMETTO ADDITION (MARYSVILLE)	102	3&	PALMETTO ADDI BLOCK 102	PALMETTO ADDITION; LOT 3 & E 1/2 LOT 4, BLOCK 102			078-28-0-40-54- 002.00-0	Residential Real Estate
Tax Unit	USD	Cty/Twn	Assessed Valuation	Mill Levy	Ad Valorem	SpecialTotalTotalAssessmentsTaxPaid		Book-Page	Date of Transfer		
400	364	MARYSVILLE CITY	\$3266	176.801	\$531.43	\$0	Amount \$531.43	Amount \$0	No	457 - 300	05/11/10

Click here for Additional Years

Tax ID	Sec- Twn- Rng	Sub	Blk	Lot		Description	Parcel Id/Cama	Parcel Classes	
2019 RealEstate - MD1484		PALMETTO ADDITION (MARYSVILLE)	102	3&	PALMETTO 4, BLOCK 10	ADDITION; LOT 3 & 02	078-28-0-40-54- 002.00-0	Residential Real Estate	
Tax Unit	USD	Cty/Twn	Assessed Valuation	Mill Levy	Ad Special Total Valorem Assessments Tax		Total Paid	Dlq	
400	364	MARYSVILLE CITY	\$3209	178.454	\$526.66	\$4316.75	Amount \$4843.41	Amount \$0	Yes

Tax ID	Sec- Twn- Rng	Sub	Blk	Lot	Description			Parcel Id/Cama	Parcel Classes
2018 RealEstate - MD1484		PALMETTO ADDITION (MARYSVILLE)	102	3&	PALMETTO 4, BLOCK 1	ADDITION; LOT 3 & 02	078-28-0-40-54- 002.00-0	Residential Real Estate	
Tax Unit	USD	Cty/Twn	Assessed Valuation	Mill Levy	Ad Valorem	Special Total Assessments Tax		Total Paid	Dlq
400	364	MARYSVILLE CITY	\$3254	178.823	\$535.89	\$0	Amount \$535.89	Amount \$0	Yes

Tax ID	Sec- Twn- Rng	Sub	Blk	Lot		Description	Parcel Id/Cama	Parcel Classes	
2017 RealEstate - MD1484		PALMETTO ADDITION (MARYSVILLE)	102	3&	PALMETTO 4, BLOCK 1	ADDITION; LOT 3 & 02	078-28-0-40-54- 002.00-0	Residential Real Estate	
Tax Unit	USD	Cty/Twn	Assessed Valuation	Mill Levy	Ad Special Total Valorem Assessments Tax		Total Paid	Dlq	
400	364	MARYSVILLE CITY	\$3143	178.415	\$514.76	\$2383.3	Amount \$2898.06	Amount \$0	Yes

Tax ID	Sec- Twn- Rng	Sub	Blk	Lot		Description	Parcel Id/Cama	Parcel Classes	
2016 RealEstate - MD1484		PALMETTO ADDITION (MARYSVILLE)	102	3 &	PALMETTO 4, BLOCK 1	ADDITION; LOT 3 & 02	078-28-0-40-54- 002.00-0	Residential Real Estate	
Tax Unit	USD	Cty/Twn	Assessed Valuation	Mill Levy	Ad Valorem			Total Paid	Dlq
400	364	MARYSVILLE CITY	\$3071	176.392	\$495.7	\$0	Amount \$495.7	Amount \$0	Yes 3

Tax Detail Information

Tax ID	Sec- Twn- Rng	Sub	Bik	Lot		Description	Parcel Id/Cama	Parcel Classes	
2015 RealEstate - MD1484		PALMETTO ADDITION (MARYSVILLE)	102	3 &	PALMETTO 4, BLOCK 1	ADDITION; LOT 3 & 02	078-28-0-40-54- 002.00-0	Residential Real Estate	
Tax Unit	USD	Cty/Twn	Assessed Valuation	Mill Levy	Ad Special Total Valorem Assessments Tax		Total Paid	Dlq	
400	364	MARYSVILLE CITY	\$2863	167.95	\$434.84	\$0	Amount \$434.84	Amount \$0	Yes

Tax ID	Sec- Twn- Rng	Sub	Bik	Lot		Description	Parcel Id/Cama	Parcel Classes	
2014 RealEstate - MD1484		PALMETTO ADDITION (MARYSVILLE)	102	3 &	PALMETTO 4, BLOCK 1	ADDITION; LOT 3 & 02	078-28-0-40-54- 002.00-0	Residential Real Estate	
Tax Unit	USD	Cty/Twn	Assessed Valuation	Mill Levy	Ad Special Total Valorem Assessments Tax		Total Paid	Dlq	
400	364	MARYSVILLE CITY	\$2817	168.465	\$428.57	\$0	Amount \$428.57	Amount \$0	Yes

View Parcel Information --- Tax Search Page

Tax Search powered by M Aumentum

		Marshall County Pro	perty Record Ca	ard			
Parcel ID: 058-078-28-0-40-54-002.00-0	Quick R	ef: R3193	Т	ax Year: 202	20		F
OWNER NAME AND MAILING ADDRESS		The second second	~			INSPEC	TION HI
MLNARIK. WALTER G			Date 06/04/2013	Time 2:35 PM	Code 5	Reason FM	Apprais D&M
1205 CAROLINA MARYSVILLE. KS 66508 PROPERTY SITUS ADDRESS			08/11/2010 06/18/2010	10:21 AM 11:52 AM	1 1	NC SV	S&D SW
1205 CAROLINA Marysville, KS 66508							
LAND BASED CLASSIFICATION SYSTEM						BUILD	ING PEP
Function: 1101 Single family re: Sfx: 0 Activity: 1100 Household activities Ownership: 0 Ownership: 1100 Private-fee simple Ownership: 0			Number	Amour	nt Type		
Site: 6000 Developed site - with building	Image Date	: 06/12/2013					
GENERAL PROPERTY INFORMATION	PR	OPERTY FACTORS					
Prop Class: R Residential - R Living Units: 1	Topography:	Level - 1, Rolling - 4					
Zoning: R2 Neighborhood:512 512	Utilities:	All Public - 1					
Economic Adi. Factor: Map / Routing: 078 /	Access:	Paved Road - 1, Alley - 7					
Tax Unit Group: 400-400-MARYSVILLE CITY	Fronting: Location:	Residential Street - 4 Neighborhood or Spot - 6	Cls	2020 APPRAI	Building	Total	
	Parking Type: Parking Quantity: Parking Proximity:	On and Off Street - 3 Adequate - 2 On Site - 3	R	5.710	22,690	28.400	
	Parking Covered: Parking Uncovered	:	Total	5.710	22,690	28.400	
TRACT DESCRIPTION				PARCEL CO	MMENTS		
PALMETTO PLOCK 102 Lot 2 9 E1/2 4	Ann Come INIE 40.0	000 D					

PALMETTO, BLOCK 102, Lot 3 & E1/2 - 4

App-Com: INF-40-2009-Property purchased

								N	IARKET L	AND INFORMA	TION				
Method	Туре	AC/SF	Eff FF	Depth	D-Fact	Inf1	Fact1	Inf2	Fact2	OVRD	Rsn	Cls	Model	Base Size	Bas
Saft	1-Primarv Site - 1	8,712											16	7.590.00	

Page 1 of 2

				Mars	shall Cou	Inty Pro	perty Red	cord Card	d				
Parcel ID: 058-078-2	28-0-40-54-002.00-0	\frown	Quick Re	ef: R3193			\frown	Тах	Year: 2020	כ			F
DWELLING IN	FORMATION	(OMP SALE	S INFORMATIO	DN		IMPROV	EMENT C	OST SUMMA	RY			
Res Type: 1-Single	-Family Residence	Arch Style	: 09-Old S	ityle		Dwe	elling RCN	1:		102,270			
Quality: 1.67-FR	-	Bsmt Type		- 3			Percent C	Good:		21			
Year Bit: 1902	Est: Yes	Total Room		Bedrooms:	2		Mkt Adj:	100	Eco Adi:	100			
Eff Year:		Family Ro				Buil	Iding Valu	le:	•	21,480			
MS Style: 1-One S	itory	Full Baths Garage Ca		Half Baths:			er Improv		N.	9.750			
LBCSStruct: 1110-De	etached SFR unit		n: Stone - 4	t			er Improv						
No. of Units:		roundatio		r		Oth	•		D VALUES	1,950	1		
Total Living Area:						C		-GULATE	D VALUES		1		
Calculated Area:	1,008						t Land:			5,710			
Main Floor Living Area	: 1,008						t Building	J:		23,430			
Upper Floor Living Are	a Pct:						t Total:			29,140			
CDU: FR							ome Value			0			
Phys/Func/Econ: FR	11						ket Value:			28,400			
Ovr Pct Gd/Rsn:						MR/	A Value:			27,130	1		
Remodel: 10 Rem	od is Dormer,Roof,Door:							FINAL VA	ALUES				
Percent Complete:	and the subject to consider control to consider a constraint of the second second second second second second s						ue Method	l:		MKT			
Assessment Class:							d Value:			5,710			
MU Cls/Pct:							ding Valu	e:		22,690			
						Fina	al Value:			28,400			
						Prio	r Value:			27,900			
				COMMENTS									
RemDesc: 10 Remod is	Dormer,Roof,Doors, Po	rches; Dwell	Com: A1-12	0140sf , A2-50/	'10 0384s	f, A3-11 (0144sf				AOCL	42X24; /	A1U4:
					OTHE	R BUILD	ING IMPR	OVEMEN	TS				
No. Occupancy	MSCIs	Rank Qty	Yr Blt Eff	Yr LBCS	Area	Perim	Hgt	Dimensio	ns Stories	Phys	Func	Econ	OVF

400 8
Year
2010

Page 2 of 2

20 X 20

(First Published in the Marysville Advocate on January 14, 2021)

RESOLUTION NO.

A RESOLUTION FIXING A TIME AND PLACE AND PROVIDING NOTICE OF A HEARING BEFORE THE GOVERNING BODY OF THE CITY OF MARYSVILLE, KANSAS, AT WHICH THE OWNERS, THEIR AGENTS, LIENHOLDERS OF RECORD, OCCUPANTS AND OTHER PARTIES IN INTEREST IN STRUCTURES AND APPURTENANCES LOCATED WITHIN SAID CITY AND DESCRIBED HEREIN MAY APPEAR AND SHOW CAUSE WHY SUCH STRUCTURES AND APPURTENANCES SHOULD NOT BE CONDEMNED AND ORDERED REPAIRED, REHABILITATED OR DEMOLISHED AS BLIGHTING INFLUENCES AND/OR UNSAFE OR DANGEROUS STRUCTURES AND APPURTENANCES.

WHEREAS, the City Code Enforcement Officer of the City of Marysville, Kansas, did file with the governing body of said city, a statement in writing report that the real estate described below contains structures and appurtenances thereto that are dilapidated, in disrepair, blighted, un-slightly, unsafe and/or dangerous,

NOW THEREFORE, BE IT RESOLVED BY THE CITY COUNCIL OF THE CITY OF MARYSVILLE, KANSAS:

That a hearing will be held on Monday, February 22, 2021, before the governing body of said City at 8:00 o'clock p.m. at Marysville City Hall, 209 N. 8th Street, Marysville, Kansas 66508 or as soon thereafter as may be convenient, at which time the owners, their agents, any lienholders of record, and any occupant and other parties in interest, as that term is defined by law, of the building structure(s) located at:

All of Lot 3 and the East Half of Lot 4, all in Block 102, Palmetto, now incorporated and a part of the City of Marysville, Marshall County, Kansas (Street Address: 1205 Carolina St., Marysville, KS 66508).

may appear and show cause why such structure(s) including appurtenance(s) thereto should not be condemned as blighting influences and/or as unsafe or dangerous structures and ordered repaired, rehabilitated or demolished.

BE IT FURTHER RESOLVED, that the City Council shall cause this resolution to be published and shall give notice of the aforesaid hearing in the manner provided by law. ADOPTED AND APPROVED by the City Council on this ____ day of January, 2021.

Attest:

Jason Barnes, Mayor

Lucinda Holle, City Clerk

BALANCE IN FUNDS AS OF DECEMBER 31, 2020

_			
General	\$ 816,080.39	Cemetery Endowment	\$ 37,481.62
Water Revenue	\$ 711,101.72	Library Revolving	\$ 7,205.79
Sewage Revenue	\$ 206,192.20	Library	\$ -
Street & Highway	\$ 57,395.40	Library Employee Benefit	\$ -
Airport Revolving	\$ 26,148.62	Swimming Pool Sales Tax	\$ 359,148.50
Sewer Replacement	\$ 673,201.28	Special Law Enforcement	\$ 3,496.42
Bond & Interest	\$ 27,755.07	Special Parks & Recreation	\$ 2,853.21
Bond & Interest #1	\$ 159,421.21	Koester Block Maintenance	\$ 54,191.81
Bond & Interest #1A	\$ 49,510.77	Employee Benefit	\$ 261,785.77
Special Improvements	\$ -	Transient Guest Tax	\$ 35,535.75
Industrial	\$ 169,809.70	Mun. Equip Reserve	\$ 456,865.24
Economic Development	\$ 19,578.50	Capital Improvements	\$ 72,539.92
Fire Equipment Reserve	\$ 205,916.44	Sales Tax Improvements Fund	\$ 895,883.12
Fire Insurance Proceeds	\$ -	Water Utility Reserve	\$ 608,533.95
			\$ 5,917,632.40

Bonds of City Outstanding	\$1	,180,000.00
Revolving Loans	\$	555,987.05
Swim Pool Internal Loan Outstanding (Swimming Pool)	\$	770,000.00
Water Collection - DEC	\$	62,966.66
Sewage Collection - DEC	\$	64,692.86
Investment of Idle Funds	\$	-

Outstanding Collecti	ons: Sta	te Set Off	Collections Bureau(CBK)	Οι	utstandings		Total	
Water/Sewer	\$	32,444.38	\$ 7,599.84	\$	15,868.58	\$ 5	55,912.80	
Municipal Court	\$	2,436.86	\$ 34,802.17	\$	30,835.71	\$ 5	68,074.74	10 Yr Total

Respectively Submitted,

CINDY HOLLE City Clerk CITY CLERK'S FINANCIAL REPORT FOR DEC. 2020 RECEIPTS:

DEC

IPTS:			
	1 BLACK & McDONALD	2021 ELEC LICENSE RENEWAL 2021 CONTRACTOR LICENSE RENEWAL	75.00
	1 LOZANO CONST	2021 CONTRACTOR LICENSE RENEWAL	75.00
		S 2021 CONTRACTOR LICENSE RENEWAL	75.00
	1 SANDMAN PLBG 1 HALL BROS	2021 PLBG LICENSE RENEWAL 2021 CONTRACTOR LICENSE RENEWAL	75.00 75.00
		2021 ELEC LICENSE RENEWAL	75.00
	1 WEICHE & SONS	2021 CONTRACTOR LICENSE RENEWAL	75.00
		2021 PLBG LICENSE RENEWAL	75.00
	1 SCHELL FARMS	2021 CONTRACTOR LICENSE RENEWAL	75.00
	1 BLUEVILLE NURSERY	2021 PLBG LICENSE RENEWAL	75.00
	1 INLINE CONST	2021 PLBG LICENSE RENEWAL	75.00
	2 SUSAN ETELAMAKI	DEC 2020 RENT - 911 BROADWAY	175.00
		C2021 PLBG LICENSE RENEWAL 2021 PLBG & ELEC LICENSE RENEWAL	75.00
	2 ALL SEASONS CORP	2021 PLBG & ELEC LICENSE RENEWAL	150.00
	2 MARYSVILLE POLICE DEP		65.00
	3 OTT ELECTRIC	GAS INSP - 211H N 5TH ST - INV 4370 WATER CONN FEE 206 N 3RD	30.00
	3 ERIN BENCH	WATER CONN FEE 206 N 3RD	100.00 23,951.43
	3 EVERGY 4 STACY MCGRATH	NOV 2020 FRANCHISE FEE ELEC INSP - 812 BROADWAY	23,951.43
		12021 CONTRACTOR LICENSE RENEWAL	75.00
	4 DONATIONS	PARK DONATIONS	20.00
	7 ACME PLBG	GAS INSP - 206 S 3RD	30.00
	7 ACME PLBG		150.00
	7 ALLEN FELDHAUSEN	ELEC INSP - 211H N 5TH	30.00
	7 MIKAH NIETFELD	WATER CONN FEE 706 LARAMIE	100.00
	7 ANNETTE SMITH	DOG IMPOUND FEE & 4 DAYS CARE	110.00
	7 ADAMS PLBG & HTG	2021 PLBG & ELEC LICENSE RENEWAL	150.00
	7 ALLENS ELECTRIC	2021 ELEC LICENSE RENEWAL	75.00
	7 JOES ELE	2021 ELEC LICENSE RENEWAL	75.00
		2021 PLBG & ELEC LICENSE RENEWAL	150.00
		2021 PLBG LICENSE RENEWAL	75.00
	8 HOOYER CONST	2021 CONTRACTOR LICENSE RENEWAL	75.00 75.00
	8 JD CONST 8 DON CUDNEY	2021 CONTRACTOR LICENSE RENEWAL BUILDING APPEAL	125.00
	9 READY ROOFER	2021 CONTRACTOR LICENSE RENEWAL	75.00
	9 BUCK ROOFING	2021 CONTRACTOR LICENSE RENEWAL	75.00
	9 LANDOLL CO LLC	2021 CONTRACTOR LICENSE RENEWAL	75.00
		2021 CONTR, ELEC, PLBG LICENSE RENEWAL	225.00
	10 INLINE CONST	2021 CONTRACTOR LICENSE RENEWAL	75.00
	10 REFECTIONS	DEC 2020 RENT - 901 BROADWAY	620.00
	10 CRISTINA MILLER	WATER CONN FEE 1306 PARK PLACE	100.00
	11 ALL EASONS CORP	CHRISTMAS LIGHT DECORATION DONATION	150.00
	11 MARY ARMSTRONG	2021 OPEN SPACE RENTAL	1.00
	11 RENGSTORF CONST	2021 CONTRACTOR LICENSE RENEWAL	75.00
	11 MILLER ELECTRIC	2021 ELEC LICENSE RENEWAL	75.00
	11 CASH 11 JOSH TRIMBLE	DONATION TO LIGHT UP MARYSVILLE WATER CONN FEE 801 FRANK MARSHALL D	50.00
	11 PACHA CONST	2021 CONTRACTOR & PLBG LICENSE RENEW/	100.00 150.00
	11 PAM WECKER	DEC 2020 RENT - 909 BROADWAY	300.00
	14 CURTIS MELCHER	2021 CONTRACTOR LICENSE RENEWAL	75.00
		2021 CONTRACTOR LICENSE RENEWAL	75.00
	14 SOUTHARD CORP	2021 CONTRACTOR LICENSE RENEWAL	75.00
	14 PEAK CONST	2021 PLBG & ELEC LICENSE RENEWAL	150.00
	14 F & A CONST	2021 CONTRACTOR LICENSE RENEWAL	75.00
	14 ECONOMY ELECTRIC	2021 ELEC LICENSE RENEWAL	75.00
	14 LATTA PLBG	2021 PLBG LICENSE RENEWAL	75.00
	14 RISDON CONST	2021 CONTRACTOR LICENSE RENEWAL	75.00
	14 STANFIELD ROOFING INC	2021 CONTRACTOR LICENSE RENEWAL	75.00
	14 PURPLE WAVE	AUCTIONS DEC 1ST	2,700.00
	15 PARRACK CONST	2021 CONTRACTOR LICENSE RENEWAL	75.00
	15 MARC BRYANT	WATER CONN FEE 311 N 13TH	100.00
	16 SCHULTZ ENTERPRISES L 16 BITE ME BBQ	L 2021 CMB LICENSE RENEWAL 2021 CMB LICENSE RENEWAL	125.00 125.00
		2021 GIVID LIGEINGE REINEWAL	125.00

16 KRAMER OIL	2021 CMB LICENSE RENEWAL CJ'S #1 & #2	150.00
	2021 CMB LICENSE RENEWAL	75.00
16 PH OF MARYSVILLE	2021 CMB LICENSE RENEWAL	125.00
16 WALMART	2021 CMB LICENSE RENEWAL	75.00
16 LEO RING TRUST	FIRE DEPT DONATION FOR RURAL FIRE	1,300.00
16 KBS	2021 CONTRACTOR LICENSE RENEWAL	75.00
17 BORDER TO BORDER	2021 CONTRACTOR LICENSE RENEWAL	75.00
17 FHN ELEC LLC	2021 ELEC LICENSE RENEWAL	75.00
18 GRANT DUNCAN	WATER CONN FEE 1186 KEYSTONE	100.00
18 PARKS DONATION	DONATION	10.00
18 KANSAS GAS SERVICE	NOVEMBER 2020 FRANCHISE FEE	7,276.20
18 NEMAHA MARSHALL	CAPITAL CREDIT RETIREMENT SUMMARY	813.93
21 BLUE VALLEY DOOR CO IN	2021 CONTRACTOR LICENSE RENEWAL	75.00
21 MIDWEST PRODUCTS LLC	2021 CONTRACTOR LICENSE RENEWAL	75.00
21 TRACE HAWKE CONST.	2021 CONTRACTOR LICENSE RENEWAL	75.00
21 NEMAHA MARSHALL	NOVEMBER 2020 FRANCHISE FEE	132.64
21 THE MAIN DISH	OCT & NOV 2020 RENT - 913 BROADWAY	350.00
21 TROY SEDLACEK	2021 CONTRACTOR LICENSE RENEWAL	75.00
21 LAS CABANAS	NOV & DEC 2020 RENT - 908 ELM	1,400.00
22 THE TOP SHELF d/b/a 12TH	2021 RETAIL LIQUOR LICENSE	300.00
22 ETHAN CROWNOVER	WATER CONN FEE 702 CALHOUN	100.00
22 PARMENTER CONST LLC	2021 CONTRACTOR LICENSE RENEWAL	75.00
22 PARK DONATIONS	PARK DONATIONS	10.00
23 KINSLEY MORTUARY	3 BURIAL ORDERS - INV 4376	1,425.00
28 MARK JENKINS	WATER CONN FEE 1106 WALNUT	100.00
28 RYAN & ASSOC	2021 PLBG LICENSE RENEWAL	75.00
28 LUSH LAWN SPRINKLER	2021 PLBG LICENSE RENEWAL	75.00
28 J E DUNN CONST. CO	2021 CONTRACTOR LICENSE RENEWAL	75.00
28 BRYANT FRERKING	Elect \$30 INV 4349, Boot Over \$61.48Inv 4357, G	136.48
29 CHARLES MARQUARDT	BLDG PERMIT #2105	50.40
30 LINDEEN/ROSEBAUGH dba	2021 PLBG & ELEC LICENSE RENEWAL	150.00
30 H & R BLOCK	JAN 2021 RENT - 907 BROADWAY	375.00
30 AMY WILLIAMSON	INSURANCE COPIES	5.00
30 LEX NEXIS	INSURANCE COPIES	10.00
31 EVERGY	NOV 2020 FRANCHISE FEE	22,328.38
31 MATT SIMPSON	MEAL OVERAGE INV 4379	2.05
31 GLEN RUSCHE PLBG, HTG,	2021 PLBG. LICENSE RENEWAL	75.00
	—	70,437.51

DEPOSITED IN CITIZENS STATE BANK FOR ACCOUNT OF CITY TREASURER

General Fund	\$ 66,177.51
Water Revenue Fund	\$ 800.00
Koester Block Maintenance Fund	\$ 3,220.00
Pool	\$ -
Airport Revenue	\$ -
Sewer Revenue Fund	\$ -
Transient Guest Tax	\$ 200.00
Special Law	\$ -
Special Parks	\$ 40.00
Sewer Replacement	\$ -
Water Utility Reserve	\$ -
Caplital Improvement	\$ -
	\$ 70,437.51

ADJUSTED STATEMENT OF REVENUES AND BUDGET APPROPRIATIONS AS OF DECEMBER 31, 2020

			DUDOFT	DEDOENT
FUND	BUDGETED	REC'D TO DATE		PERCENT
GENERAL:	BODGETED	RECDICURIE	DALANCE	RECEIVED
TAX DISTRIBUTIONS	1 202 902	1 272 012	(24 704)	000/
	1,393,803 2,500	1,372,012 450	(21,791) (2,050)	98% 18%
ASSESSMENTS (weed/st) INTEREST	2,500 1,900	430 5,976	(2,050) 4,076	315%
FRANCHISE FEES	463,000	-	(43,228)	91%
LICENSES	10,950	419,772 11,435	(43,228) 485	104%
PERMITS	11,850	10,665	(1,185)	90%
GRANTS	1,000	31,747	30,747	3175%
	8,418	14,040	5,622	167%
RURAL FIRES	35,080	45,944	10,864	131%
BURIAL ORDERS	10,850	43,944 12,525	1,675	115%
CEMETERY DEEDS	1,200	1,450	250	121%
MUNICIPAL COURT	43,400	32,544	(10,856)	75%
IMPOUNDING FEES	1,000	1,600	(10,830)	160%
CONTRACT/RENTS	8,300	10,089	1,789	122%
GIFTS-DONATIONS	1,725	7,945	6,220	461%
REIMBURSEMENTS	3,200	1,249	(1,951)	39%
MISC/TENNIS	18,000	79,245	61,245	440%
TRANSFERS	685,085	691,065	5,980	101%
TOTAL	2,701,261	2,749,754	48,493	102%
	_, ,	_,,	10,100	
2019 CASH CARRYOVER	602,122			
WATER REVENUE:				
WATER SALES	835,000	842,345	7,345	101%
INSTALLATION CHARGES	33,500	32,702	(798)	98%
PENALTIES	6,800	5,968	(832)	88%
SALES TAX	12,000	12,484	484	104%
INTEREST	4,000	3,923	(77)	98%
MISCELLANEOUS	5,000	12,064	7,064	241%
TOTAL	896,300	909,486	13,186	101%
2019 CASH CARRYOVER	687,849			
SEWAGE REVENUE:				
SEWAGE CHARGES	748,800	759,480	10,680	101%
PERMITS	2,500	733,400 0	(2,500)	0%
PENALTIES	9,609	9,195	(414)	96%
INTEREST	4,000	2,544	(1,456)	50 % 64%
REIMBURSED EXPENSE	4,000	173	(1,430) 73	173%
MISCELLANEOUS	1,000	3,967	2,967	397%
TOTAL	766,009	775,359	9,350	101%
		110,000	0,000	10170
2019 CASH CARRYOVER	322,501			

ADJUSTED STATEMENT OF EXPENDITURES AND BUDGET APPROPRIATIONS AS OF DECEMBER 31, 2020

	BUDGET	EXPENDITURES	BUDGET	PERCENT
FUND	APPROPRIATION	TO DATE	BALANCE E	-
GENERAL:				
ADMINISTRATION	450,515	406,504	44,011	90%
POLICE	722,470	627,021	95,449	87%
MUNICIPAL COURT	71,671	53,243	18,428	74%
FIRE	533,765	156,933	376,832	29%
STREET	527,496	491,738	35,758	93%
PARKS	172,319	176,627	(4,308)	102%
RECREATION	128,085	100,987	27,098	79%
CEMETERY	147,785	155,113	(7,328)	105%
TRAFFIC CONTROL	16,500	11,814	4,686	72%
HEALTH & SAN.	168,039	162,027	6,012	96%
STREET LIGHTING	80,800	67,417	13,383	83%
FORESTRY	2,150	376	1,774	17%
AIRPORT	17,491	18,978	(1,487)	109%
TRANSFERS	68,000	81,430	(13,430)	120%
ART CENTER/MAIN STREET	15,700	3,848	11,852	25%
GRANTS/GIFTS	8,500	8,269	231	97%
TORT LIABILITY	85,000	13,420	71,580	16%
NOXIOUS WEED	900	50	850	6%
TOTAL	3,217,186	2,535,795	608,961	79%
WATER REVENUE:				
PRODUCTION	249,675	65,956	183,719	26%
T & D	590.894	475,357	115,537	80%
COMMERCIAL & GENERAL	115,757	67,701	48.056	58%
NON-OP. EXPENSE+TORT	220,951	18,220	202,731	8%
TRANSFER TO B&I #1	159,000	159,000	0	100%
TRANSFER TO W. UTIL. RES	60,000	60,000	0	100%
TRANSFER TO GENERAL	40,000	40,000	0	100%
TOTAL	1,436,277	886,233	550,044	62%
SEWAGE REVENUE:				
COMMERCIAL & GENERAL	59,654	48,371	11,283	81%
COLLECTIONS	615,268	591,953	23,315	96%
PROCESSING	231,983	58,708	173,275	25%
TRANSFER TO SEW REPL.	100,000	100,000	0	100%
TRANSFER TO B&I #1 A	49,379	49,379	0	100%
TRANSFER TO GENERAL	40,000	40,000	0	100%
NON-OP TORT	1,000	3,256	0	326%
NON-OP GEN/ADMIN	0	0	0	0%
TOTAL	1,097,284	891,668	207,872	81%

Receipts Report for the period 12/01/2020 to 12/31/2020

12/31/2020

Page 1

Date Case # 12/1/2020	Name	NSF	Receipt #	Рау Туре	Reference #	Received By To	tal Paic
19CR11592 LETC	Ellis, Daniel J		5208 \$10.00	Cash		Ruth	\$10.00
20TR13746	Schroeder, Thomas A		5209	Credit Card	60557144	Ruth	\$148.00
JBEF			\$1.00	LETC		\$22.50	
Municipal	Court Fees		\$61.50	Fines		\$63.00	
20CR13626	Wecker, Chyna M		5210	Check	9101	Ruth	\$100.00
JBEF			\$1.00	LETC		\$22.50	
Municipal	Court Fees		\$61.50	Fines	1 2 11 12 2 2 2	\$15.00	
0 /0 /0000				Totals for	12/1/2020:	\$258.00	
12/2/2020 20CR13488	Riffey, Justin	<u>к П</u>	5211	Credit Card	60578918	Ruth	\$200.00
JBEF	Arrey, buscin i	~ –	\$1.00	LETC		\$22.50	
	Court Fees		\$61.50	Fines		\$115.00	
Municipai	Court rees		JUI. 30		12/2/2020:	\$200.00	
				100415 101	12/2/2020.	4	
12/4/2020		—	C010	Money Order	1887	Ruth	\$50.00
20TR13701	Mendenhall, Charles D		5212	Molley Order	1007	Rucii	400100
Fines			\$50.00				
20CR13383	Nightingale,		5213	Credit Card	60617572	Ruth	\$100.00
Fines	Jerell S		\$100.00				
e mes			1200100	Totals for	12/4/2020:	\$150.00	
12/7/2020							
19TR13476	Miller, Tyler E	Π	5214	Other	51575077	Ruth	\$105.00
	Court Fees		\$55.00	Fines		\$50.00	
Humerpar	Court rees		100000	Totals for	12/7/2020:	\$105.00	
12/14/2020							
19TR13110	Koch, Dale F	Π	5215	Money Order	3648	Ruth	\$385.00
JBEF	,		\$1.00	LETC		\$22.50	
Municipal	Court Fees		\$61.50	Fines		\$300.00	
L.				Totals for	12/14/2020:	\$385.00	
12/16/2020							
16CR9573	Crow, John Ray		5216	CBK Collection	38318	Ruth	\$100.00
Fines			\$100.00				
				Totals for	12/16/2020:	\$100.00	
12/17/2020					D	Ruth	\$285.00
20CR13170	Mlnarik, Walter G	Ц	5217	Bond Applied	Bond ID = 747		7200.00
JBEF			\$1.00	LETC		\$22.50	
Municipal	Court Fees		\$61.50	Fines		\$200.00	
				Totals for	12/17/2020:	\$285.00	
12/18/2020					-		
18TR11562	Swearingen,		5218	Credit Card	60843456	Ruth	\$50.00
Finan	Amber D		\$50.00				
Fines			900.0U	Totals for	12/18/2020:	\$50.00	
12/28/2020							
20TR13140	Gustin, Derek M		5219	Cash		Ruth	\$395.00
KBI Fee			\$145.00	Commu	nity Corrections	\$250.00	
19TR6402	Waterman, Ashle	y 🗌	5220	Credit Card	60993726	Ruth	\$260.00
Finad	N		\$160.00	Traff	ic Diversion	\$100.00	
Fines			4100.00	Totals for		\$655.00	
				TOLATS TOT		48	

Receipts Report for the period 12/01/2020 to 12/31/2020

12/31/2020

Date Case # 12/31/2020	Name	NSF Receipt	# Pay Type	Reference #	Received By	Total Paid
20TR13752	Vacha, Keith L	5221	Check	5550	Ruth	\$172.00
JBEF	Valia, 10101 -	\$1.00		LETC	\$22.	50
	Court Fees	\$61.50		Fines	\$87.	00
Hunrerpar	COULD LOOD	,	Totals	for 12/31/2020:	\$172.00	

Grand Totals by Fee:		Grand Totals by Pa	ayment Type:	Grand Total:	\$2,360.00
JBEF	\$6.00	Bond Applied	\$285.00		
LETC	\$145.00	Cash	\$405.00		
Municipal Court Fees	\$424.00	CBK Collection	\$100.00		<u> </u>
Fines	\$1,290.00	Check	\$272.00	NSF Adjustment:	\$0.00
ADSAP	\$0.00	Credit Card	\$758.00		
Restitution	\$0.00	Money Order	\$435.00		
DUI Diversion	\$0.00	Other	\$105.00		
Traffic Diversion	\$100.00				
Bond	\$0.00				
Defense Attorney Fees	\$0.00				
Returned Check Charge	\$0.00				
In State Reinstatement	\$0.00				
Expungement Fee	\$0.00				
KBI Fee	\$145.00				
Community Service	\$0.00		```		
Warrant Fee	\$0.00				
ua fee	\$0.00				
UA Lab Fee	\$0.00				
Insufficient Funds	\$0.00				
Criminal Diversion	\$0.00				
JBS Fee	\$0.00			τ.	
30 Day Letter Fee	\$0.00				
Community Corrections	\$250.00				
Seatbelt Safety Fund	\$0.00				
Collections	\$0.00				49
NJ Sal Adj	\$0.00				
Ks-Setoff	\$0.00				

Page 2

No. 2958 P. 1

JUDGES REPORT

DECEMBER REPORT	\$ 2360.00
BOND REPORT	\$ 2435.00
TOTAL	\$ 4795.00
CK BOOK TOTAL	\$ 4795.80
TOTAL	\$ 00.00

Lece

ROBERTA PRICE, MUNICIPAL COURT JUDGE

REPORT AND PAYMENT OF MUNICIPAL COURT REVENUE

A. A1.	REINSTATEMENT FEES \$15.00 Fixed Reinstatement Fees	\$ <u>0.00</u> \$ <u>0.00</u>
В.	JUDICIAL BRANCH SURCHARGE	\$ <u>0.00</u>
C.	JUDICIAL BRANCH EDUCATION FUND	\$ <u>6.00</u>
D.	LAW ENFORCEMENT TRAINING CENTER FUND	\$ <u>135.00</u>
E.	COMMUNITY CORRECTIONS SUPERVISION FEE FUND (DUI Fine)	\$ <u>250.00</u>
F.	HUMAN TRAFFICKING VICTIM ASSISTANCE FUND (Human Trafficking Fine)	\$ <u>0.00</u>
G.	SEAT BELT SAFETY FUND	\$ <u>0.00</u>

TOTAL REMITTANCE

\$391.00

\$1969.00 State \$ 391.00

I hereby certify the above to be a true, complete, and accurate report and payment of municipal court revenue as required to be remitted to the State Treasurer by K.S.A. 8-2110 as amended by 2011 Senate Bill 97; 12-4114, 12-4115 and 12-4116, as amended and Kansas Supreme Court Order 91 SC 1 and 1992 House Bill No. 2832; 12-4117 as amended by 2010 Senate Bill No. 434 and 2012 Senate Bill No. 60, Sec. 1; 2013 Sen Sub. For House Bill No. 2034, K.S.A. 2016 Supp 74-7336 and amendments thereto.

For the Month of <u>December, 2020</u> M Authorized Signature <u>Ruth Maschman</u> D

Municipal Court of Marysville

Date: <u>12/31/2020</u>

Treasurer's Use Only:

Check#

Please remit to:

Kansas State Treasurer 900 SW Jackson Suite 201 Topeka, KS 66612-1235 785-296-4153

Date

PAGE 1 OF 3

JANUARY 11, 2021 -----ORDINANCE NO. 3739

TOTAL OF EXPENDITURES IN FUNDS AS FOLLOWS:

	TOTAL OF EXPENDITORES IN TONDS AS TOLLOWS).	
FUND 100	GENERAL	\$	49,408.11
200	WATER REVENUE		11,734.69
300	SEWAGE REVENUE		10,009.70
600	SWIM POOL SALES TAX		243.67
707	KOESTER BLOCK MAINTENANCE		1,169.50
715	TRANSIENT GUEST TAX		76.50
799	CAPITAL IMPROVEMENTS		19,000.00
	TOTAL ORDINANCE	\$	91,642.17

INVOICE APPROVAL LIST REPORT - SUMMARY BY VENDOR

ORD #3739-1/11/21

Date: 01/07/2021 Time: 11:00 am

City of Marysville				Pag	le: 1
Vendor Name	Vendor No.	Invoice Description	Check No.	Check Date	Check Amount
B & W ELECTRIC INC	481	GENERATOR ANNUAL MTN PARTS & LABOR + 2 Buria 15	0	00/00/0000 Vendor Total:	1,599.76 1,599.76
BLUE VALLEY TECHNOLOGIES	1380	PHONE SYSTEM & SERVICE, INTERNET & SECURITY	46078	01/06/2021	1,369.93
				Vendor Total:	1,369.93
BRUNA IMPLEMENT CO	0006	SNOW BLOWER MOUNT-GRASSHPR	0	00/00/0000 Vendor Total:	77.84
CCS PRESENTATION SYSTEMS	2743	LABOR -PROGRAM & INSTALL ENCOD IN COMMUNITY ROOM-CITY HALL	0	00/00/0000	655.00
				Vendor Total:	655.00
CENTURY BUSINESS SYSTEMS	2009	MAGENTA TONE CART-POLICE	0	00/00/0000 Vendor Total:	15.96 15.96
CITYCODE FINANCIAL LLC	2613	2021 ANNUAL FEE (CODE BOOKS)	0	00/00/0000 Vendor Total:	1,250.00
DAVE'S BODY SHOP	4012	DISPOSAL FEE (17) TIRES & SERVice 2 polie	evenicles 0	00/00/0000 Vendor Total:	177.17
DBT TRANSPORTATION SERV, LL(2565	AWOS AT AIRPORT 2021 ANNUAL FEE	0	00/00/0000 Vendor Total:	1,100.00
DONNA J. ALWIN	2737	PURCHASE PROP-307 BROADWAY 2ND HALF	0	00/00/0000	6,000.00
				Vendor Total:	6,000.00
ECHO GROUP, INC	1629	2 GFI BREAKERS & 24 LED BULBS	0	00/00/0000 Vendor Total:	1,722.03
EHNEN'S AUTOMOTIVE	2082	CREEPER,, HYD FILTER & HOSE DE-ICER, MIRRORS, ANTI-SEIZE	0	00/00/0000	231.48
				Vendor Total:	231.48
EVERGY	1401	ELECTRICITY-STR LIGHTS	0	00/00/0000	5,228.41
EVERGY	1401	EVERGY	46077	01/06/2021 Vendor Total:	7,454.39
JOHN DEERE FINANCIAL	2322	GLOVES,ELEC CORD, CRIMPER BOLT/NUTS, RAT BAIT	0	00/00/0000	266.63
				Vendor Total:	266.63
KACM	3050	2021 DUES-ST JOHN	0	00/00/0000 Vendor Total:	100.00
KANSAS GAS SERVICE	1201	GAS SERVICE	0	00/00/0000 Vendor Total:	2,306.15
KANSAS PEACE OFFICERS' ASSO	0474	2021 POLICE MEMBERSHIP DUESX10	0	00/00/0000 Vendor Total:	250.00
LATTA PLUMBING, INC.	0079	45 GAL WATER-POLICE DEPT	0	00/00/0000 Vendor Total:	31.05
LOYAL AMERICAN	1935	INS PREM-JANUARY	0	00/00/0000 Vendor Total:	238.07
MARYSVILLE AMBULANCE SERVIC	0072	AMBULANCE CONTRACT PYMT	0	00/00/0000 Vendor Total:	13,016.00
MARYSVILLE CHAMBER & MAIN ST	0013	2021 ANNUAL DUES	0	00/00/0000 Vendor Total:	342.00
MARYSVILLE HEALTH & FITNESS	1738	EMPLOYEE MEMBERSHIPS	0	00/00/0000 Vendor Total:	150.00
MARYSVILLE POSTMASTER	0340	BULK POSTAGE-1358 UTILITY BILL	46075	01/06/2021 Vendor Total:	387.03

INVOICE APPROVAL LIST REPORT - SUMMARY BY VENDOR

ORD #3739-1/11/21

ity of Marysville /endor Name	Vendor No.	Invoice Description	Check No.	Check Date	Check Amount
		· · · · · · · · · · · · · · · · · · ·		Uneok Date	
ID-STATE ORGANIZED CRIME IN	2094	2021 MEMBERSHIP DUESX10-PD	0	00/00/0000 Vendor Total:	100.00
	F7 0		0		100.00 1,772.94
/UNICIPAL SUPPLY, INC	579	2 BALL VALVES, COUPLINGS, NIPP LES	0	00/00/0000 Vendor Total:	1,772.94
PACE ANALYTICAL SERVICES INC	2519	WASTE WATER ANALYSIS	0	00/00/0000	401.55
AGE ANALI HOAL GERVICED INC	2010		°,	Vendor Total:	401.55
PONY EXPRESS VETERINARY CLI	452	EUTHANIZE/BOARD CATS/DOGS	0	00/00/0000	135.00
				Vendor Total:	135.00
PROGRESSIVE MICROTECHNOLO	2227	SOFTWARE & BARCODE SCANNER FOR IPADS POLICE EVIDENCE SYS	0	00/00/0000	900.00
				Vendor Total:	900.00
ROSEBAUGH JANITORIAL SERVIC	2043	JANITORIAL @ POLICE DEPT x8	0	00/00/0000	600.00
				Vendor Total:	600.00
RUNNEBAUM,LYNN & KIM	2767	PURCHASE PROPERTY-101 S 4TH 2ND HALF	0	00/00/0000	25,000.00
				Vendor Total:	25,000.00
SALINA SUPPLY COMPANY	0078	RIGID WRENCH NUT	0	00/00/0000	12.41
				Vendor Total:	12.41
SUPER WASH	1375	CAR WASH TOKENS-30	0	00/00/0000 Vendor Total:	150.00 150.00
TEMPS DISPOSAL SERVICE INC	0012	TRASH SERV-DECEMBER	0	00/00/0000	350.00
				Vendor Total:	350.00
VERIZON WIRELESS	2146	CELL PHONE & TABLET SERV	46076	01/06/2021	212.87
				Vendor Total:	212.87
WATCHGUARD VIDEO	2399	10 BODY CAMERAS-POLICE & WARR 3 YRS-JAG GRANT 21-JAG-10	0	00/00/0000	17,653.50
				Vendor Total:	17,653.50
WICHITA STATE UNIVERSITY	2016	CITY CLERK ZOOM CONF FALL 2020 CINDY HOLLE	0	00/00/0000	385.00
				Vendor Total:	385.00
				Grand Total:	91,642.17
Tota	Invoices:	39	I	Less Credit Memos:	0.00
1014				Net Total:	91,642.17
			Les	s Hand Check Total:	9,424.22

Outstanding Invoice Total : 82,217.95

City Administrator's Report

1/11/2021 1/7/2021 Council Meeting

1. Parks/Cemetery Mowers

Included are four bids for a new 60-inch zero turn mower, which we have budgeted \$16,000 for this year. The bids are from KanEquip (Bobcat), Blue Valley Trailers (Hustler), LandMark (John Deere), and Schuster's Outdoor (ExMark). The lowest bidder was Blue Valley Trailers for \$9,949.

Recommendation: Accept the low bid of \$9,949 for the Hustler mower from Blue Valley trailers.

Pages: 57-61

2. Parks/Cemetery Vehicle

I have included two bids for a new 3/4-ton Parks/Cemetery vehicle: one from Honeyman and the other from Nordhus. We budgeted \$40,000 for this; half from General and half from the Municipal Equipment Reserve. Nordhus came in with a low bid of \$28,960. We are going to add a flatbed on to this, which cost us \$3000 for fabrication and install in 2020.

Recommendation: Accept the low bid of \$28,960 for a 2021 2500 HD Silverado from Nordhus Motors; half to come out of General and half to come out of MER.

Pages: 62-66

3. Police Vehicle

Included are bids for a new police vehicle that we budgeted \$40,000 for in 2021. We received two bids for 1/2-ton pickups and one for an explorer. The vehicle that is being replaced is #1002 a 2015 Ford Explorer. In the Police department there is not a consensus on whether to go with another SUV or to go back to a pickup. We have found that the Ford vehicles have been lasting better in the Police department, so, we would prefer a Ford vehicle for police use.

2021 Ford F-150	\$39,339
2021 Ford Explorer	\$37,618
2021 Chevy 1500	\$35,718

Pages: 67-71

4. Building Inspector Vehicle

Included are two bids for the replacement of the Building Inspector's vehicle, in which the engine has gone bad in. I also included a used truck that I have found that would be a suitable replacement if we wanted to go with a used vehicle. The new truck bids are from Honeyman and Nordhus, while the used is from Carriage Motors in Beatrice. I chose this 2017 Chevrolet Silverado 1500 based on the body style as well as how many miles were on it; 25,605. I couldn't find anything comparable to this at any other local dealers and the dealers I talked to said they would look but didn't have anything coming to them from other dealers that would be close to what we wanted. The price for the used 2017 Chevrolet Silverado 1500 is \$34,889. The low bid for the new vehicles came from Nordhus Motors with a price of \$28,044.

Recommendation: Approve purchase of Chevy 1500 from Nordhus Motors for \$28,044 to come out of MER.

5. Financials/Project Costs

For the end of 2020 the General fund ending balance is \$816,080. That is an increase of \$213,959 from the end of 2019. It was also an increase of \$108,798 from what was budgeted as carryover for 2021. The Water fund also saw an increase of \$23,075 with an ending balance of \$711,102. This is \$6,195 more than the budgeted carryover. The Sewer fund saw a decline in its ending balance compared to the end of 2019. The ending balance is \$206,192, which is \$123,181 lower than the end of 2019. It was also \$28,138 lower than the budgeted carryover. I will be looking for ways to increase the Sewer funds balance, including possibly shifting some of the cost of CIPP to the reserve fund. The Sales Tax fund saw an increase of \$300,451 compared to the end of 2019. The ending balance carryover for 2021.

Pages: 81-88



Product Quotation

Quotation Number: HMM-24407 Date: 2020-12-02 19:31:23

Customer Name/Address: E	Bobcat Delivering D	ealer		TO BE PLAC Holder/Manu	
1152 PONY EXPRESS1HIGHWAYFMARYSVILLE, KS 66508MF	CanEquip, Inc,Mar 152 PONY EXPRE 9. O. BOX 431 MARYSVILLE KS (Phone: (785) 562-2 Fax: (785) 562-314	KPRESS HWY Company 250 E Beaton Dr KS 66508-0431 West Fargo, ND 5807 562-2992 Phone: 701-241-8719		o dba Bobcat 78 9 essmer	
Description ZT7061SD - ZT7000 Zero ⁻	Turn Riding	Part No 9997010	Qty 1	Price Ea. \$11,145.12	Total \$11,145.12
Mower Engine: -Kawasaki FX1000V Gas Engine Deck: -AirFXTM Cutting System -Air-Gap Baffles -XL Grass Discharge Chute -Front bull-nose designed -Deep profile -Adjustable front lips -Cast Iron Spindle Assemblies Engine Compartment: -Rotating rear bumper -2 inch hitch receiver Tires: -Drive Tires: 26 x 12 - 12 OTR -Caster Tires: 15 x 6.5 - 6 No Flat OT Transmission: -Hydro-GearTM ZT-5400 2-Speed Hy Transaxle		Operator Platfo -Instrumentati PTO -Throttle and 0 -12 V Plug Out -Key Switch -Front Mounte -Extra High Ba Seat -Padded Arm -Fore/Aft Adj -Seat Belt -Roll Over Pro OSHA 1928.51 -Meets standa -Anti-Vibratior Operator Contr -Hand Deck Li -Adjustable Fo -Height of Cut -Adjustable Co -Fore/Aft/Up/ Warranty: -36 months, of first	on: Fuel G Choke Cak tlet d Light ack Full Me ack Full Me tective Str & 1928.52 rd ANSI/O Foot Plat rols: ft Assist pot Deck L Tethered pontrol Leve Down	oles echanical Su ructure (ROP PEI B71.4 te .ift Assist Pin ers	spension S) meets
Total of Items Quoted Dealer Assembly Charges Quote Total - US dollars			Total for tl		\$11,145.12 11,145.12 \$250.00 11,395.12

Notes:

<u>Date</u>	11/19/2020
Customer Name	City of Marysville
Address	

Blı	ue Valley Trailers	S
Date 11/19/2020 Customer Name City of Marysv Address	225 S. East St Waterville, Ks 66548 P: (785) 363-2224 F: (785) 363-2229)	S <u>Price</u> \$ 9,999.00
	Description	Price
Phone Number	1 Hustler X-One 60"	\$ 9,999.00
Cell Phone	2 27hp Kawasaki	
Fax	3 Government Discount	\$ (2,150.00)
<u>e-mail</u>	4 5	\$ 7,849.00
	6	\$ 7,849.00
Comments:	7 Hustler X-One 72"	\$ 10,199.00
Comments.	8 27hp Kawasaki	· · · · · · · · · · · · · · · · · · ·
	9 Government Discount	\$ (2,200.00)
	10	
	11	\$ 7,999.00
	12 13 Hustler Super Z 60"	\$ 12,699.00
	14 35hp Kawasaki	21,7% Discount
	15 Government Discount	\$ (2,750.00)
	16	
	17	\$ (9,949.00)
	18	
	19 Hustler Super Z 72"	\$ 13,099.00
	20 <u>35hp Kawasaki</u>	(0.200.00)
	21 Government Discount	\$ (2,800.00)
	22	\$ 10,299.00
	24	Ψ 10,200.00
	25	
	26	

By signing below, I agree to purchasing the above trailer and all specifications and prices are correct.



Selling Equipment



Quote Id: 23182508

	JOHN DEERE Z	970R ZTra	k	
lours: tock Number:				Suggested List \$ 16,879.00 Selling Price \$ 14,250.00
Code	Description	Qty	Unit	Extended
2213TC	Z970R ZTrak	1	\$ 16,739.00	\$ 16,739.00
	Standard Options	- Per Unit		
001A	United States/Canada	1	\$ 0.00	\$ 0.00
1036	24x12x12 Pneumatic Turf Tire for 54 In. and 60 In. Decks	1	\$ 0.00	\$ 0.00
1504	60 In. Side Discharge Mower Deck	1	\$ -540.00	\$ -540.00
2093	Fully Adjustable Suspension Seat with Armrests (24" High Back)	1	\$ 0.00	\$ 0.00
	Standard Options Total			\$ -540.00
	Value Added Services Total			\$ 0.00
	Other Cha	rges		
	Freight	1	\$ 465.00	\$ 465.00
	EnviroCrate	1	\$ 65.00	\$ 65.00
	Setup	1	\$ 150.00	\$ 150.00
	Other Charges Total			\$ 680.00
	Suggested Price			\$ 16,879.00
	Customer Dis	counte		\\$ 10,075.00
	Customer Discounts Total	oounta	\$ -2,629.00	<u>\$ -2,629.00</u>
otal Selling Pr			Ψ 2,020.00	\$ 14,250.00
S. I.				
Λ	ot Available Until	lato	Mario	r early -

.

Schusters Outdoor & RV Inc

210 S Reed St. Ste 1 Beatrice, NE 68310 402-228-3222 www.schustersoutdoor.com



Estimate

Date	Estimate #
1/6/2021	2104

Name / Address	
City Hall City of Marysville 209 N 8th St Marysville, KS 66508 785-562-6421	

			Project
Description	Qty	Rate	Total
Lazer Z X-Series (retail price \$14,399.00) Mid-Mount ZTR Mower Kawasaki FX921V V-Twin		1 11,519.00	11,519.00
CONFIDENTIAL BID PRICING			
		Subtotal	\$11,519.00
		Sales Tax (0.0%)	\$0.00
		Total	\$11,519.00

John Deere

Z970R

35.0 HP (26.1 kW)^{2.3} @ 3600 RPM FX921V 999 cc Two Full flow, replaceable Full pressure Air Heavy-duty canister type with safety element

Gas 11.5 U.S. gallons (43.5 L)

20 amp 12 Volt Standard, digital Brake-N-Go (foot)

Tuff Torq heavy-duty integrated piston pump Tuff Torq heavy-duty integrated piston wheel motor 5.9 U.S. qt (5.58 L) 0 - 12 mph (0-19.3 km/h) 0 -4.5 mph (0-7.2 km/h)

Electro-magnetic (225 lb. ft.) V-belt

Internal wet disk integrated in the transmisson Foot Brake

(60)60 MOD, 72 in. (152.4, 152.4 MOD, 182.9 cm) 7-Iron PRO (One-piece stamped steel with reinforcements) 7-gauge (0.177 in.) 1.0 in. to 5.5 in. (2.5 cm - 13.9 cm) / 0.25 in. (.6 cm)

Approximately 18,000 fpm Three

24x12-12 Turf; 24x12-12 X TWEEL TURF Flat Free 13x6.5-6

84 in. (213.4 cm) 74, 86 in. (188, 218.4 cm) with chute down 73 in. (185.4 cm) with ROPS up; 47 in. (119.4 cm) with ROPS down 1340 lb (607.8 kg) - Z960R 72"

36 months or 1500 hours, whichever comes first, no hour limita for the first 24 months Single Source Commercial

Bobcat

Model Number Configuration Engine Model Engine CC **Engine Fuel** Fuel Capacity Engine Cooling Engine Oil Capacity Engine Air Filter Charging Systems Clutch Transmission Oil Capacity Transmission Pump Displacement Travel Speed - Forward Travel Speed -Reverse Operating Weight Overall ROPS Height - Up

Overall ROPS Height - Down

Overall Width (Chute Up) Overall Length Wheelbase

Blade Tip Speed

Cutting Height Range Cutting Width

Prices and Specifications 36 months or 2000 hours

ZT7000 9997010 **Riding Mower** Kaw FX1000V 999 cc 35h0 Gasoline 15 gal. Air 2 gt Canister Air Filter 15 amps 250 ft. lb. 5.9 qt. each 16 cc/rev 0-13 mph 0–5 mph 1.500 lb 70.1 in (24 in tires) / 71.3 in (26 in tires) 45.2 in (24 in tires) / 46.4 in (26 in tires) 62.9 in 87.0 in 53.6 in (24 in tires) / 56.4 in (26 in tires) 18500 fpm @ 3550 rpm 1 - 5.561 in.

Hustler

SUPER Z

54", 0" 66" & 72" Side-discharge 60" & 72" Rear-discharge

2<u>7hp</u> FX850 Kawasaki 35hp FX100

Kohler 33hp 824 EFI

Foot-operated. 1" to 5.5" (1/4" increments)

Hydro-Gear 21cc pumps, Parker TG high torque wheel motors, 3 gal. reservoir, oil cooler w/ fan & hot oil shuttle.

Up to 14 mph

11.7 US gallons

13" x 6.5"

.

54": 24" x 9.5" **60/60RD/66/72/72"RD:** 24" x 12"

5 Year / 500 Hour 2 Year / No Hour Limit

NORDHUS MOTOR CO.

1. Section and

1/5/2021

Marysville, KS 66508

1406 Center 562-2383

FAX 785-562-2384

CITY OF MARYSVILLE (2021) 2500 HD SILVERADO REG CAB 4X4 - BOX DELETE <u>^</u>~ MSRP - \$38955.00 COMMERCIAL FLEET BID PRICE \$\$ 28,960.00 TOTAL Park's Vehicle



05-171

62

Configure a New Vehicle: View Summary

Order ID# [ZHPFJQ] was successfully submitted as of 09:48 AM , 01/04/2021

GM Business Associate Information

GM

• • • • • • • • • • • • • • • • • • •		
Charge-to BAC: 111863	Charge-to BFC: 1	Order-Through BAC:
Ship-to BAC: 111863	Ship-to BFC: 1	
Contact Name:	DAN:	
Phone#:	Stock No:	
odel Information		
Model Year: 2021	Distrib. Entity: FLT Fleet	Order Type: FBC-Fleet Political Subdivisio
Division: CHEVROLET	Allocation Group: CHDREG	
TRUCK		
Model: CK20903 - 2500	HD Silverado: LWB, 4WD, Reg Cab Pickup	
leet Information		
Primary FAN: 000981235	End User FAN:	
BID Number:	BID Item #:	

PO Number:

OrderWORKBENCH

Configuration Information

H

PEG: 1WT

Primary Color: GAZ - Summit White

Engine: L8T - Engine, 6.6L V8

Transmission: MYD - Transmission, 6-speed automatic,

heavy-duty

Trim: H2G - Jet Black, Vinyl seat trim

Emissions: FE9 - Emissions, Federal requirements

Requested TPW:

Options: 9J4, 9L3, AE7, BG9, C7A, FE9, G80, GT4, IOR, K47, KC4, KNP, KW5, L8T, MYD, NQF, NZZ, PYN, QHQ, SFW, V76, VK3, VQO, VYU, YK6, YM8, ZW9

Options	
9J4: Bumper, rear, delete	
9L3: Spare tire delete	
AE7: Seats, front 40/20/40 split-bench	
BG9: Floor covering, rubberized-vinyl	
C7A: GVWR, 10,000 lbs. (4536 kg)	
FE9: Emissions, Federal requirements	
G80: Auto-locking rear differential	
GT4: Rear axle, 3.73 ratio	
IOR: Audio system, Chevrolet Infotainment 3 system	
K47: Air filter, heavy-duty	
KC4: Cooling, external engine oil cooler	
KNP: Cooling, auxiliary external transmission oil cooler	
KW5: Alternator, 220 amps	
L8T: Engine, 6.6L V8	
MYD: Transmission, 6-speed automatic, heavy-duty	
NQF: Transfer case, two-speed	
NZZ: Skid Plates	
PYN: Wheels, 17" (43.2 cm) painted steel, Silver	64

OrderWORKBENCH

• • • • • • •

[H]

SFW: Back-up alarm calibration	
V76: Recovery hooks, front, frame-mounted, Black	
VK3: License plate kit, front	
VQO: LPO, Black work step	
VYU: Snow Plow Prep/Camper Package	
YK6: SEO Processing Option	
YM8: LPO Processing Option	

+ North American Order Workbench is intended solely for business use by GM Dealers. Pricing shown is for illustration purposes only. Refer to GMPricing.com for official GM Price schedules. GM pricing is subject to change by GM at anytime, without notice. The GSA Price Level is for GM use only.

2021 Ford F-250 Regular Cab XL 4X4

- 6.2L V8 Engine
- 6 Speed Automatic Transmission
- 8' Bed
- Oxford White Exterior
- Medium Earth Gray 40/20/40 Vinyl Interior
- 17" Argent Painted Steel Wheels
- Snow Plow Prep Package
- Skid Plates Transfer Case and Fuel Tank
- Center High Mounted Stop Lamp
- Manual Telescopic Trailer Tow Mirrors w/ Manual Glass
- Platform Running Boards
- LT245/75Rx17E Tires
- Floor Covering Carpet Delete
- Electronic Shift On The Fly 4x4
- SYNC

Sell Price: \$28,818.00

Park's Vehicle

2021 Ford F-150 Crew Cab XLT 4X4

- 3.5L V6 EcoBoost Engine
- 10 Speed Automatic Transmission
- Short Bed
- Oxford White Exterior
- Medium Dark Slate 40/Console/40 Cloth Interior
- 8-Way Power Drivers Seat
- 17" Aluminum Wheels
- Chrome Bumpers
- Power Windows & Locks
- Cruise Control
- Black Platform Running Boards
- 265/70Rx17 Tires
- Electronic Shift On The Fly 4x4
- SYNC

Sell Price: \$39,339.00

Police Pickup

2021 Ford Explorer Police Interceptor

- 3.0L V6 EcoBoost Engine
- 10 Speed Automatic Transmission
- All Wheel Drive
- Oxford White Exterior
- Ebony Cloth Bucket Seats
- 6-Way Power Drivers Seat
- Police Grade 2nd Row Vinyl
- 18" Black 5 Spoke Wheels
- High Performance Braking System
- Heavy Duty Cooling System
- Transmission Oil Cooler
- Class III Trailer Hitch
- LED Low and High Beam Headlamps
- Dual Zone Electric Climate Control

Sell Price: \$37,618.00

Police SUV

NORDHUS MOTOR CO. 1406 Center 1. 1 562-2383 Marysville, KS 66508 Fax 785-562-2384 City of Margoville (Maryouille Police Dept) (2021) 1500 Grew CAb 4X4 00 MSRP - 45,470 Commercial Fleet Price 33,57000 Add 3 5yr / 100 K mile Ext 214800 WAARANY (O Reduct) 214800 (035, 71800 Total Rice Police Vehicle



CHEVROLET/

05-171

69

1/4/2021			GM GlobalConnect		
DICK NORDHUS NORDHUS MOTOR CO	MPANY functionality. messages w	OWB uses pop-up hile in transactions.	n using Order Workbench (OWE windows to display business cri For assistance, contact the OW	tical alerts, confirmations	s and warning
ORDER Was shere in Main > Order	Vehicles > Configure a N	tew venicle: viev	w Summary		
PLAN & FORECAST ORDER VE	HICLES MANAGE	INVENTORY	LOCATE VEHICLES	DELIVER VEHICI	LES REPORTS & TOOLS
Configure a New Vehicle	:View Summa	iry			() · 🗗
Order ID# [ZHPFMH] was successful For more details, click <u>View My Store</u>	ly submitted as of [10 d Configurations	:14 AM , 01/04/	2021]		LATED LINKS Return to Order Vehicles Page
2 Choose Model Ch	oose Options	Customer/Othe	er Info View Sur	nmary →	Configure a New Vehicle View My Allocation and Constraints
Review the vehicle configuration information return to the Configure and Submit Request this configuration as a request for order. Cli Order Changes" to apply order changes, if p configuration. Note: A submitted request for order is at Ev	for Order: Customer/Oth ck "Save as Stored Config page accessed from Char	er Info screen. Cli gurations" in order nge Single order p	ick "Submit Request for Orde r to store this configuration. C	"Back" to \rightarrow pr" to submit \rightarrow Click "Submit the entire \rightarrow	View Stored Configurations View My Request for Order List US On-Line Order/Reference Guide
GM Business Associate Informatio	n		Detail View with prices	.	
Charge-to BAC: 111863 Ship-to BAC: 111863 Contact Name: dick nordhus Phone #: 785-562-2383	Charge-to BFC: 1 Ship-to BFC: 1 DAN: marp Stock No:	10			
·· · · · · ·					
Model Information Model Year: 2021	Distrib.Entity: FLT F	leet	Order Type:FBC-Fleet Politic	cal	
Division: CHEVROLET	Allocation Group: CLDC		Subdivision		
Model: CK10543 - 1500 Silverac	·				
MSRP: †: \$43,775.00 Invoice: †: \$41,798.75	MSRP: w/DFC †: Invoice: w/DFC †:				
Customer Information					
Business Name city of marysville 209 n 8th		е. Т			
marysville Phone: 785-562-5331 Email:	KS 66	508			
Fleet Information					
Primary FAN: 981235 Bid Number: PO Number:	End-User FA	AN: Bid Item #:			
Configuration Information PEG: 1WT					:
Primary Color: GAZ - Summit Whi Engine: L82 - Engine, 5.3L Transmission: MYC - Transmissio electronically contr Trim: H1T - Jet Black, Cl Emissions: FE9 - Emissions, F	EcoTec3 V8 n, 6-speed automatic, olled oth seat trim		\$1,395.00 \$1,269.45		
Requested TPW:		, -			
Options: 5J1, 5J3, 5J9, 5W4, AE7, AQ(KNP, KW5, L82, MYC, NQH, NZZ, QK1, 1	2, AU3, BG9, C5Y, DLF, E QT5, RC5, RD6, RHM, R	E63, FE9, G80, G VS, SAF, UTQ. U	U6, IOR, JHD, K34, K47, KC VC, V76, YK6, YM8, Z71, Z8	4, KI4, 2, ZLQ	
5J1 : Calibration, keyless remote panic			MSRP	Invoice	
5J3 : Calibration, Surveillance Mode Int					
5J9 : Calibration, Taillamp Flasher, Red	White.		\$75.00	\$68.25	70

GM GlobalConnect

1/2

221 GM GlobalConnect 522 \$25.00 AC: Remote Keyless Entry, with 2 transmitters AU3: Door locks, power BG9: Floor covering, rubberized-vinyl CS: GVWR, 7100 bis. (3221 kg) DLF: Mirrors, outside heated power-adjustable EG3: Durabed, plokup bed FE9: Emissions, Federal requirements G30: Auto-locking rear differential GU6: Rear axie, 3.42 ratio DR: Autorophysical control K34: Cruise control, electronic K47: Air filter, heavy-duty K42: Colling, external engine of iccoler K43: Colling, external engine of iccoler K44: Colling, external engine of iccoler K44: Colling, external engine of iccoler K42: Statistic control K34: Colling, external engine of iccoler K44: Power outet, instrument panel, 120-volt KNP: Cooling, external renamission oil cooler KW5: Alternator, 220 anps L82: Engine, 6.3L EcoTec3 V8 S1: 1269/70R17C all-errain, blackwall R06: Wheels, 17* x8* (43.2 cm x 20.3 cm) Ultra Silver painted ateel R1M: The, spare, L7265/70R17C, all-errain, blackwall RV6: Transmission, 6-speed automatic, electronically controlled NC2: Sid Plates CV1: Fac vision Camera VR6: Recore vision Camera VR6: Wheels, 17* x8* (43.2 cm x 20.3 cm) Ultra	11			
VM: Special Service Package \$525.00 \$477.75 AC: Seats, from 40/20/40 split-bench AQQ, Remote Kayless Entry, with 2 transmitters AQQ, Remote Kayless Entry, with 2 transmitters AU3: Door locks, power BG9 Floor covering, rubberized-vinyl Seats, power CSY: GWW, 7100 Ibs. (\$221 kg) DLF: Micros, outside heated power-adjustable Seats, power E63: Durabed, pickup bed Feis: Finisatons, Federal requirements G80: Auto-locking rear differential GU8: Rear axle, 3.42 ratio IOR: Audie system, Chevrotet Infolainment 3 system JHD: HID: Execution information of the system of the system K44: Cruise control, electronio K47: Air filter, heavy-duty KC4: Coling, axtillary external transmission oil cooler KM4: Power cutlet, instrument panel, 120-volt KM4: S1,395.00 \$1,289.45 MVC: Cruise control, electronic ally controlled S1,395.00 \$1,289.45 MVZ: Skid Plates S1,395.00 \$1,289.45 MVZ: Skid Plates S395.00 \$359.45 RC5: Transfer case, Nor-speed S105.25 SAF: <	- Mar	1	GM GlobalConnec	t
AC: Seats, front 40/20/40 split-bench AQQ : Remote Keyless Entry, with 2 transmitters AU3: Door locks, power GG9 : Floor covering, rubberized-vinyl GSY : GWWR, 7100 lbs. (3221 kg) DLF : Mirrors, outside heated power-adjustable EG3 : Durabed, pickup bed FE9 : Emissions, Federal requirements G3: Audo-locking rear differential GU6 : Rear axle, 3.42 ratio IOR : Audio system, Chevrolet Infotainment 3 system JH0 : Hill Descent Control K34 : Cruise control, electronic K37 : Air filter, heavy-duty KC4 : Cooling, external engine oil cooler K43 : Air filter, heavy-duty KC4 : Cooling, external engine oil cooler K44 : Power outlet, instrument panel, 120-volt KN9 : Colling, external engine oil cooler K45 : Air filter, heavy-duty KC4 : Cooling, external engine oil cooler K46 : Power outlet, instrument panel, 120-volt KN9 : Colling, external engine oil cooler K47 : Air filter, heavy-duty KC4 : Cooling, external engine oil cooler K48 : Power outlet, instrument panel, 120-volt KN9 : Colling, external engine oil cooler K45 : Aitemator, 220 amps L82 : Engine, 5.31: EcoTec3 V8 \$1,365.00 \$1,269.45 MYC : Transmission, 6-speed automatic, electronically controlled NQH : Transfer case, two-speed NZZ : Skid Plates QK1 : Tailgate, gate function manual with EZ Lift RC5 : Tries, LT265/70R17C ell-terrain, blackwall RVM : Tries, LT265/70R17C ell-terrain, blackwall RVM : Tries, JT265/70R17C ell-terrain, blackwall RVM : Tries, JT265/70R17C ell-terrain, blackwall RVM : Tre, spars, LT265/70R17, all-terrain, blackwall RVS : LPO, Assist steps - 4' Black - round S775.00 \$705.25 SAF : Tre carrier lock, keyed cylinder lock UTC : Rear Vision Camera V78 : Recovery hooks, front, frame-mounted, Black V78 : BCO Processing Option Z71 : Z11 Of-Road Package \$395.00 \$359.45	FINIA	ا Special Service Package		
AU3 : Door locks, power BG9 : Floor covering, nubberized-vinyl GS7 : GVWR, 7100 Ibs. (3221 kg) DLF : Mirrors, outside heated power-adjustable E63 : Durabed, pickup bed FE9 : Emissions, Federal requirements G80 : Auto-locking rear differential GU9 : Rear axle, 3.42 ratio IOR : Audio system, Chevrolet Infolainment 3 system JHD : Hill Descent Control K34 : Cruise control, electronic K47 : Air filter, heavy-duly KC4 : Cooling, external engine oil cooler KW5 : Alternator, 220 amps L82 : Engine, 5.3L : EooFacS V8 \$1,395.00 K12 : Fransmission, 6-speed automatic, electronically controlled NC1 : Transmission, 6-speed automatic, electronically controlled NC2 : Skid Plates QK1 : Tailgate, gate function manual with EZ Lift RC6 : Tires, LT265/70R17C all-terrain, blackwall RVM: Tire, apare, LT26	AE7	: Seats, front 40/20/40 split-bench		
BG9: Floor covering, rubben/zed-vinylGSY: GVWR, 7100 lbs. (3221 kg)DLF: Mirrore, outside heated power-adjustableE63: Durabed, pickup bedFE9: Emissions, Federal requirementsG80: Auto-locking rear differentialG40: Auto-locking rear differentialG40: Auto-locking rear differentialG41: Colleg controlK34: Cruise controlK34: Cruise control, electronicK34: Cruise control, electronicK47: Dewer outel, instrument panel, 120-voltKNP: Cooling, auxiliary external transmission oil coolerKW5: Alternator, 220 ampsL82: Engine, 6.31 EcoTec3 V8K74: Transmission, 6-speed automatic, electronically controlledNQC: Transmission, 6-speedNZZ: Skid PlatesGK1: Tailgate, gate function manual with EZ LiftRC6: Tres, LT265/70R17C all-terrain, blackwallRVS: ICPO, Assist steps - 4* Black - roundRVS: ICPO, Assist steps - 4* Black - roundRVS: ICPO, Assist steps - 4* Black - roundS75.00S705.25SAF: Tire carrier lock, keyed cylinder lockUT0: Alarm, Horn Content Theft Deterrent, Disabled.Y76: Recovery hooks, front, frame-mounted, BlackY76: Recovery hooks, front, frame-mo	AQQ	: Remote Keyless Entry, with 2 transmitters		
CSY: GVWR, 7100 lbs. (3221 kg)DLF: Mirrors, outside heated power-adjustableE63: Dursbed, pickup bedFE9: Emissions, Federal requirementsG80: Auto-locking rear differentialG80: Auto-locking rear differentialK41: Dower outlet, instrument panel, 120-voltKNP: Cooling, auxiliary external transmission oil coolerKW5: Alternator, 220 ampsL82: Engine, 6.3.1 EcoTec3 V8K91: Transmission, 6-speed automatic, electronically controlledNQH: Transmission, 726 Signer, 5395.00Signer differential, blackwall <td< td=""><td>AU3</td><td>3 : Door locks, power</td><td></td><td></td></td<>	AU3	3 : Door locks, power		
DLF: Mirrors, outside heated power-adjustableE63: Durabed, plokup bedFE9: Emissions, Federal requirementsG80: Auto-locking rear differentialG40: Rear axle, 3.42 ratioIOR: Audio system, Chevrolet Infolainment 3 systemJHD: Hill Descent ControlK44: Cruise control, electronicK47: Air filter, heavy-dutyKC4: Cooling, external engine oil coolerK48: Cruise control, electronicK47: Air filter, heavy-dutyKC4: Cooling, external transmission oil coolerKW5: Allemator, 220 ampsL82: Engine, 5.3L EcoTec3 V8NYC: Transmission, 6-speed automatic, electronically controlledNZI: Skid PlatesQK1: Taligate, gate function manual with EZ LiftRC5: Tires, LT265/70R17C all-terrain, blackwallRVS: L20, Assist steps - 4" Black - roundSY75.00\$705.25SAF: Tire carrier lock, keyed cylinder lockUTQ: Alarm, Horn Content Theft Deterrent, Disabled.VK6: SEO Processing OptionVK6: SEO Processing OptionZY1: Z71 Off-Road PackageS49.50S49.50S49.50S49.50S49.50S49.52Z82: Trailering PackageS49.50S49.52S49.52S49.52S49.53S	BG	e : Floor covering, rubberized-vinyl		
E63: Durabed, pickup bedFE9: Emissions, Federal requirementsG80: Auto-locking rear differentialGU6: Rear axle, 3.42 ratioIOR: Audio system, Chevolet Infotainment 3 systemJHD: Hill Descent ControlK34: Cruise control, electronicK47: Air filter, heavy-dulyKC4: Cooling, external engine oil coolerK44: Power outlet, instrument panel, 120-voltKNP: Cooling, auxiliary external transmission oil coolerKW5: Alternator, 220 ampsL82: Engine, 5.3L EcoTec3 V8S1,395.00S1,269.45MYC: Transmission, 6-speed automatic, electronically controlledNQH: Transfer case, two-speedNZ2: Skid PlatesQK1: Tailgate, standardQT5: Tailgate, gate function manual with EZ LiftRC6: Tires, LT265/70R17C all-terrain, blackwallRV9: LPO, Assist steps - 4' Black - roundSY75.00\$705.25SAF: The carrier lock, keyed cylinder lockUT0: Alarm, Horn Content Theft Deterrent, Disabled.V76: Recovery hooks, front, frame-mounted, BlackYK6: SEO Processing OptionYT6: Recovery hooks, front, frame-mounted, BlackYK6: S	C5Y	r : GVWR, 7100 lbs. (3221 kg)		
FE9: Emissions, Federal requirementsG80: Auto-locking rear differentialGU6: Rear axle, 3.42 ratioIOR: Audio system, Chevrolet Infotainment 3 systemJHD: Hill Descent ControlK34: Crulse control, electronicK47: Air filter, heavy-dulyKC4: Cooling, external engine oil coolerK14: Power outlet, Instrument panel, 120-voltKNP: Cooling, auxillary external transmission oil coolerKW5: Alternator, 220 ampsL82: Engine, 5.3L EcoTec3 V8\$1,395.00NCH: Transmission, 6-speed automatic, electronically controlledNCH: Transfer case, two-speedNZ2: Skid PlatesQK1: Tailgate, gate function manual with EZ LiftRC6: Tires, LT265/70R17: all-terrain, blackwallRV9: LPO, Assist steps - 4" Black - roundSAF: Tire carrier lock, keyed cylinder lockUTQ: Alarm, Horn Content Theft Deterrent, Disabled.V76: Recovery hooks, front, frame-mounted, BlackYK6: SEO Processing OptionZ71: Z71 Off-Road PackageS48: 232: Trailering PackageS49: 242S49: 252S78: 271 Off-Road PackageS49: 282: Trailering PackageS49: 283: 283: 283: 283: 283: 283: 283: 283	DLF	: Mirrors, outside heated power-adjustable		
G80: Auto-locking rear differentialGU6: Rear axle, 3.42 ratioIOR: Audio system, Chevrolet Infotainment 3 systemJHD: Hill Descent ControlK34: Cruise control, electronicK47: Air filter, heavy-dutyKC4: Cooling, external engine oil coolerK14: Power outlet, instrument panel, 120-voltKNP: Cooling, auxiliary external transmission oil coolerKW5: Alternator, 220 ampsL82: Engine, 5.3L EcoTec3 V8NC4: Transfiston, 6-speed automatic, electronically controlledNC4: Transfistor, 6-speed automatic, electronically controlledNC4: Transfier case, two-speedNC4: Transfier case, two-speedNC5: Trees, LT265/70R17C all-terrain, blackwallRC5: Trees, LT265/70R17C all-terrain, blackwallRC5: LPO, Assist steps - 4* Black - roundRV5: LPO, Assist steps - 4* Black - roundS775.00S705.25SA: F: Tire carrier lock, keyed cylinder lockUTQ: Alarm, Horn Content Theft Deterrent, Disabled.V76: Recovery hooks, front, frame-mounted, BlackV76: Recovery hooks, front, frame-mounted, BlackY76: SEO Processing OptionZ71: Z71 Off-Road PackageZ82: Trailering PackageS945.00\$359.45	E63	3 : Durabed, pickup bed		
GU6 : Rear axle, 3.42 ratioIOR : Audio system, Chevrolet Infotainment 3 systemJHD : Hill Descent ControlK34 : Cruise control, electronicK47 : Air filter, heavy-dutyKC4 : Cooling, external engine oil coolerK14 : Power outlet, instrument panel, 120-voltKNP : Cooling, auxiliary external transmission oil coolerKW5 : Alternator, 220 ampsL82 : Engine, 5.3L EcoTec3 V8KYC : Transmission, 6-speed automatic, electronically controlledNCH : Transfer case, two-speedNZZ : Skid PlatesQK1 : Tailgate, standardQT5 : Tailgate, gate function manual with EZ LiftRC5 : Tires, LT265/70R17C all-terrain, blackwallRVS : LPO, Assit ateps - 4* Black - roundRVS : LPO, Assit ateps - 4* Black - roundVT6 : Recovery hooks, front, frame-mounted, BlackV76 : Recovery hooks, front, frame-mounted, BlackV76 : Recovery hooks, front, frame-mounted, BlackYK8 : LPO Processing OptionZ71 : Z71 Off-Road PackageZ82 : Trailering PackageS455.282	FES) : Emissions, Federal requirements		
IOR : Audio system, Chevrolet Infotainment 3 systemJHD : Hill Descent ControlK34 : Cruise control, electronicK47 : Air filter, heavy-dulyKC4 : Cooling, external engine oil coolerK14 : Power outlet, instrument panel, 120-voltKNP : Cooling, auxiliary external transmission oil coolerKW5 : Alternator, 220 ampsL82 : Engine, 5.3L EcoTec3 V8\$1,395.00NC2 : Transmission, 6-speed automatic, electronically controlledNC4 : Transfer case, two-speedNZ2 : Skid PlatesQK1 : Tailgate, gate function manual with EZ LiftRC5 : Tires, LT265/70R17 call-terrain, blackwallRN5 : LPC, Assist steps - 4* Black - roundRN5 : LPC, Assist steps - 4* Black - roundSAF: Tire carrier lock, keyed cylinder lockUTG : Rear Vision CameraV76 : Recovery hooks, front, frame-mounted, BlackYK6 : SEO Processing OptionZ71 : Z71 Off-Road PackageZ82 : Trailering PackageS485.95S28 : Trailering Package	, G80) : Auto-locking rear differential		
JHD : Hill Descent ControlK34 : Crulse control, electronicK47 : Air filter, heavy-dutyKC4 : Cooling, external engine oil coolerK14 : Power outlet, instrument panel, 120-voltKNP : Cooling, auxiliary external transmission oil coolerKW5 : Alternator, 220 ampsL82 : Engine, 5.3L EcoTec3 V8MYC : Transmission, 6-speed automatic, electronically controlledNCH : Transfer case, two-speedNZZ : Skid PlatesQK1 : Tailgate, gate function manual with EZ LiftRC5 : Tires, LT265/70R17C all-terrain, blackwallRNS : LPC, Assist steps - 4* Black - roundSY75.00SAF: Tire carrier lock, keyed cylinder lockUTG : Alarm, Hom Content Theft Deterrent, Disabled.V76 : Recovery hooks, front, frame-mounted, BlackV76 : SEO Processing OptionZ71 : Z71 Off-Road PackageZ82 : Trailering PackageS45 : Z82 : Trailering PackageS45 : Z82 : Trailering PackageS45 : Z82 : Trailering PackageS45 : Z80 : Sa5 : Z82 : Trailer Trailer Trailering S12S45 : Z80 : Z82 : Trailer		· · ·		
K34 : Cruise control, electronicK47 : Air filter, heavy-dutyKC4 : Cooling, external engine oil coolerK14 : Power outlet, instrument panel, 120-voltKNP : Cooling, auxiliary external transmission oil coolerKVV5 : Alternator, 220 ampsL82 : Engine, 5.3L EcoTec3 V8\$1,395.00KYC : Transmission, 6-speed automatic, electronically controlledNCH : Transfer case, two-speedNZZ : Skid PlatesQK1 : Tailgale, standardQT5 : Tailgale, gate function manual with EZ LiftRC5 : Tires, LT265/70R17C all-terrain, blackwallS395.00\$359.45RD6 : Wheels, 17" x 8" (43.2 cm x 20.3 cm) Ultra Silver painted steelRHM : Tire, spare, LT265/70R17, all-terrain, blackwallRV5 : LPO, Assist steps - 4" Black - round\$775.00\$705.25SAF : Tire carrier lock, keyed cylinder lockUT0 : Alarm, Horn Content Theft Deterrent, Disabled.V76 : Recovery hooks, front, frame-mounted, BlackYK6 : SEO Processing OptionZ71 : Z71 Off-Road PackageS495.00\$359.45Z82 : Trailering Package\$395.00\$359.45	IOF	र : Audio system, Chevrolet Infotainment 3 system		
K47 : Air filter, heavy-dutyKC4 : Cooling, external engine oil coolerK14 : Power outlet, instrument panel, 120-voltKNP : Cooling, auxiliary external transmission oil coolerKW5 : Alternator, 220 ampsL82 : Engine, 5.3L EcoTec3 V8\$1,395.00KYC : Transmission, 6-speed automatic, electronically controlledNQH : Transfer case, two-speedNZZ : Skid PlatesQK1 : Tailgate, standardQT5 : Tailgate, gate function manual with EZ LiftRC6 : Tires, LT265/70R17C all-terrain, blackwallRD6 : Wheels, 17" x 8" (43.2 cm x 20.3 cm) Ultra Sliver painted steelRHM : Tire, spare, LT265/70R17, all-terrain, blackwallRV5 : LPO, Assist steps - 4" Black - round\$775.00\$705.25SAF : Thre carrier lock, keyed cylinder lockUTQ : Alarm, Horn Content Theft Deterrent, Disabled.\$76 : Recovery hooks, front, frame-mounted, BlackYK6 : SEO Processing OptionZ71 : Z71 Off-Road Package\$945.00\$945.00\$945.00\$945.00\$945.00\$945.00\$945.00\$945.00\$945.00	JHC) : Hill Descent Control		
KC4 : Cooling, external engine oil coolerKI4 : Power outlet, instrument panel, 120-voltKNP : Cooling, auxiliary external transmission oil coolerKWS : Alternator, 220 ampsL82 : Engine, 5.3L EcoTec3 V8\$1,395.00MYC : Transmission, 6-speed automatic, electronically controlledNQH : Transfer case, two-speedNZZ : Skid PlatesQK1 : Tailgate, gate function manual with EZ LiftRC5 : Tires, LT265/70R17C all-terrain, blackwallRD6 : Wheels, 17" x 8" (43.2 cm x 20.3 cm) Ultra Sliver painted steelRVS : LPO, Assist steps - 4" Black - roundX775.00SAFF : Tire carrier lock, keyed cylinder lockUTQ : Alarm, Hom Content Theft Deterrent, Disabled.V76 : Recovery hooks, front, frame-mounted, BlackYK6 : SEO Processing OptionZ71 : Z71 Off-Road PackageS495.00 <td>K34</td> <td>t : Cruise control, electronic</td> <td></td> <td></td>	K34	t : Cruise control, electronic		
Kl4 : Power outlet, instrument panel, 120-voltKNP : Cooling, auxiliary external transmission oil coolerKW5 : Alternator, 220 ampsL82 : Engine, 5.3L EcoTec3 V8\$1,395.00MYC : Transmission, 6-speed automatic, electronically controlledNQH : Transfer case, two-speedNZZ : Skid PlatesQK1 : Tailgate, standardQT5 : Tailgate, gate function manual with EZ LiftRC5 : Tires, LT265/70R17C all-terrain, blackwallRD6 : Wheels, 17" x 8" (43.2 cm x 20.3 cm) Ultra Sliver painted steelRHM : Tire, spare, LT265/70R17, all-terrain, blackwallRV5 : LPO, Assist steps - 4" Black - round\$775.00\$705.25SAF : Tire carrier lock, keyed cylinder lockUTQ : Alarm, Horn Content Theft Deterrent, Disabled.\$776 : Recovery hooks, front, frame-mounted, BlackYK6 : SEO Processing OptionZ71 : Z71 Off-Road Package\$945.00\$859.95Z82 : Trailering Package	K47	7 : Air filter, heavy-duty		
KNP : Cooling, auxiliary external transmission oil coolerKW5 : Alternator, 220 ampsL82 : Engine, 5.3L EcoTec3 V8\$1,395.00\$1,269.45MYC : Transmission, 6-speed automatic, electronically controlled\$1,269.45NQH : Transfer case, two-speed	KC4	4 : Cooling, external engine oil cooler		
KW5 : Alternator, 220 ampsL82 : Engine, 5.3L EcoTec3 V8\$1,395.00\$1,269.45MYC : Transmission, 6-speed automatic, electronically controlled	KI	4 : Power outlet, instrument panel, 120-volt		
L82 : Engine, 5.3L EcoTec3 V8\$1,395.00\$1,269.45MYC : Transmission, 6-speed automatic, electronically controlledNQH : Transfer case, two-speedNZZ : Skid PlatesQK1 : Tailgate, standardQK1 : Tailgate, gate function manual with EZ LiftRC5 : Tires, LT265/70R17C all-terrain, blackwall\$395.00RD6 : Wheels, 17" x 8" (43.2 cm x 20.3 cm) Ultra Sliver painted steelRHM : Tire, spare, LT265/70R17, all-terrain, blackwallRVS : LPO, Assist steps - 4" Black - round\$775.00\$705.25SAF : Tire carrier lock, keyed cylinder lockUTQ : Alarm, Horn Content Theft Deterrent, Disabled.\$76 : Recovery hooks, front, frame-mounted, BlackYK6 : SEO Processing OptionYM8 : LPO Processing OptionYM8 : LPO Processing OptionZ71 : Z71 Off-Road Package\$945.00\$859.95Z82 : Trailering Package\$395.00\$359.45	KNF	P : Cooling, auxiliary external transmission oll cooler		
LD2LTight, out bottor itMYCTransmission, 6-speed automatic, electronically controlledNQH : Transfer case, two-speedNZZ : Skid PlatesQK1 : Tailgate, standardQT5 : Tailgate, gate function manual with EZ LiftRC5 : Tires, LT265/70R17C all-terrain, blackwallRD6 : Wheels, 17" x 8" (43.2 cm x 20.3 cm) Ultra Silver painted steelRHM : Tire, spare, LT265/70R17, all-terrain, blackwallRVS : LPO, Assist steps - 4" Black - round\$775.00\$775.00\$775.00\$765.25SAF : Tire carrier lock, keyed cylinder lockUTQ : Alarm, Horn Content Theft Deterrent, Disabled.\$776.00\$68.25UVC : Rear Vision Camera\$776 : Recovery hooks, front, frame-mounted, BlackYK6 : SEO Processing OptionYM8 : LPO Processing OptionZ71 : Z71 Off-Road Package\$945.00\$359.45	KW	5 : Alternator, 220 amps		
NQH : Transfer case, two-speedNZZ : Skid PlatesQK1 : Tailgate, standardQT5 : Tailgate, gate function manual with EZ LiftRC5 : Tires, LT265/70R17C all-terrain, blackwallRD6 : Wheels, 17" x 8" (43.2 cm x 20.3 cm) Ultra Sliver painted steelRHM : Tire, spare, LT265/70R17, all-terrain, blackwallRVS : LPO, Assist steps - 4" Black - roundRVS : LPO, Assist steps - 4" Black - round\$775.00\$705.25SAF : Tire carrier lock, keyed cylinder lockUTQ : Alarm, Horn Content Theft Deterrent, Disabled.\$75.00\$68.25UVC : Rear Vision Camera\$76 : Recovery hooks, front, frame-mounted, BlackYK6 : SEO Processing OptionYM8 : LPO Processing OptionZ71 : Z71 Off-Road Package\$945.00\$395.00\$395.01Z82 : Trailering Package\$395.02\$395.03	L8:	2 : Engine, 5.3L EcoTec3 V8	\$1,395.00	\$1,269.45
NZZ : Skid PlatesQK1 : Tailgate, standardQT5 : Tailgate, gate function manual with EZ LiftRC5 : Tires, LT265/70R17C all-terrain, blackwall\$395.00\$359.45RD6 : Wheels, 17" x 8" (43.2 cm x 20.3 cm) Ultra Sliver painted steelRHM : Tire, spare, LT265/70R17, all-terrain, blackwallRVS : LPO, Assist steps - 4" Black - round\$775.00\$705.25SAF : Tire carrier lock, keyed cylinder lockUTQ : Alarm, Horn Content Theft Deterrent, Disabled.\$75.00\$68.25UVC : Rear Vision Camera\$76 : Recovery hooks, front, frame-mounted, Black\$75.00\$68.25YK6 : SEO Processing Option\$771 : Z71 Off-Road Package\$945.00\$859.95Z82 : Trailering Package\$395.00\$359.45	MYC	C: Transmission, 6-speed automatic, electronically controlled		
QK1 : Tailgate, standardQT5 : Tailgate, gate function manual with EZ LiftRC5 : Tires, LT265/70R17C all-terrain, blackwall\$395.00\$359.45RD6 : Wheels, 17" x 8" (43.2 cm x 20.3 cm) Ultra Sliver painted steelRHM : Tire, spare, LT265/70R17, all-terrain, blackwallRVS : LPO, Assist steps - 4" Black - round\$775.00\$705.25SAF : Tire carrier lock, keyed cylinder lockUTQ : Alarm, Horn Content Theft Deterrent, Disabled.\$75.00\$68.25UVC : Rear Vision Camera\$76 : Recovery hooks, front, frame-mounted, BlackYK6 : SEO Processing OptionYM8 : LPO Processing OptionZ71 : Z71 Off-Road Package\$945.00\$859.95Z82 : Trailering Package\$395.00\$359.45	NQ	H : Transfer case, two-speed		
QT5 : Tailgate, gate function manual with EZ LiftRC5 : Tires, LT265/70R17C all-terrain, blackwall\$395.00\$359.45RD6 : Wheels, 17" x 8" (43.2 cm x 20.3 cm) Ultra Sliver painted steelRHM : Tire, spare, LT265/70R17, all-terrain, blackwallRVS : LPO, Assist steps - 4" Black - round\$775.00\$705.25SAF : Tire carrier lock, keyed cylinder lockUTQ : Alarm, Horn Content Theft Deterrent, Disabled.\$75.00\$68.25UVC : Rear Vision Camera\$76 : Recovery hooks, front, frame-mounted, BlackYK6 : SEO Processing OptionYM8 : LPO Processing OptionYM8 : LPO Processing Option271 : Z71 Off-Road Package\$945.00\$859.95Z82 : Trailering Package\$395.00\$359.45	NZ	Z : Skid Plates		
RC5 : Tires, LT265/70R17C all-terrain, blackwall\$395.00\$359.45RD6 : Wheels, 17" x 8" (43.2 cm x 20.3 cm) Ultra Silver painted steelRHM : Tire, spare, LT265/70R17, all-terrain, blackwallRVS : LPO, Assist steps - 4" Black - round\$775.00\$AF : Tire carrier lock, keyed cylinder lockUTQ : Alarm, Horn Content Theft Deterrent, Disabled.\$75.00V76 : Rear Vision Camera\$75.00V76 : Rear Vision CameraV76 : SEO Processing OptionYM8 : LPO Processing OptionZ71 : Z71 Off-Road Package\$945.00\$859.95\$359.45	QK	1 : Tailgate, standard		
RD6 : Wheels, 17" x 8" (43.2 cm x 20.3 cm) Ultra Silver painted steelRHM : Tire, spare, LT265/70R17, all-terrain, blackwallRVS : LPO, Assist steps - 4" Black - round\$775.00\$775.00\$775.00SAF : Tire carrier lock, keyed cylinder lockUTQ : Alarm, Horn Content Theft Deterrent, Disabled.\$775.00\$68.25UVC : Rear Vision CameraV76 : Recovery hooks, front, frame-mounted, BlackYK6 : SEO Processing OptionYM8 : LPO Processing OptionZ71 : Z71 Off-Road Package\$945.00\$859.95Z82 : Trailering Package	QT	5 : Tailgate, gate function manual with EZ Lift		
RHM : Tire, spare, LT265/70R17, all-terrain, blackwallRVS : LPO, Assist steps - 4" Black - round\$775.00\$705.25SAF : Tire carrier lock, keyed cylinder lockUTQ : Alarm, Horn Content Theft Deterrent, Disabled.\$75.00\$68.25UVC : Rear Vision Camera </td <td>RC</td> <td>5 : Tires, LT265/70R17C all-terrain, blackwall</td> <td>\$395.00</td> <td>\$359.45</td>	RC	5 : Tires, LT265/70R17C all-terrain, blackwall	\$395.00	\$359.45
RVS : LPO, Assist steps - 4" Black - round\$775.00\$705.25SAF : Tire carrier lock, keyed cylinder lockUTQ : Alarm, Horn Content Theft Deterrent, Disabled.\$75.00\$68.25UVC : Rear Vision CameraV76 : Recovery hooks, front, frame-mounted, BlackYK6 : SEO Processing OptionYM8 : LPO Processing OptionZ71 : Z71 Off-Road Package\$945.00\$859.95Z82 : Trailering Package\$395.00\$359.45	RD	6 : Wheels, 17" x 8" (43.2 cm x 20.3 cm) Ultra Silver painted steel		
SAF : Tire carrier lock, keyed cylinder lockUTQ : Alarm, Horn Content Theft Deterrent, Disabled.\$75.00\$68.25UVC : Rear Vision CameraV76 : Recovery hooks, front, frame-mounted, Black	RHM	1 : Tire, spare, LT265/70R17, all-terrain, blackwall	· · · ·	
UTQ : Alarm, Horn Content Theft Deterrent, Disabled.\$75.00\$68.25UVC : Rear Vision CameraV76 : Recovery hooks, front, frame-mounted, Black	RV	S : LPO, Assist steps - 4" Black - round	\$775.00	\$705.25
UVC : Rear Vision Camera V76 : Recovery hooks, front, frame-mounted, Black YK6 : SEO Processing Option YM8 : LPO Processing Option Z71 : Z71 Off-Road Package \$945.00 \$859.95 Z82 : Trailering Package \$395.00 \$359.45	SA	F : Tire carrier lock, keyed cylinder lock		
V76 : Recovery hooks, front, frame-mounted, BlackYK6 : SEO Processing OptionYM8 : LPO Processing OptionZ71 : Z71 Off-Road Package\$945.00\$859.95Z82 : Trailering Package\$395.00\$359.45	UTO	2 : Alarm, Horn Content Theft Deterrent, Disabled.	\$75.00	\$68.25
YK6 : SEO Processing Option YM8 : LPO Processing Option Z71 : Z71 Off-Road Package \$945.00 \$859.95 Z82 : Trailering Package \$395.00 \$359.45	UV	C : Rear Vision Camera		
YM8 : LPO Processing Option Z71 : Z71 Off-Road Package \$945.00 \$859.95 Z82 : Trailering Package \$395.00 \$359.45	٧7	6 : Recovery hooks, front, frame-mounted, Black		
Z71 : Z71 Off-Road Package \$945.00 \$859.95 Z82 : Trailering Package \$395.00 \$359.45	ΥK	6 : SEO Processing Option		
Z82 : Trailering Package \$395.00 \$359.45	YM	8 : LPO Processing Option		
202. Hunding Landge	Z7	1 : Z71 Off-Road Package	\$945.00	\$859.95
	Z8	2 : Trailering Package	\$395.00	\$359.45
ZEQ. WITHER Conventioned Flags		Q : WT Fleet Convenience Package	\$695.00	\$632.45

† North American Order Workbench is intended solely for business use by GM Dealers. Pricing shown is for illustration purposes only. Refer to GMPricing.com for official GM Price schedules. GM pricing is subject to change by GM at anytime, without notice. The GSA Price Level is for GM use only.

Order Workbench: FAQs Site Map

© 2008 General Motors. All Rights Reserved.

1



1. Iⁿ

:

Marysville, KS 86508

1406 Center 562-2383

CITY OF MARVSVILLE (2021) 1500 DOUBLE CAB 4X4 W/T

. MSRP - \$39320.00

TOTAL

COMMERCIAL FLEET \$28,044.00 BID PRICE

BUICK



Will's Vehicle

72

05-111

Configure a New Vehicle: View Summary

Order ID# [ZHPFMD] was successfully submitted as of 10:13 AM , 01/04/2021

GM Business Associate Information

6

		، او ها ها او ها او او ها او ها او ها او ها ها ها او ها او ها او ها او ها او ها او ها	
Charge-to BAC: 111863	Ch	arge-to BFC: 1	Order-Through BAC:
Ship-to BAC: 111863		Ship-to BFC: 1	
Contact Name:		DAN:	
Phone#:		Stock No:	
odel Information			· · · · · · · · · · · · · · · · · · ·
Model Year: 2021	Distrib	. Entity: FLT Fleet	Order Type: FBC-Fleet Political Subdivision
Division: CHEVROLET	- Allocation	Group: CLDDBL	
TRUCK			
Model: CK10753 - 1	500 Silverado: 4WD St	andard Box Double Ca	b
leet Information			
Primary FAN: 000981235	End User FAN:		
BID Number:	BID Item #:		

د د به به به به ما ه ها به ما ما ها ها به به به م

PO Number:

OrderWORKBENCH

Configuration Information

H

PEG: 1WT Primary Color: GAZ - Summit White Engine: LV3 - Engine, 4.3L EcoTec3 V6 Transmission: MYC - Transmission, 6-speed automatic, electronically controlled Trim: H1T - Jet Black, Cloth seat trim Emissions: FE9 - Emissions, Federal requirements

Requested TPW:

Options: AE7, AKO, AQQ, AU3, BG9, C49, C5W, CGN, DLF, DP6, E63, FE9, GU6, IOR, K34, KC4, KI4, KW7, LV3, MYC, PCV, PEB, PQA, QDV, QK1, QT5, RD6, SAF, UVC, V46, V76, VJH, VQO, XCQ, YM8, Z82

Options	
AE7: Seats, front 40/20/40 split-bench	
AKO: Glass, deep-tinted	
AQQ: Remote Keyless Entry, with 2 transmitters	
AU3: Door locks, power	
BG9: Floor covering, rubberized-vinyl	
C49: Defogger, rear-window electric	
C5W: GVWR, 7000 lbs. (3175 kg)	
CGN: Chevytec spray-on bedliner, Black with Chevrolet logo	
DLF: Mirrors, outside heated power-adjustable	
DP6: Mirror caps, painted	
E63: Durabed, pickup bed	
FE9: Emissions, Federal requirements	
GU6: Rear axle, 3.42 ratio	
IOR: Audio system, Chevrolet Infotainment 3 system	
K34: Cruise control, electronic	
KC4: Cooling, external engine oil cooler	
KI4: Power outlet, instrument panel, 120-volt	
KW7: Alternator, 170 amps	74

OrderWORKBENCH

LV3: Engine, 4.3L EcoTec3 V6

H

MYC: Transmission, 6-speed automatic, electronically controlled

PCV: WT Convenience Package

PEB: WT Value Package

PQA: WT Safety Package

QDV: Tires, 265/70R17 all-terrain, blackwall

QK1: Tailgate, standard

QT5: Tailgate, gate function manual with EZ Lift

RD6: Wheels, 17" x 8" (43.2 cm x 20.3 cm) Ultra Silver painted steel

SAF: Tire carrier lock, keyed cylinder lock

UVC: Rear Vision Camera

V46: Bumper, front chrome

V76: Recovery hooks, front, frame-mounted, Black

VJH: Bumper, rear chrome

VQO: LPO, Black work step

XCQ: Tire, spare 265/70R17SL all-season, blackwall

YM8: LPO Processing Option

Z82: Trailering Package

___: Option/package discount

+ North American Order Workbench is intended solely for business use by GM Dealers. Pricing shown is for illustration purposes only. Refer to GMPricing.com for official GM Price schedules. GM pricing is subject to change by GM at anytime, without notice. The GSA Price Level is for GM use only.

2021 Ford F-150 SuperCab XL 4X4

- 5.0L V8 Engine
- 10 Speed Automatic Transmission
- 8' Bed
- Oxford White Exterior
- Medium Dark Slate 40/20/40 Cloth Interior
- 101A XL Package
- Class IV Trailer Tow Pkg
- Power Equipment Group
- 17" Silver Steel Wheels
- Tough Bed Spray In Bedliner
- Skid Plates
- Reverse Sensing System
- Fog Lamps
- Power Sideview Mirrors w/ Heat
- Black Platform Running Boards
- 3.31 Non-Limited Slip Rear Axle
- 265/70R17 All Terrain Tires
- Black Vinyl Floor Covering
- Cruise Control
- SYNC 4

Sell Price: \$31,354.00

Will's Vehicle

PRE-OWNED 2017 CHEVROLET SILVERADO 1500 Double Cab Standard Box 4-Wheel Drive LT Z71

VIN: 1GCVKREC7HZ403567 STOCK NUMBER: 84809

PRICE \$34,889

See Important Disclosures Here

>

🔊 BUICK

<

<





CARRIAGE MOTORS Call:



Specifications

STOCK NUMBER	84809
MILES	25,605
ENGINE	V8
INTERIOR	JET BLACK
MODEL CODE	СК15753
TRANSMISSION	AUTOMATIC
VIN	1GCVKREC7HZ403567

▲ Only 1 vehicle like this remaining

Vehicle At A Glance



FUEL ECONOMY 16 CITY / 22 HWY



EXTERIOR COLOR



MILEAGE
25,605 MILES



INTERIOR COLOR JET BLACK



0

ENGINE DATA **V8**

Vehicle Description

Odometer is 13346 miles below market average! White 2017 Chevrolet Silverado 1500 LT 4WD 6-Speed Automatic Electronic with Overdrive V8 6-Speed Automatic Electronic with Overdrive, 4WD.

Call or email us today to schedule your test drive!

Awards:

ຳ ົ າ17 KBB.com 10 Most Awarded Brands

RIAGE MOTORS. Downtown Beatrice for over 40 years. A GOOD DEAL BETTER!!

Reviews:

* Quick acceleration and strong towing/hauling ability thanks to available V8 engines; front seats are comfortable for long drives; cabin is pleasingly quiet at highway speeds; long list of available options allow for extensive customization. Source: Edmunds

Specifications

Entertainment

6-speaker audio system

 Audio system, Chevrolet MyLink Radio with 8" diagonal color touch-screen, AM/FM stereo with seek-and-scan and digital clock, includes Bluetooth streaming audio for music and select phones;
 USB ports: auxiliarv iack: voice-activated technology for radio and phone: and Shop with the ability

Exterior

- Active aero shutters, front
- Bumper, front body color
- Bumper, rear body-color, with CornerSteps

Interior

- Air conditioning, single-zone
- Assist handle, front passenger on A-pillar
- Cruise control, electronic with set and resume speed, steering wheel-mounted

Mechanical

- Air cleaner, high-capacity
- Alternator, 150 amps
- Battery, heavy-duty 730 cold-cranking amps/70 Amp-hr, maintenance-free with rundown

Safety

 Airbags, dual-stage frontal airbags for driver and front outboard passenger; Seat-mounted sideimpact airbags for driver and front outboard passenger; Head-curtain airbags for front and rear outboard seating positions; Includes front outboard Passenger Sensing System for frontal outboard passenger airbag (Always use safety belts and child restraints. Children are safer when properly

Featured Equipment

- 150 Amp Alternator
- 3.42 Rear Axle Ratio
- 4-Wheel Disc Brakes

79

Options

AIR CONDITIONING, DUAL-ZONE AUTOMATIC CLIMATE CONTROL Only available on Crew Cab and Double Cab models. (Included and only available with (PCM) LT Convenience Package, (PDA) Texas Edition or (PDU) All Star Edition.) (CJ2)

ALL STAR EDITION for Crew Cab and Double Cab. includes (AG1) driver 10-way power seat

▼

Purchase Inquiry

* = required

Contact Information

Last Name*
Day Phone
(###) ###-####
Message Text

Submit

Tax, title, license and dealer fees (unless itemized above) are extra. Not available with special finance or lease offers. MPG estimates on this website are EPA estimates; your actual mileage may vary. For used vehicles, MPG estimates are EPA estimates for the vehicle when it was new. The EPA periodically modifies its MPG calculation methodology; all MPG estimates are based on the methodology in effect when the vehicles were new (please see the Puel Economy portion of the EPAPs website for details, including a MPG recalculation tool).

The features and options listed are for the new 2017 Chevrolet Silverado 1500 and may not apply to this specific vehicle.

Learn About This Used 2017 Chevrolet Silverado 1500 Truck In Beatrice

Come to Carriage Motors for an amazing deal on this Chevrolet Silverado 1500 Double Cab Standard Box 4el Drive LT Z71 in Beatrice. This model is equipped with a V8 engine, Automatic transmission, and is shed in Summit White paint. No matter what you're looking for in a vehicle, you can be sure that our sales

CASH & BUDGET STATEMENT December 2020											
Fund	Begin Bal	Revenue	Expenses	Journal Entries	End Bal	Budget	YTD Rev	YTD Exp	Remaining	% Spent	
General*	957,116.46	109,307.84	250,393.91	50.00	816,080.39	3,182,086	2,588,919.64	2,536,349.13	645,736.87	79.71%	
Administration			40,959.81			450,515		406,503.97	44,011.03	90.23%	
Police			79,998.52			687,370		627,021.25	60,348.75	91.22%	
Municipal Court			5,863.77			71,671		53,242.61	18,428.39	74.29%	
Fire			6,264.83			533,765		156,933.18	376,831.82	29.40%	
Street			38,970.79			527,497		491,737.96	35,759.04	93.22%	
Parks			21,733.99			172,319		176,626.71	(4,307.71)		
Recreation			6,279.11			128,085		100,986.74	27,098.26	78.84%	
Cemetery			20,088.64			147,785		155,112.68	(7,327.68)	104.96%	
Traffic Control			1,945.54			16,500		11,814.30	4,685.70	71.60%	
Health & Safety			13,194.05			168,039		162,026.91	6,012.09	96.42%	
Street Lighting			5,706.22			80,800		67,416.66	13,383.34	83.44%	
Forestry			-			2,150		376.24	1,773.76	17.50%	
Airport Maintenance			2,664.11			17,491		18,978.18	(1,487.18)	108.50%	
Transfers			5,300.00			68,000		81,430.42	(13,430.42)	119.75%	
Art Center/Old PD			-			15,700		3,848.48	11,851.52	24.51%	
Grants/Gifts			1,374.53			8,500		8,269.00	231.00	97.28%	
Tort Liability			-			85,000		13,420.00	71,580.00	15.79%	
Noxious Weed			-			900		49.78	850.22	5.53%	
Water Revenue	742,894.32	64,084.62	95,911.72	34.50	711,101.72	1,436,277	846,840.69	886,433.29	549,843.71	61.72%	
Sewage Revenue	233,551.92	64,729.94	92,097.76	8.10	206,192.20	1,097,284	712,544.75	898,540.29	198,743.71	81.89%	
Street & Highway	58,957.85	9.36	1,571.78	-	57,395.43	143,451	85,285.80	74,262.54	69,188.46	51.77%	
Bond & Interest	27,750.48	4.41	-	-	27,754.89	259,591	28,630.80	231,065.42	28,525.58	89.01%	
Bond & Interest #1	146,148.00	13,273.21	-	-	159,421.21	327,594	146,211.45	166,443.46	161,150.54	50.81%	
Bond & Interest #1A	45,500.55	4,010.22	-	-	49,510.77	99,213	45,516.36	49,379.56	49,833.44	49.77%	
Industrial	172,282.34	27.36	2,500.00	-	169,809.70	167,638	34,176.92	12,500.00	155,138.00	7.46%	
Library	-	-	-	-	-	210,850	202,994.40	210,333.28	516.72	99.75%	
Library Employee Benefit	-	-	-	-	-	97,000	92,856.13	95,927.96	1,072.04	98.89%	
Swimming Pool Sales Tax	260,659.93	100,339.94	1,851.37	-	359,148.50	3,096,373	1,188,774.05	2,749,814.29	346,558.71	88.81%	
Special Parks and Rec	26,174.36	1,978.85	-	-	28,153.21	30,227	13,644.04	12,717.21	17,509.79	42.07%	
Employee Benefit	197,391.29	52.72	70,316.26	-	127,127.75	676,830	364,126.62	479,139.58	197,690.42	70.79%	
Transient Guest Tax	36,875.63	205.81	1,245.69	-	35,835.75	78,702	59,319.80	37,891.75	40,810.25	48.15%	
Sales Tax	774,863.70	167,287.28	46,267.86	-	895,883.12	1,352,342	942,653.26	715,860.96	636,481.04	52.93%	
TOTAL	3,680,166.83	525,311.56	562,156.35	92.60	3,643,414.64	12,255,458	7,352,494.71	9,156,658.72	3,098,799.28	74.71%	

CASH & BUDGET STATEMENT (NON BUDGET FUNDS)														
December 2020														
Fund		Begin Bal		Revenue		Expenses	Jou	ırnal Entry		End Bal		YTD Rev		YTD Exp
Airport Revolving	\$	26,144.47	\$	4.15	\$	-	\$	-	\$	26,148.62	\$	9,485.55	\$	-
Sewer Replacement	\$	664,762.73	\$	8,438.55	\$	-	\$	-	\$	673,201.28	\$	107,640.53	\$	154,550.63
Special Improvement	\$	0.00	\$	-	\$	-	\$	-	\$	0.00	\$	131,400.00	\$	131,661.35
Economic Development	\$	23,366.56	\$	3.50	\$	2,500.00	\$	-	\$	20,870.06	\$	21,344.97	\$	8,500.00
Fire Equipment Reserve	\$	201,584.43	\$	4,332.01	\$	-	\$	-	\$	205,916.44	\$	43,957.06	\$	-
Fire Insurance Proceeds	\$	-	\$	-	\$	-	\$	-	\$	-	\$	-	\$	-
Cemetery Endowment	\$	37,481.62	\$	-	\$	-	\$	-	\$	37,481.62	\$	-	\$	-
Library Revolving	\$	17,105.71	\$	12,000.00	\$	21,899.92	\$	-	\$	7,205.79	\$	207,262.88	\$	185,377.44
Special Law Enforcement	\$	3,495.85	\$	0.56	\$	-	\$	-	\$	3,496.41	\$	4,461.58	\$	4,616.30
Koester Block Maintenance	\$	55,792.25	\$	3,978.82	\$	5,351.26	\$	-	\$	54,419.81	\$	75,759.61	\$	42,934.10
Municipal Equipment Reserve	\$	461,941.39	\$	73.35	\$	5,149.50	\$	-	\$	456,865.24	\$	89,559.07	\$	78,374.67
Capital Improvement	\$	129,612.71	\$	1,020.58	\$	58,093.37	\$	-	\$	72,539.92	\$	131,936.75	\$	77,767.52
Water Utility Reserve	\$	603,438.13	\$	5,095.82	\$	-	\$	-	\$	608,533.95	\$	65,476.29	\$	30,025.00
TOTAL NON-BUDGETED	\$	2,224,725.85	\$	34,947.34	\$	92,994.05	\$	-	\$ 2	2,166,679.14	\$	888,284.29	\$	713,807.01
TOTAL BUDGETED - PG. 1	\$	3,680,166.83	\$	525,311.56	\$	562,156.35	\$	92.60	\$.	3,643,414.64	\$	7,352,494.71	\$	9,156,658.72
GRAND TOTAL	\$	5,904,892.68	\$	560,258.90	\$	655,150.40	\$	92.60	\$:	5,810,093.78	\$	8,240,779.00	\$	9,870,465.73

			STATEMENT 1ber 2020
Fund	Month	YTD	Current Number
	Operating Ratio	Operating Ratio	Position of Days*
Water Revenue	0.668	0.955	\$ 711,101.72 180.71
Sewer	0.703	0.793	\$ 206,192.20 68.59

Month	Year	Beginning	Monthly	Monthly	Journal	Year to Date	Ending	Diffe
		Balance	Receipts	Expenses	Entries	Totals	Balance	
				2020				
January	2020	\$602,122	\$875,342	\$179,278		\$179,278	\$1,298,186	\$690
February		\$1,298,186	\$107,057	\$218,222	\$51	\$397,449	\$1,187,072	(\$11
March		\$1,187,072	\$160,834	\$263,863		\$661,312	\$1,084,043	(\$10:
April		\$1,084,043	\$101,350	\$354,123		\$1,015,435	\$831,270	(\$252
May		\$831,270	\$75,905	\$150,830	\$453	\$1,165,812	\$756,798	(\$74
June		\$756,798	\$770,479	\$203,745		\$1,369,557	\$1,323,532	\$566
July		\$1,323,532	\$98,236	\$220,204		\$1,589,761	\$1,201,564	(\$12 ⁻
August		\$1,201,564	\$61,207	\$170,377		\$1,760,138	\$1,092,393	(\$109
September		\$1,092,393	\$191,539	\$224,681		\$1,984,820	\$1,059,251	(\$33
October		\$1,059,251	\$145,112	\$149,406		\$2,134,226	\$1,054,958	(\$4,
November		\$1,054,958	\$53,384	\$151,226		\$2,285,451	\$957,116	(\$97
December		\$957,116	\$109,308	\$250,394	\$50	\$2,535,795	\$816,080	(\$14
December		Totals	\$2,749,754	\$2,536,349	554.06		und Balance	\$21
		Totals	ψ2,743,734	¢2,330,349 2019	554.00	Change in i	und Dalance	ΨΖI
January	2019	\$458,351	\$912,338	\$231,716	\$31,500.00	\$200,216	\$1,170,473	\$712
February	2013	\$1,170,473	\$77,034	\$183,144	φ 01,000.00	\$383,360	\$1,064,363	(\$106
March				\$222,972		\$606,332	\$988,929	
		\$1,064,363	\$147,538 \$95,982	. ,	(\$0.40)			(\$75 (\$62
April		\$988,929		\$159,006	(\$0.10)	\$765,338	\$925,905	(\$63
May		\$925,905	\$134,724	\$258,474		\$1,023,811	\$802,156	(\$123
June		\$802,156	\$550,376	\$164,726		\$1,188,537	\$1,187,805	\$385
July		\$1,187,805	\$94,363	\$194,054	(\$5.00)	\$1,382,592	\$1,088,109	(\$99
August		\$1,088,109	\$92,909	\$278,509		\$1,661,100	\$902,509	(\$185
September		\$902,509	\$179,661	\$165,261		\$1,826,361	\$916,909	\$14,
October		\$916,909	\$92,490	\$218,126		\$2,044,488	\$791,273	(\$12
November		\$791,273	\$77,468	\$187,152		\$2,231,640	\$681,590	(\$109
December		\$681,590	\$137,533	\$217,001		\$2,448,640	\$602,122	(\$79
		Totals	\$2,592,416	\$2,480,140	\$31,494.90	Change in F	und Balance	\$143
				2018				
January	2018	\$438,966	\$859,941	\$175,498		\$175,498	\$1,123,409	
February	2018	\$1,123,409	\$96,077	\$175,498 \$188,105		\$363,603	\$1,031,381	(\$92
-	2018			\$175,498				(\$92
February	2018	\$1,123,409	\$96,077	\$175,498 \$188,105		\$363,603	\$1,031,381	(\$92 (\$10
February March	2018	\$1,123,409 \$1,031,381	\$96,077 \$142,444	\$175,498 \$188,105 \$152,636		\$363,603 \$516,240	\$1,031,381 \$1,021,189	(\$92 (\$10 (\$15
February March April	2018	\$1,123,409 \$1,031,381 \$1,021,189	\$96,077 \$142,444 \$103,327	\$175,498 \$188,105 \$152,636 \$254,593		\$363,603 \$516,240 \$770,833	\$1,031,381 \$1,021,189 \$869,922	\$684 (\$92 (\$10 (\$15 (\$303 \$337
February March April May	2018	\$1,123,409 \$1,031,381 \$1,021,189 \$869,922	\$96,077 \$142,444 \$103,327 \$99,902	\$175,498 \$188,105 \$152,636 \$254,593 \$403,414	(\$106)	\$363,603 \$516,240 \$770,833 \$1,174,247	\$1,031,381 \$1,021,189 \$869,922 \$566,410	(\$92 (\$10 (\$15 (\$303
February March April May June	2018	\$1,123,409 \$1,031,381 \$1,021,189 \$869,922 \$566,410	\$96,077 \$142,444 \$103,327 \$99,902 \$517,812	\$175,498 \$188,105 \$152,636 \$254,593 \$403,414 \$179,827	(\$106)	\$363,603 \$516,240 \$770,833 \$1,174,247 \$1,354,074	\$1,031,381 \$1,021,189 \$869,922 \$566,410 \$904,395	(\$92 (\$10 (\$15 (\$303 \$337
February March April May June July	2018	\$1,123,409 \$1,031,381 \$1,021,189 \$869,922 \$566,410 \$904,395	\$96,077 \$142,444 \$103,327 \$99,902 \$517,812 \$82,790	\$175,498 \$188,105 \$152,636 \$254,593 \$403,414 \$179,827 \$196,226	(\$106)	\$363,603 \$516,240 \$770,833 \$1,174,247 \$1,354,074 \$1,550,299	\$1,031,381 \$1,021,189 \$869,922 \$566,410 \$904,395 \$790,853	(\$92 (\$10 (\$15 (\$30: \$337 (\$11: (\$49
February March April May June July August	2018	\$1,123,409 \$1,031,381 \$1,021,189 \$869,922 \$566,410 \$904,395 \$790,853	\$96,077 \$142,444 \$103,327 \$99,902 \$517,812 \$82,790 \$102,363	\$175,498 \$188,105 \$152,636 \$254,593 \$403,414 \$179,827 \$196,226 \$151,631	(\$106)	\$363,603 \$516,240 \$770,833 \$1,174,247 \$1,354,074 \$1,550,299 \$1,701,930	\$1,031,381 \$1,021,189 \$869,922 \$566,410 \$904,395 \$790,853 \$790,853	(\$92 (\$10 (\$15 (\$30) \$337 (\$11) (\$49 \$47
February March April May June July August September	2018	\$1,123,409 \$1,031,381 \$1,021,189 \$869,922 \$566,410 \$904,395 \$790,853 \$741,586	\$96,077 \$142,444 \$103,327 \$99,902 \$517,812 \$82,790 \$102,363 \$189,497 \$109,214	\$175,498 \$188,105 \$152,636 \$254,593 \$403,414 \$179,827 \$196,226 \$151,631 \$141,909 \$157,529	(\$106)	\$363,603 \$516,240 \$770,833 \$1,174,247 \$1,354,074 \$1,550,299 \$1,701,930 \$1,843,839 \$2,001,369	\$1,031,381 \$1,021,189 \$869,922 \$566,410 \$904,395 \$790,853 \$741,586 \$789,173 \$740,858	(\$92 (\$10 (\$15 (\$303 \$337 (\$113 (\$49 \$47 (\$48
February March April May June July August September October November	2018	\$1,123,409 \$1,031,381 \$1,021,189 \$869,922 \$566,410 \$904,395 \$790,853 \$741,586 \$789,173 \$740,858	\$96,077 \$142,444 \$103,327 \$99,902 \$517,812 \$82,790 \$102,363 \$189,497 \$109,214 \$77,684	\$175,498 \$188,105 \$152,636 \$254,593 \$403,414 \$179,827 \$196,226 \$151,631 \$141,909 \$157,529 \$227,189	(\$106)	\$363,603 \$516,240 \$770,833 \$1,174,247 \$1,354,074 \$1,550,299 \$1,701,930 \$1,843,839 \$2,001,369 \$2,228,558	\$1,031,381 \$1,021,189 \$869,922 \$566,410 \$904,395 \$790,853 \$741,586 \$789,173 \$740,858 \$591,353	(\$92 (\$10 (\$15 (\$30) \$337 (\$11) (\$49 \$47 (\$48 (\$14)
February March April May June July August September October	2018	\$1,123,409 \$1,031,381 \$1,021,189 \$869,922 \$566,410 \$904,395 \$790,853 \$741,586 \$789,173 \$740,858 \$591,353	\$96,077 \$142,444 \$103,327 \$99,902 \$517,812 \$82,790 \$102,363 \$189,497 \$109,214 \$77,684 \$86,686	\$175,498 \$188,105 \$152,636 \$254,593 \$403,414 \$179,827 \$196,226 \$151,631 \$141,909 \$157,529 \$227,189 \$219,687		\$363,603 \$516,240 \$770,833 \$1,174,247 \$1,354,074 \$1,550,299 \$1,701,930 \$1,843,839 \$2,001,369 \$2,228,558 \$2,448,245	\$1,031,381 \$1,021,189 \$869,922 \$566,410 \$904,395 \$790,853 \$741,586 \$789,173 \$740,858 \$591,353 \$458,351	(\$92 (\$10 (\$15 (\$303 \$337 (\$11; (\$49 \$47 (\$48 (\$14; (\$14;
February March April May June July August September October November	2018	\$1,123,409 \$1,031,381 \$1,021,189 \$869,922 \$566,410 \$904,395 \$790,853 \$741,586 \$789,173 \$740,858	\$96,077 \$142,444 \$103,327 \$99,902 \$517,812 \$82,790 \$102,363 \$189,497 \$109,214 \$77,684	\$175,498 \$188,105 \$152,636 \$254,593 \$403,414 \$179,827 \$196,226 \$151,631 \$141,909 \$157,529 \$227,189 \$219,687 \$2,448,245	(\$106) (\$106)	\$363,603 \$516,240 \$770,833 \$1,174,247 \$1,354,074 \$1,550,299 \$1,701,930 \$1,843,839 \$2,001,369 \$2,228,558 \$2,448,245	\$1,031,381 \$1,021,189 \$869,922 \$566,410 \$904,395 \$790,853 \$741,586 \$789,173 \$740,858 \$591,353	(\$92 (\$10 (\$15 (\$303 \$337 (\$11; (\$49 \$47 (\$48 (\$14; (\$14;
February March April May June July August September October November December		\$1,123,409 \$1,031,381 \$1,021,189 \$869,922 \$566,410 \$904,395 \$790,853 \$741,586 \$789,173 \$740,858 \$591,353 Totals	\$96,077 \$142,444 \$103,327 \$99,902 \$517,812 \$82,790 \$102,363 \$189,497 \$109,214 \$77,684 \$86,686 \$2,467,737	\$175,498 \$188,105 \$152,636 \$254,593 \$403,414 \$179,827 \$196,226 \$151,631 \$141,909 \$157,529 \$227,189 \$219,687 \$219,687 \$2,448,245 2017		\$363,603 \$516,240 \$770,833 \$1,174,247 \$1,354,074 \$1,550,299 \$1,701,930 \$1,843,839 \$2,001,369 \$2,228,558 \$2,448,245 Change in F	\$1,031,381 \$1,021,189 \$869,922 \$566,410 \$904,395 \$790,853 \$741,586 \$789,173 \$740,858 \$591,353 \$458,351 'und Balance	(\$92 (\$10 (\$15 (\$303 \$337 (\$113 (\$49 \$47 (\$48 (\$149 (\$133 \$19
February March April May June July August September October November December	2018	\$1,123,409 \$1,031,381 \$1,021,189 \$869,922 \$566,410 \$904,395 \$790,853 \$741,586 \$789,173 \$740,858 \$591,353 Totals \$423,461	\$96,077 \$142,444 \$103,327 \$99,902 \$517,812 \$82,790 \$102,363 \$189,497 \$109,214 \$77,684 \$86,686 \$2,467,737 \$652,616	\$175,498 \$188,105 \$152,636 \$254,593 \$403,414 \$179,827 \$196,226 \$151,631 \$141,909 \$157,529 \$227,189 \$219,687 \$2,448,245 2017 \$225,983		\$363,603 \$516,240 \$770,833 \$1,174,247 \$1,354,074 \$1,550,299 \$1,701,930 \$1,843,839 \$2,001,369 \$2,228,558 \$2,448,245 Change in F \$225,983	\$1,031,381 \$1,021,189 \$869,922 \$566,410 \$904,395 \$790,853 \$741,586 \$789,173 \$740,858 \$591,353 \$458,351 fund Balance \$850,094	(\$92 (\$10 (\$15 (\$30; \$337 (\$11; (\$49 \$47 (\$48 (\$14; (\$13; \$19 \$426
February March April May June July August September October November December		\$1,123,409 \$1,031,381 \$1,021,189 \$869,922 \$566,410 \$904,395 \$790,853 \$741,586 \$789,173 \$740,858 \$591,353 Totals \$423,461 \$850,094	\$96,077 \$142,444 \$103,327 \$99,902 \$517,812 \$82,790 \$102,363 \$189,497 \$109,214 \$77,684 \$86,686 \$2,467,737 \$652,616 \$92,364	\$175,498 \$188,105 \$152,636 \$254,593 \$403,414 \$179,827 \$196,226 \$151,631 \$141,909 \$157,529 \$227,189 \$227,189 \$219,687 \$2,448,245 2017 \$225,983 \$145,505		\$363,603 \$516,240 \$770,833 \$1,174,247 \$1,354,074 \$1,550,299 \$1,701,930 \$1,843,839 \$2,001,369 \$2,228,558 \$2,448,245 Change in F \$225,983 \$371,488	\$1,031,381 \$1,021,189 \$869,922 \$566,410 \$904,395 \$790,853 \$741,586 \$789,173 \$740,858 \$591,353 \$458,351 Fund Balance \$850,094 \$796,954	(\$92 (\$10 (\$15 (\$30 \$337 (\$11; (\$49 \$47 (\$48 (\$14) (\$13; \$19 \$426 (\$53
February March April May June July August September October November December January February March		\$1,123,409 \$1,031,381 \$1,021,189 \$869,922 \$566,410 \$904,395 \$790,853 \$741,586 \$789,173 \$740,858 \$591,353 Totals \$423,461 \$850,094 \$796,954	\$96,077 \$142,444 \$103,327 \$99,902 \$517,812 \$82,790 \$102,363 \$189,497 \$109,214 \$77,684 \$86,686 \$2,467,737 \$652,616 \$92,364 \$122,163	\$175,498 \$188,105 \$152,636 \$254,593 \$403,414 \$179,827 \$196,226 \$151,631 \$141,909 \$157,529 \$227,189 \$219,687 \$2,448,245 2017 \$225,983 \$145,505 \$134,073		\$363,603 \$516,240 \$770,833 \$1,174,247 \$1,354,074 \$1,550,299 \$1,701,930 \$1,843,839 \$2,001,369 \$2,228,558 \$2,448,245 Change in F \$2225,983 \$371,488 \$505,561	\$1,031,381 \$1,021,189 \$869,922 \$566,410 \$904,395 \$790,853 \$741,586 \$789,173 \$740,858 \$591,353 \$458,351 Fund Balance \$850,094 \$796,954 \$785,043	(\$92 (\$10 (\$15 (\$30; \$337 (\$11; (\$49 \$47 (\$48 (\$14; (\$13; \$19 \$426 (\$53 (\$11)
February March April May June July August September October November December January February March April		\$1,123,409 \$1,031,381 \$1,021,189 \$869,922 \$566,410 \$904,395 \$790,853 \$741,586 \$789,173 \$740,858 \$591,353 Totals \$423,461 \$850,094 \$796,954 \$785,043	\$96,077 \$142,444 \$103,327 \$99,902 \$517,812 \$82,790 \$102,363 \$189,497 \$109,214 \$77,684 \$86,686 \$2,467,737 \$652,616 \$92,364 \$122,163 \$82,766	\$175,498 \$188,105 \$152,636 \$254,593 \$403,414 \$179,827 \$196,226 \$151,631 \$141,909 \$157,529 \$227,189 \$227,189 \$227,189 \$2219,687 \$2,448,245 2017 \$225,983 \$145,505 \$134,073 \$149,755		\$363,603 \$516,240 \$770,833 \$1,174,247 \$1,354,074 \$1,550,299 \$1,701,930 \$1,843,839 \$2,001,369 \$2,228,558 \$2,448,245 Change in F \$2225,983 \$371,488 \$505,561 \$655,316	\$1,031,381 \$1,021,189 \$869,922 \$566,410 \$904,395 \$790,853 \$741,586 \$789,173 \$740,858 \$591,353 \$458,351 Fund Balance \$850,094 \$796,954 \$785,043 \$718,054	(\$92 (\$10 (\$15 (\$30) \$337 (\$11) (\$49 \$47 (\$48 (\$13) \$19 \$426 (\$53 (\$11 (\$66
February March April May June July August September October November December January February March April May		\$1,123,409 \$1,031,381 \$1,021,189 \$869,922 \$566,410 \$904,395 \$790,853 \$741,586 \$789,173 \$740,858 \$591,353 Totals \$423,461 \$850,094 \$796,954 \$785,043 \$718,054	\$96,077 \$142,444 \$103,327 \$99,902 \$517,812 \$82,790 \$102,363 \$189,497 \$109,214 \$77,684 \$86,686 \$2,467,737 \$652,616 \$92,364 \$122,163 \$82,766 \$92,696	\$175,498 \$188,105 \$152,636 \$254,593 \$403,414 \$179,827 \$196,226 \$151,631 \$141,909 \$157,529 \$227,189 \$227,189 \$219,687 \$225,983 \$145,505 \$134,073 \$149,755 \$251,832	(\$106)	\$363,603 \$516,240 \$770,833 \$1,174,247 \$1,354,074 \$1,550,299 \$1,701,930 \$1,843,839 \$2,001,369 \$2,228,558 \$2,448,245 Change in F \$225,983 \$371,488 \$505,561 \$655,316 \$907,148	\$1,031,381 \$1,021,189 \$869,922 \$566,410 \$904,395 \$790,853 \$741,586 \$789,173 \$740,858 \$591,353 \$458,351 fund Balance \$850,094 \$796,954 \$785,043 \$718,054 \$558,918	(\$92 (\$10 (\$15 (\$30 \$337 (\$11 (\$49 \$47 (\$48 (\$14) (\$13 \$19 \$426 (\$53 (\$11 (\$666 (\$15)
February March April May June July August September October November December January February March April May June		\$1,123,409 \$1,031,381 \$1,021,189 \$869,922 \$566,410 \$904,395 \$790,853 \$741,586 \$789,173 \$740,858 \$591,353 Totals \$423,461 \$850,094 \$796,954 \$785,043 \$718,054 \$558,918	\$96,077 \$142,444 \$103,327 \$99,902 \$517,812 \$82,790 \$102,363 \$189,497 \$109,214 \$77,684 \$86,686 \$2,467,737 \$652,616 \$92,364 \$122,163 \$82,766 \$92,696 \$409,849	\$175,498 \$188,105 \$152,636 \$254,593 \$403,414 \$179,827 \$196,226 \$151,631 \$141,909 \$157,529 \$227,189 \$219,687 \$2,448,245 2017 \$225,983 \$145,505 \$134,073 \$149,755 \$251,832 \$206,499		\$363,603 \$516,240 \$770,833 \$1,174,247 \$1,354,074 \$1,550,299 \$1,701,930 \$1,843,839 \$2,001,369 \$2,228,558 \$2,448,245 Change in F \$225,983 \$371,488 \$505,561 \$655,316 \$907,148 \$1,113,647	\$1,031,381 \$1,021,189 \$869,922 \$566,410 \$904,395 \$790,853 \$741,586 \$789,173 \$740,858 \$591,353 \$458,351 Fund Balance \$850,094 \$796,954 \$785,043 \$718,054 \$558,918 \$784,407	(\$92 (\$10 (\$15 (\$30; \$337 (\$11; (\$49 \$47 (\$48 (\$13; \$19 \$426 (\$53 (\$11 (\$66 (\$15; \$225
February March April May June July August September October November December January February March April May June July		\$1,123,409 \$1,031,381 \$1,021,189 \$869,922 \$566,410 \$904,395 \$790,853 \$741,586 \$789,173 \$740,858 \$591,353 Totals \$423,461 \$850,094 \$796,954 \$785,043 \$718,054 \$558,918 \$784,407	\$96,077 \$142,444 \$103,327 \$99,902 \$517,812 \$82,790 \$102,363 \$189,497 \$109,214 \$77,684 \$86,686 \$2,467,737 \$652,616 \$92,364 \$122,163 \$82,766 \$92,696 \$409,849 \$89,245	\$175,498 \$188,105 \$152,636 \$254,593 \$403,414 \$179,827 \$196,226 \$151,631 \$141,909 \$157,529 \$227,189 \$219,687 \$2,448,245 2017 \$225,983 \$145,505 \$134,073 \$149,755 \$251,832 \$206,499 \$171,993	(\$106)	\$363,603 \$516,240 \$770,833 \$1,174,247 \$1,354,074 \$1,550,299 \$1,701,930 \$1,843,839 \$2,001,369 \$2,228,558 \$2,448,245 Change in F \$225,983 \$371,488 \$505,561 \$655,316 \$907,148 \$1,113,647 \$1,285,640	\$1,031,381 \$1,021,189 \$869,922 \$566,410 \$904,395 \$790,853 \$741,586 \$789,173 \$740,858 \$591,353 \$458,351 fund Balance \$850,094 \$796,954 \$785,043 \$718,054 \$558,918 \$784,407 \$701,658	(\$92 (\$10 (\$15 (\$30) \$337 (\$11; (\$49 \$47 (\$48 (\$14) (\$13; \$19 \$426 (\$53 (\$11 (\$666 (\$15) (\$15) \$225 (\$82
February March April May June July August September October November December January February March April May June July August		\$1,123,409 \$1,031,381 \$1,021,189 \$869,922 \$566,410 \$904,395 \$790,853 \$741,586 \$789,173 \$740,858 \$591,353 Totals \$423,461 \$850,094 \$796,954 \$785,043 \$718,054 \$558,918 \$784,407 \$701,658	\$96,077 \$142,444 \$103,327 \$99,902 \$517,812 \$82,790 \$102,363 \$189,497 \$109,214 \$77,684 \$86,686 \$2,467,737 \$652,616 \$92,364 \$122,163 \$82,766 \$92,364 \$122,163 \$82,766 \$92,696 \$409,849 \$89,245 \$95,237	\$175,498 \$188,105 \$152,636 \$254,593 \$403,414 \$179,827 \$196,226 \$151,631 \$141,909 \$157,529 \$227,189 \$219,687 \$2,448,245 2017 \$225,983 \$145,505 \$134,073 \$149,755 \$251,832 \$206,499 \$171,993 \$144,119	(\$106)	\$363,603 \$516,240 \$770,833 \$1,174,247 \$1,354,074 \$1,550,299 \$1,701,930 \$1,843,839 \$2,001,369 \$2,228,558 \$2,448,245 Change in F \$2225,983 \$371,488 \$505,561 \$655,316 \$907,148 \$1,113,647 \$1,285,640 \$1,429,759	\$1,031,381 \$1,021,189 \$869,922 \$566,410 \$904,395 \$790,853 \$741,586 \$789,173 \$740,858 \$591,353 \$458,351 Fund Balance \$850,094 \$796,954 \$785,043 \$718,054 \$558,918 \$784,407 \$701,658 \$652,777	(\$92 (\$10 (\$15 (\$30; \$337 (\$11; (\$49 \$47 (\$48 (\$14; (\$13; \$19 \$426 (\$53 (\$11 (\$666 (\$15; \$225 (\$82 (\$82
February March April May June July August September October November December December January February March April May June July August September		\$1,123,409 \$1,031,381 \$1,021,189 \$869,922 \$566,410 \$904,395 \$790,853 \$741,586 \$789,173 \$740,858 \$591,353 Totals \$423,461 \$850,094 \$796,954 \$785,043 \$718,054 \$558,918 \$784,407 \$701,658 \$652,777	\$96,077 \$142,444 \$103,327 \$99,902 \$517,812 \$82,790 \$102,363 \$189,497 \$109,214 \$77,684 \$86,686 \$2,467,737 \$652,616 \$92,364 \$122,163 \$82,766 \$92,364 \$122,163 \$82,766 \$92,696 \$409,849 \$89,245 \$95,237 \$149,537	\$175,498 \$188,105 \$152,636 \$254,593 \$403,414 \$179,827 \$196,226 \$151,631 \$141,909 \$157,529 \$227,189 \$219,687 \$219,687 \$225,983 \$145,505 \$134,073 \$149,755 \$251,832 \$206,499 \$171,993 \$144,119 \$135,529	(\$106) \$22,139	\$363,603 \$516,240 \$770,833 \$1,174,247 \$1,354,074 \$1,550,299 \$1,701,930 \$1,843,839 \$2,001,369 \$2,228,558 \$2,448,245 Change in F \$2225,983 \$371,488 \$505,561 \$655,316 \$907,148 \$1,113,647 \$1,285,640 \$1,429,759 \$1,565,288	\$1,031,381 \$1,021,189 \$869,922 \$566,410 \$904,395 \$790,853 \$741,586 \$789,173 \$740,858 \$591,353 \$458,351 Fund Balance \$850,094 \$796,954 \$785,043 \$718,054 \$558,918 \$784,407 \$701,658 \$6652,777 \$666,784	(\$92 (\$10 (\$15 (\$30) \$337 (\$11) (\$49 \$47 (\$48 (\$13) \$19 \$426 (\$53 (\$11 (\$666 (\$15) \$225 (\$82 (\$82 (\$48 \$14
February March April May June July August September October November December January February March April May June July August September October		\$1,123,409 \$1,031,381 \$1,021,189 \$869,922 \$566,410 \$904,395 \$790,853 \$741,586 \$789,173 \$740,858 \$591,353 Totals \$423,461 \$850,094 \$796,954 \$785,043 \$718,054 \$558,918 \$784,407 \$701,658 \$652,777 \$666,784	\$96,077 \$142,444 \$103,327 \$99,902 \$517,812 \$82,790 \$102,363 \$189,497 \$109,214 \$77,684 \$86,686 \$2,467,737 \$652,616 \$92,364 \$122,163 \$82,766 \$92,364 \$122,163 \$82,766 \$92,696 \$409,849 \$89,245 \$95,237 \$149,537 \$102,485	\$175,498 \$188,105 \$152,636 \$254,593 \$403,414 \$179,827 \$196,226 \$151,631 \$141,909 \$157,529 \$227,189 \$227,189 \$227,189 \$2219,687 \$2,448,245 2017 \$225,983 \$145,505 \$134,073 \$149,755 \$251,832 \$206,499 \$171,993 \$144,119 \$135,529 \$141,706	(\$106)	\$363,603 \$516,240 \$770,833 \$1,174,247 \$1,354,074 \$1,550,299 \$1,701,930 \$1,843,839 \$2,001,369 \$2,228,558 \$2,448,245 Change in F \$225,983 \$371,488 \$505,561 \$655,316 \$907,148 \$1,113,647 \$1,285,640 \$1,429,759 \$1,565,288 \$1,706,994	\$1,031,381 \$1,021,189 \$869,922 \$566,410 \$904,395 \$790,853 \$741,586 \$789,173 \$740,858 \$591,353 \$458,351 fund Balance \$850,094 \$796,954 \$785,043 \$718,054 \$785,043 \$718,054 \$558,918 \$784,407 \$701,658 \$652,777 \$6666,784 \$627,699	(\$92 (\$10 (\$15 (\$30; \$337 (\$11; (\$49 \$47 (\$48 (\$13; \$19 \$426 (\$53 (\$11 (\$666 (\$15; \$225 (\$82 (\$48 \$14 (\$39
February March April May June July August September October November December December January February March April May June July August September		\$1,123,409 \$1,031,381 \$1,021,189 \$869,922 \$566,410 \$904,395 \$790,853 \$741,586 \$789,173 \$740,858 \$591,353 Totals \$423,461 \$850,094 \$796,954 \$785,043 \$718,054 \$558,918 \$784,407 \$701,658 \$652,777	\$96,077 \$142,444 \$103,327 \$99,902 \$517,812 \$82,790 \$102,363 \$189,497 \$109,214 \$77,684 \$86,686 \$2,467,737 \$652,616 \$92,364 \$122,163 \$82,766 \$92,364 \$122,163 \$82,766 \$92,696 \$409,849 \$89,245 \$95,237 \$149,537	\$175,498 \$188,105 \$152,636 \$254,593 \$403,414 \$179,827 \$196,226 \$151,631 \$141,909 \$157,529 \$227,189 \$219,687 \$219,687 \$225,983 \$145,505 \$134,073 \$149,755 \$251,832 \$206,499 \$171,993 \$144,119 \$135,529	(\$106) \$22,139 \$137	\$363,603 \$516,240 \$770,833 \$1,174,247 \$1,354,074 \$1,550,299 \$1,701,930 \$1,843,839 \$2,001,369 \$2,228,558 \$2,448,245 Change in F \$2225,983 \$371,488 \$505,561 \$655,316 \$907,148 \$1,113,647 \$1,285,640 \$1,429,759 \$1,565,288	\$1,031,381 \$1,021,189 \$869,922 \$566,410 \$904,395 \$790,853 \$741,586 \$789,173 \$740,858 \$591,353 \$458,351 Fund Balance \$850,094 \$796,954 \$785,043 \$718,054 \$558,918 \$784,407 \$701,658 \$6652,777 \$666,784	(\$92 (\$10 (\$15 (\$30; \$337 (\$11; (\$49 \$47 (\$48 (\$13; \$19 \$426 (\$533 (\$11 (\$666 (\$15; \$225 (\$822 (\$48 \$14 (\$39
February March April May June July August September October November December January February March April May June July August September October		\$1,123,409 \$1,031,381 \$1,021,189 \$869,922 \$566,410 \$904,395 \$790,853 \$741,586 \$789,173 \$740,858 \$591,353 Totals \$423,461 \$850,094 \$796,954 \$785,043 \$718,054 \$558,918 \$784,407 \$701,658 \$652,777 \$666,784	\$96,077 \$142,444 \$103,327 \$99,902 \$517,812 \$82,790 \$102,363 \$189,497 \$109,214 \$77,684 \$86,686 \$2,467,737 \$652,616 \$92,364 \$122,163 \$82,766 \$92,364 \$122,163 \$82,766 \$92,696 \$409,849 \$89,245 \$95,237 \$149,537 \$102,485	\$175,498 \$188,105 \$152,636 \$254,593 \$403,414 \$179,827 \$196,226 \$151,631 \$141,909 \$157,529 \$227,189 \$227,189 \$227,189 \$2219,687 \$2,448,245 2017 \$225,983 \$145,505 \$134,073 \$149,755 \$251,832 \$206,499 \$171,993 \$144,119 \$135,529 \$141,706	(\$106) \$22,139	\$363,603 \$516,240 \$770,833 \$1,174,247 \$1,354,074 \$1,550,299 \$1,701,930 \$1,843,839 \$2,001,369 \$2,228,558 \$2,448,245 Change in F \$225,983 \$371,488 \$505,561 \$655,316 \$907,148 \$1,113,647 \$1,285,640 \$1,429,759 \$1,565,288 \$1,706,994	\$1,031,381 \$1,021,189 \$869,922 \$566,410 \$904,395 \$790,853 \$741,586 \$789,173 \$740,858 \$591,353 \$458,351 fund Balance \$850,094 \$796,954 \$785,043 \$718,054 \$785,043 \$718,054 \$558,918 \$784,407 \$701,658 \$652,777 \$6666,784 \$627,699	(\$92 (\$10 (\$15 (\$303 \$337 (\$11; (\$49 \$47 (\$48 (\$14; (\$14;

Water revenue balances Monthly Income/Expense Comparisons

				Journal	Year to Date	
Month	Revenue	Expense	Difference	Entry	expense	Balance
Jan. 1, 2020 carryover						\$687,849
January	\$61,942	\$52,577	\$9,365	(\$6)	\$52,583	\$697,207
February	\$61,560 \$62,668	\$68,891	(\$7,331)	(86)	\$121,474 \$258,226	\$689,876 \$615,682
March	\$62,668 \$66,881	\$136,856	(\$74,188)	(\$6) (\$59)	\$258,336 \$340,239	\$615,682 \$600,650
April May	\$62,316	\$81,845 \$60,150	<mark>(\$14,964)</mark> \$2,166	(\$39) \$220	\$400,169	\$600,659 \$603,045
June	\$75,911	\$55,707	\$20,204	ψΖΖΟ	\$455,876	\$623,249
July	\$96,939	\$77,239	\$19,699		\$533,116	\$642,948
August	\$93,177	\$56,798	\$36,379		\$589,914	\$679,327
September	\$85,633	\$82,011	\$3,622		\$671,925	\$682,949
October	\$97,581	\$55,036	\$42,545	(\$6)	\$726,967	\$725,487
November	\$80,818	\$63,411	\$17,407		\$790,378	\$742,894
December	\$64,085	\$95,912	(\$31,827)	\$35	\$886,256	\$711,102
Totals	\$909,509	\$886,433	¢00.075	\$178		
Variance, Year to Date Average monthly spread			\$23,075 \$1,923	\$170		
Jan. 1, 2019 carryover			φ1,925			\$674,248
January	\$69,452	\$96,832	(\$27,380)	\$30,000	\$66,832	\$676,868
February	\$62,111	\$83,651	(\$21,540)	(\$6)	\$150,488	\$655,323
March	\$66,021	\$62,977	\$3,045	(+-)	\$213,465	\$658,367
April	\$65,474	\$53,944	\$11,530		\$267,409	\$669,897
May	\$73,288	\$62,882	\$10,406		\$330,291	\$680,303
June	\$66,882	\$69,079	(\$2,197)		\$399,371	\$678,105
July	\$79,485	\$81,526	(\$2,042)		\$480,897	\$676,064
August	\$98,029	\$76,211	\$21,817		\$557,108	\$697,881
September	\$77,294	\$55,276	\$22,019	(\$6)	\$612,390	\$719,893
October	\$88,686	\$90,204	(\$1,518)	(\$12)	\$702,606	\$718,363
November	\$70,127 \$71,921	\$81,312 \$91,199	(\$11,185)	\$6 (\$58)	\$783,912 \$875,169	\$707,184 \$687,849
December Totals	\$888,769	\$905,093	(\$19,278)	(\$30)	φ075,10 9	φ007,049
Variance, Year to Date	<i>\\</i> 000,100	<i>4000,000</i>	(\$16,324)	\$29,924		
Average monthly spread			(\$1,360)	• • • •		
Jan. Ĭ, 2018 carryover			(\$1,000)			\$861,351
	\$67,863	\$112,659	(\$44,795)	(\$6)	\$112,659	\$861,351 \$816,550
Jan. 1, 2018 carryover	\$67,863 \$58,397	\$112,659 \$64,033		(\$6) (\$6)	\$112,659 \$176,692	\$816,550 \$810,908
Jan. 1, 2018 carryover January February March	\$58,397 \$64,425	\$64,033 \$65,200	(\$44,795) (\$5,636) (\$774)		\$176,692 \$241,891	\$816,550 \$810,908 \$810,134
Jan. 1, 2018 carryover January February March April	\$58,397 \$64,425 \$59,838	\$64,033 \$65,200 \$89,235	(\$44,795) (\$5,636) (\$774) (\$29,397)	(\$6)	\$176,692 \$241,891 \$331,127	\$816,550 \$810,908 \$810,134 \$780,737
Jan. 1, 2018 carryover January February March April May	\$58,397 \$64,425 \$59,838 \$65,520	\$64,033 \$65,200 \$89,235 \$116,827	(\$44,795) (\$5,636) (\$774) (\$29,397) (\$51,307)	(\$6)	\$176,692 \$241,891 \$331,127 \$447,954	\$816,550 \$810,908 \$810,134 \$780,737 \$729,424
Jan. 1, 2018 carryover January February March April May June	\$58,397 \$64,425 \$59,838 \$65,520 \$82,024	\$64,033 \$65,200 \$89,235 \$116,827 \$63,608	(\$44,795) (\$5,636) (\$774) (\$29,397) (\$51,307) \$18,417	(\$6) (\$6) (\$6)	\$176,692 \$241,891 \$331,127 \$447,954 \$511,561	\$816,550 \$810,908 \$810,134 \$780,737 \$729,424 \$747,835
Jan. 1, 2018 carryover January February March April May June July	\$58,397 \$64,425 \$59,838 \$65,520 \$82,024 \$89,651	\$64,033 \$65,200 \$89,235 \$116,827 \$63,608 \$62,787	(\$44,795) (\$5,636) (\$774) (\$29,397) (\$51,307) \$18,417 \$26,864	(\$6)	\$176,692 \$241,891 \$331,127 \$447,954 \$511,561 \$574,348	\$816,550 \$810,908 \$810,134 \$780,737 \$729,424 \$747,835 \$774,692
Jan. 1, 2018 carryover January February March April May June July August	\$58,397 \$64,425 \$59,838 \$65,520 \$82,024 \$89,651 \$98,579	\$64,033 \$65,200 \$89,235 \$116,827 \$63,608 \$62,787 \$64,993	(\$44,795) (\$5,636) (\$774) (\$29,397) (\$51,307) \$18,417 \$26,864 \$33,586	(\$6) (\$6) (\$6) (\$6)	\$176,692 \$241,891 \$331,127 \$447,954 \$511,561 \$574,348 \$639,341	\$816,550 \$810,908 \$810,134 \$780,737 \$729,424 \$747,835 \$774,692 \$808,279
Jan. 1, 2018 carryover January February March April May June July August September	\$58,397 \$64,425 \$59,838 \$65,520 \$82,024 \$89,651 \$98,579 \$88,763	\$64,033 \$65,200 \$89,235 \$116,827 \$63,608 \$62,787 \$64,993 \$153,787	(\$44,795) (\$5,636) (\$774) (\$29,397) (\$51,307) \$18,417 \$26,864 \$33,586 (\$65,024)	(\$6) (\$6) (\$6) (\$6) (\$6)	\$176,692 \$241,891 \$331,127 \$447,954 \$511,561 \$574,348 \$639,341 \$793,128	\$816,550 \$810,908 \$810,134 \$780,737 \$729,424 \$747,835 \$774,692 \$808,279 \$743,249
Jan. 1, 2018 carryover January February March April May June July August September October	\$58,397 \$64,425 \$59,838 \$65,520 \$82,024 \$89,651 \$98,579 \$88,763 \$76,355	\$64,033 \$65,200 \$89,235 \$116,827 \$63,608 \$62,787 \$64,993 \$153,787 \$149,462	(\$44,795) (\$5,636) (\$774) (\$29,397) (\$51,307) \$18,417 \$26,864 \$33,586 (\$65,024) (\$73,107)	(\$6) (\$6) (\$6) (\$6)	\$176,692 \$241,891 \$331,127 \$447,954 \$511,561 \$574,348 \$639,341 \$793,128 \$942,590	\$816,550 \$810,908 \$810,134 \$780,737 \$729,424 \$747,835 \$774,692 \$808,279 \$743,249 \$670,103
Jan. 1, 2018 carryover January February March April May June July August September	\$58,397 \$64,425 \$59,838 \$65,520 \$82,024 \$89,651 \$98,579 \$88,763	\$64,033 \$65,200 \$89,235 \$116,827 \$63,608 \$62,787 \$64,993 \$153,787	(\$44,795) (\$5,636) (\$774) (\$29,397) (\$51,307) \$18,417 \$26,864 \$33,586 (\$65,024)	(\$6) (\$6) (\$6) (\$6) (\$6)	\$176,692 \$241,891 \$331,127 \$447,954 \$511,561 \$574,348 \$639,341 \$793,128	\$816,550 \$810,908 \$810,134 \$780,737 \$729,424 \$747,835 \$774,692 \$808,279 \$743,249
Jan. 1, 2018 carryover January February March April May June July August September October November	\$58,397 \$64,425 \$59,838 \$65,520 \$82,024 \$89,651 \$98,579 \$88,763 \$76,355 \$66,377	\$64,033 \$65,200 \$89,235 \$116,827 \$63,608 \$62,787 \$64,993 \$153,787 \$149,462 \$62,715	(\$44,795) (\$5,636) (\$774) (\$29,397) (\$51,307) \$18,417 \$26,864 \$33,586 (\$65,024) (\$73,107) \$3,661	(\$6) (\$6) (\$6) (\$6) (\$39)	\$176,692 \$241,891 \$331,127 \$447,954 \$511,561 \$574,348 \$639,341 \$793,128 \$942,590 \$1,005,305	\$816,550 \$810,908 \$810,134 \$780,737 \$729,424 \$747,835 \$774,692 \$808,279 \$743,249 \$670,103 \$673,764
Jan. 1, 2018 carryover January February March April May June July August September October November December December Totals <i>Variance, Year to Date</i>	\$58,397 \$64,425 \$59,838 \$65,520 \$82,024 \$89,651 \$98,579 \$88,763 \$76,355 \$66,377 \$60,288	\$64,033 \$65,200 \$89,235 \$116,827 \$63,608 \$62,787 \$64,993 \$153,787 \$149,462 \$62,715 \$59,803	(\$44,795) (\$5,636) (\$774) (\$29,397) (\$51,307) \$18,417 \$26,864 \$33,586 (\$65,024) (\$73,107) \$3,661 \$484 (\$187,028)	(\$6) (\$6) (\$6) (\$6) (\$6)	\$176,692 \$241,891 \$331,127 \$447,954 \$511,561 \$574,348 \$639,341 \$793,128 \$942,590 \$1,005,305	\$816,550 \$810,908 \$810,134 \$780,737 \$729,424 \$747,835 \$774,692 \$808,279 \$743,249 \$670,103 \$673,764
Jan. 1, 2018 carryover January February March April May June July August September October November December December	\$58,397 \$64,425 \$59,838 \$65,520 \$82,024 \$89,651 \$98,579 \$88,763 \$76,355 \$66,377 \$60,288	\$64,033 \$65,200 \$89,235 \$116,827 \$63,608 \$62,787 \$64,993 \$153,787 \$149,462 \$62,715 \$59,803 \$1,065,108	(\$44,795) (\$5,636) (\$774) (\$29,397) (\$51,307) \$18,417 \$26,864 \$33,586 (\$65,024) (\$73,107) \$3,661 \$484 (\$187,028) (\$15,586)	(\$6) (\$6) (\$6) (\$6) (\$39)	\$176,692 \$241,891 \$331,127 \$447,954 \$511,561 \$574,348 \$639,341 \$793,128 \$942,590 \$1,005,305	\$816,550 \$810,908 \$810,134 \$780,737 \$729,424 \$747,835 \$774,692 \$808,279 \$743,249 \$670,103 \$673,764
Jan. 1, 2018 carryover January February March April May June July August September October November December Totals <i>Variance, Year to Date</i> Average monthly spread	\$58,397 \$64,425 \$59,838 \$65,520 \$82,024 \$89,651 \$98,579 \$88,763 \$76,355 \$66,377 \$60,288	\$64,033 \$65,200 \$89,235 \$116,827 \$63,608 \$62,787 \$64,993 \$153,787 \$149,462 \$62,715 \$59,803	(\$44,795) (\$5,636) (\$774) (\$29,397) (\$51,307) \$18,417 \$26,864 \$33,586 (\$65,024) (\$73,107) \$3,661 \$484 (\$187,028) (\$15,586)	(\$6) (\$6) (\$6) (\$6) (\$39)	\$176,692 \$241,891 \$331,127 \$447,954 \$511,561 \$574,348 \$639,341 \$793,128 \$942,590 \$1,005,305	\$816,550 \$810,908 \$810,134 \$780,737 \$729,424 \$747,835 \$774,692 \$808,279 \$743,249 \$670,103 \$670,103 \$673,764 \$674,248
Jan. 1, 2018 carryover January February March April May June July August September October November December Totals <i>Variance, Year to Date</i> Average monthly spread Jan. 1, 2017 carryover	\$58,397 \$64,425 \$59,838 \$65,520 \$82,024 \$89,651 \$98,579 \$88,763 \$76,355 \$66,377 \$60,288 \$878,080	\$64,033 \$65,200 \$89,235 \$116,827 \$63,608 \$62,787 \$64,993 \$153,787 \$149,462 \$62,715 \$59,803 \$1,065,108 201	(\$44,795) (\$5,636) (\$774) (\$29,397) (\$51,307) \$18,417 \$26,864 \$33,586 (\$65,024) (\$73,107) \$3,661 \$484 (\$187,028) (\$15,586) 7	(\$6) (\$6) (\$6) (\$6) (\$39)	\$176,692 \$241,891 \$331,127 \$447,954 \$511,561 \$574,348 \$639,341 \$793,128 \$942,590 \$1,005,305 \$1,065,108	\$816,550 \$810,908 \$810,134 \$780,737 \$729,424 \$747,835 \$774,692 \$808,279 \$743,249 \$670,103 \$673,764 \$674,248 \$933,530
Jan. 1, 2018 carryover January February March April May June July August September October November December December Totals <i>Variance, Year to Date</i> Average monthly spread Jan. 1, 2017 carryover January	\$58,397 \$64,425 \$59,838 \$65,520 \$82,024 \$89,651 \$98,579 \$88,763 \$76,355 \$66,377 \$60,288 \$878,080 \$62,921	\$64,033 \$65,200 \$89,235 \$116,827 \$63,608 \$62,787 \$64,993 \$153,787 \$149,462 \$62,715 \$59,803 \$1,065,108 201 [*] \$73,868	(\$44,795) (\$5,636) (\$774) (\$29,397) (\$51,307) \$18,417 \$26,864 \$33,586 (\$65,024) (\$73,107) \$3,661 \$484 (\$187,028) (\$15,586) 7 (\$10,947)	(\$6) (\$6) (\$6) (\$6) (\$39)	\$176,692 \$241,891 \$331,127 \$447,954 \$511,561 \$574,348 \$639,341 \$793,128 \$942,590 \$1,005,305 \$1,065,108 \$73,868	\$816,550 \$810,908 \$810,134 \$780,737 \$729,424 \$747,835 \$774,692 \$808,279 \$743,249 \$670,103 \$673,764 \$674,248 \$933,530 \$922,584
Jan. 1, 2018 carryover January February March April May June July August September October November December Totals <i>Variance, Year to Date</i> Average monthly spread Jan. 1, 2017 carryover January February	\$58,397 \$64,425 \$59,838 \$65,520 \$82,024 \$89,651 \$98,579 \$88,763 \$76,355 \$66,377 \$60,288 \$878,080 \$62,921 \$63,085	\$64,033 \$65,200 \$89,235 \$116,827 \$63,608 \$62,787 \$64,993 \$153,787 \$149,462 \$62,715 \$59,803 \$1,065,108 201 ^{**} \$73,868 \$50,289	(\$44,795) (\$5,636) (\$774) (\$29,397) (\$51,307) \$18,417 \$26,864 \$33,586 (\$65,024) (\$73,107) \$3,661 \$484 (\$187,028) (\$15,586) 7 (\$10,947) \$12,796	(\$6) (\$6) (\$6) (\$6) (\$39) (\$75)	\$176,692 \$241,891 \$331,127 \$447,954 \$511,561 \$574,348 \$639,341 \$793,128 \$942,590 \$1,005,305 \$1,065,108 \$73,868 \$124,157	\$816,550 \$810,908 \$810,134 \$780,737 \$729,424 \$747,835 \$774,692 \$808,279 \$743,249 \$670,103 \$673,764 \$674,248 \$933,530 \$922,584 \$935,379
Jan. 1, 2018 carryover January February March April May June July August September October November December Totals <i>Variance, Year to Date</i> Average monthly spread Jan. 1, 2017 carryover January February March	\$58,397 \$64,425 \$59,838 \$65,520 \$82,024 \$89,651 \$98,579 \$88,763 \$76,355 \$66,377 \$60,288 \$878,080 \$62,921 \$63,085 \$61,062	\$64,033 \$65,200 \$89,235 \$116,827 \$63,608 \$62,787 \$64,993 \$153,787 \$149,462 \$62,715 \$59,803 \$1,065,108 2011 \$73,868 \$50,289 \$69,387	(\$44,795) (\$5,636) (\$774) (\$29,397) (\$51,307) \$18,417 \$26,664 \$33,586 (\$65,024) (\$73,107) \$3,661 \$484 (\$187,028) (\$15,586) 7 (\$10,947) \$12,796 (\$8,325)	(\$6) (\$6) (\$6) (\$6) (\$39) (\$75)	\$176,692 \$241,891 \$331,127 \$447,954 \$511,561 \$574,348 \$639,341 \$793,128 \$942,590 \$1,005,305 \$1,065,108 \$73,868 \$124,157 \$193,543	\$816,550 \$810,908 \$810,134 \$780,737 \$729,424 \$747,835 \$774,692 \$808,279 \$743,249 \$670,103 \$673,764 \$674,248 \$933,530 \$922,584 \$935,379 \$927,049
Jan. 1, 2018 carryover January February March April May June July August September October November December Totals <i>Variance, Year to Date</i> Average monthly spread Jan. 1, 2017 carryover January February	\$58,397 \$64,425 \$59,838 \$65,520 \$82,024 \$89,651 \$98,579 \$88,763 \$76,355 \$66,377 \$60,288 \$878,080 \$62,921 \$63,085 \$61,062 \$59,199	\$64,033 \$65,200 \$89,235 \$116,827 \$63,608 \$62,787 \$64,993 \$153,787 \$149,462 \$62,715 \$59,803 \$1,065,108 2011 \$73,868 \$50,289 \$69,387 \$62,992	(\$44,795) (\$5,636) (\$774) (\$29,397) (\$51,307) \$18,417 \$26,864 \$33,586 (\$65,024) (\$73,107) \$3,661 \$484 (\$187,028) (\$15,586) 7 (\$10,947) \$12,796	(\$6) (\$6) (\$6) (\$6) (\$39) (\$75)	\$176,692 \$241,891 \$331,127 \$447,954 \$511,561 \$574,348 \$639,341 \$793,128 \$942,590 \$1,005,305 \$1,065,108 \$73,868 \$124,157	\$816,550 \$810,908 \$810,134 \$780,737 \$729,424 \$747,835 \$774,692 \$808,279 \$743,249 \$670,103 \$673,764 \$674,248 \$933,530 \$922,584 \$935,379 \$927,049 \$923,250
Jan. 1, 2018 carryover January February March April May June July August September October November December Totals <i>Variance, Year to Date</i> Average monthly spread Jan. 1, 2017 carryover January February March April	\$58,397 \$64,425 \$59,838 \$65,520 \$82,024 \$89,651 \$98,579 \$88,763 \$76,355 \$66,377 \$60,288 \$878,080 \$62,921 \$63,085 \$61,062	\$64,033 \$65,200 \$89,235 \$116,827 \$63,608 \$62,787 \$64,993 \$153,787 \$149,462 \$62,715 \$59,803 \$1,065,108 2011 \$73,868 \$50,289 \$69,387	(\$44,795) (\$5,636) (\$774) (\$29,397) (\$51,307) \$18,417 \$26,664 \$33,586 (\$65,024) (\$73,107) \$3,661 \$484 (\$187,028) (\$15,586) 7 (\$10,947) \$12,796 (\$8,325) (\$3,793)	(\$6) (\$6) (\$6) (\$6) (\$39) (\$75)	\$176,692 \$241,891 \$331,127 \$447,954 \$511,561 \$574,348 \$639,341 \$793,128 \$942,590 \$1,005,305 \$1,065,108 \$73,868 \$124,157 \$193,543 \$256,535	\$816,550 \$810,908 \$810,134 \$780,737 \$729,424 \$747,835 \$774,692 \$808,279 \$743,249 \$670,103 \$673,764 \$674,248 \$933,530 \$922,584 \$935,379 \$927,049
Jan. 1, 2018 carryover January February March April May June July August September October November December Totals <i>Variance, Year to Date</i> Average monthly spread Jan. 1, 2017 carryover January February March April May	\$58,397 \$64,425 \$59,838 \$65,520 \$82,024 \$89,651 \$98,763 \$76,355 \$66,377 \$60,288 \$878,080 \$62,921 \$63,085 \$61,062 \$59,199 \$67,444	\$64,033 \$65,200 \$89,235 \$116,827 \$63,608 \$62,787 \$64,993 \$153,787 \$149,462 \$62,715 \$59,803 \$1,065,108 201 ² \$73,868 \$50,289 \$69,387 \$62,992 \$59,650	(\$44,795) (\$5,636) (\$774) (\$29,397) (\$51,307) \$18,417 \$26,864 \$33,586 (\$65,024) (\$73,107) \$3,661 \$484 (\$187,028) (\$15,586) 7 (\$10,947) \$12,796 (\$8,325) (\$3,793) \$7,794	(\$6) (\$6) (\$6) (\$6) (\$39) (\$75)	\$176,692 \$241,891 \$331,127 \$447,954 \$511,561 \$574,348 \$639,341 \$793,128 \$942,590 \$1,005,305 \$1,065,108 \$73,868 \$124,157 \$193,543 \$256,535 \$316,186	\$816,550 \$810,908 \$810,134 \$780,737 \$729,424 \$747,835 \$774,692 \$808,279 \$743,249 \$670,103 \$673,764 \$674,248 \$933,530 \$922,584 \$935,379 \$927,049 \$923,250 \$931,044
Jan. 1, 2018 carryover January February March April May June July August September October November December Totals <i>Variance, Year to Date</i> Average monthly spread Jan. 1, 2017 carryover January February March April May June	\$58,397 \$64,425 \$59,838 \$65,520 \$82,024 \$89,651 \$98,579 \$88,763 \$76,355 \$66,377 \$60,288 \$878,080 \$62,921 \$63,085 \$61,062 \$59,199 \$67,444 \$75,769	\$64,033 \$65,200 \$89,235 \$116,827 \$63,608 \$62,787 \$149,462 \$62,715 \$59,803 \$1,065,108 201 ^{**} \$73,868 \$50,289 \$69,387 \$62,992 \$59,650 \$70,928 \$59,964 \$141,079	(\$44,795) (\$5,636) (\$774) (\$29,397) (\$51,307) \$18,417 \$26,864 \$33,586 (\$65,024) (\$73,107) \$3,661 \$484 (\$187,028) (\$15,586) 7 (\$10,947) \$12,796 (\$8,325) (\$3,793) \$7,794 \$4,841	(\$6) (\$6) (\$6) (\$6) (\$39) (\$75)	\$176,692 \$241,891 \$331,127 \$447,954 \$511,561 \$574,348 \$639,341 \$793,128 \$942,590 \$1,005,305 \$1,065,108 \$124,157 \$193,543 \$256,535 \$316,186 \$387,114 \$447,078 \$588,157	\$816,550 \$810,908 \$810,134 \$780,737 \$729,424 \$747,835 \$774,692 \$808,279 \$743,249 \$670,103 \$673,764 \$674,248 \$933,530 \$922,584 \$922,584 \$935,379 \$927,049 \$923,250 \$931,044 \$935,884
Jan. 1, 2018 carryover January February March April May June July August September October November December Totals <i>Variance, Year to Date</i> Average monthly spread Jan. 1, 2017 carryover January February March April May June July August September	\$58,397 \$64,425 \$59,838 \$65,520 \$82,024 \$89,651 \$98,579 \$88,763 \$76,355 \$66,377 \$60,288 \$878,080 \$61,062 \$59,199 \$67,444 \$75,769 \$88,440 \$105,667 \$91,604	\$64,033 \$65,200 \$89,235 \$116,827 \$63,608 \$62,787 \$64,993 \$153,787 \$149,462 \$62,715 \$59,803 \$1,065,108 201 ^{**} \$73,868 \$50,289 \$69,387 \$62,992 \$59,650 \$70,928 \$59,964 \$141,079 \$51,426	(\$44,795) (\$5,636) (\$774) (\$29,397) (\$51,307) \$18,417 \$26,864 \$33,586 (\$65,024) (\$73,107) \$3,661 \$484 (\$187,028) (\$15,586) 7 (\$10,947) \$12,796 (\$8,325) (\$3,793) \$7,794 \$4,841 \$28,475 (\$35,412) \$40,178	(\$6) (\$6) (\$6) (\$39) (\$75) (\$6) (\$6) (\$6) (\$6) (\$37,294)	\$176,692 \$241,891 \$331,127 \$447,954 \$511,561 \$574,348 \$639,341 \$793,128 \$942,590 \$1,005,305 \$1,065,108 \$124,157 \$193,543 \$256,535 \$316,186 \$387,114 \$447,078 \$588,157 \$639,583	\$816,550 \$810,908 \$810,134 \$780,737 \$729,424 \$747,835 \$774,692 \$808,279 \$743,249 \$670,103 \$673,764 \$674,248 \$935,379 \$922,584 \$935,379 \$927,049 \$923,250 \$931,044 \$935,884 \$964,360 \$891,654 \$931,833
Jan. 1, 2018 carryover January February March April May June July August September October November December Totals <i>Variance, Year to Date</i> Average monthly spread Jan. 1, 2017 carryover January February March April May June July August September October	\$58,397 \$64,425 \$59,838 \$65,520 \$82,024 \$89,651 \$98,579 \$88,763 \$76,355 \$66,377 \$60,288 \$878,080 \$61,062 \$59,199 \$67,444 \$75,769 \$88,440 \$105,667 \$91,604 \$96,487	\$64,033 \$65,200 \$89,235 \$116,827 \$63,608 \$62,787 \$64,993 \$153,787 \$149,462 \$62,715 \$59,803 \$1,065,108 201 ^{**} \$73,868 \$50,289 \$69,387 \$62,992 \$59,650 \$70,928 \$59,964 \$141,079 \$51,426 \$64,701	(\$44,795) (\$5,636) (\$774) (\$29,397) (\$51,307) \$18,417 \$26,864 \$33,586 (\$65,024) (\$73,107) \$3,661 \$484 (\$187,028) (\$15,586) 7 (\$10,947) \$12,796 (\$8,325) (\$3,793) \$7,794 \$4,841 \$28,475 (\$35,412) \$40,178 \$31,786	(\$6) (\$6) (\$6) (\$39) (\$75) (\$6) (\$6) (\$6) (\$6) (\$37,294) (\$6)	\$176,692 \$241,891 \$331,127 \$447,954 \$511,561 \$574,348 \$639,341 \$793,128 \$942,590 \$1,005,305 \$1,065,108 \$124,157 \$193,543 \$256,535 \$316,186 \$387,114 \$447,078 \$588,157 \$639,583 \$704,284	\$816,550 \$810,908 \$810,134 \$780,737 \$729,424 \$747,835 \$774,692 \$808,279 \$743,249 \$674,249 \$674,248 \$935,370 \$922,584 \$935,379 \$927,049 \$923,250 \$931,044 \$935,884 \$964,360 \$891,654 \$931,833 \$963,612
Jan. 1, 2018 carryover January February March April May June July August September October November December Totals <i>Variance, Year to Date</i> Average monthly spread Jan. 1, 2017 carryover January February March April May June July August September October November	\$58,397 \$64,425 \$59,838 \$65,520 \$82,024 \$89,651 \$98,579 \$88,763 \$76,355 \$66,377 \$60,288 \$878,080 \$60,288 \$878,080 \$61,062 \$59,199 \$67,444 \$75,769 \$88,440 \$105,667 \$91,604 \$96,487 \$71,039	\$64,033 \$65,200 \$89,235 \$116,827 \$63,608 \$62,787 \$64,993 \$153,787 \$149,462 \$62,715 \$59,803 \$1,065,108 201 ^{**} <i>\$73,868</i> \$50,289 \$69,387 \$62,992 \$59,650 \$70,928 \$59,964 \$141,079 \$51,426 \$64,701 \$175,806	(\$44,795) (\$5,636) (\$774) (\$29,397) (\$51,307) \$18,417 \$26,864 \$33,586 (\$65,024) (\$73,107) \$3,661 \$484 (\$187,028) (\$15,586) 7 (\$10,947) \$12,796 (\$8,325) (\$3,793) \$7,794 \$4,841 \$28,475 (\$35,412) \$40,178 \$31,786 (\$104,766)	(\$6) (\$6) (\$6) (\$39) (\$75) (\$75) (\$6) (\$6) (\$6) (\$6) (\$6) (\$6)	\$176,692 \$241,891 \$331,127 \$447,954 \$511,561 \$574,348 \$639,341 \$793,128 \$942,590 \$1,005,305 \$1,065,108 \$73,868 \$124,157 \$193,543 \$256,535 \$316,186 \$387,114 \$447,078 \$588,157 \$639,583 \$704,284 \$880,090	\$816,550 \$810,908 \$810,134 \$780,737 \$729,424 \$747,835 \$774,692 \$808,279 \$743,249 \$670,103 \$673,764 \$674,248 \$674,248 \$935,370 \$922,584 \$935,379 \$927,049 \$923,250 \$931,044 \$935,884 \$964,360 \$891,654 \$931,833 \$963,612 \$858,840
Jan. 1, 2018 carryover January February March April May June July August September October November December Totals <i>Variance, Year to Date</i> Average monthly spread Jan. 1, 2017 carryover January February March April May June July August September October November December	\$58,397 \$64,425 \$59,838 \$65,520 \$82,024 \$89,651 \$98,579 \$88,763 \$76,355 \$66,377 \$60,288 \$878,080 \$61,062 \$59,199 \$67,444 \$75,769 \$88,440 \$105,667 \$91,604 \$96,487 \$71,039 \$63,457	\$64,033 \$65,200 \$89,235 \$116,827 \$63,608 \$62,787 \$64,993 \$153,787 \$149,462 \$62,715 \$59,803 \$1,065,108 201 ^{************************************}	(\$44,795) (\$5,636) (\$774) (\$29,397) (\$51,307) \$18,417 \$26,864 \$33,586 (\$65,024) (\$73,107) \$3,661 \$484 (\$187,028) (\$15,586) 7 (\$10,947) \$12,796 (\$8,325) (\$3,793) \$7,794 \$4,841 \$28,475 (\$35,412) \$40,178 \$31,786	(\$6) (\$6) (\$6) (\$39) (\$75) (\$6) (\$6) (\$6) (\$6) (\$37,294) (\$6)	\$176,692 \$241,891 \$331,127 \$447,954 \$511,561 \$574,348 \$639,341 \$793,128 \$942,590 \$1,005,305 \$1,065,108 \$124,157 \$193,543 \$256,535 \$316,186 \$387,114 \$447,078 \$588,157 \$639,583 \$704,284	\$816,550 \$810,908 \$810,134 \$780,737 \$729,424 \$747,835 \$774,692 \$808,279 \$743,249 \$674,249 \$674,248 \$935,370 \$922,584 \$935,379 \$927,049 \$923,250 \$931,044 \$935,884 \$964,360 \$891,654 \$931,833 \$963,612
Jan. 1, 2018 carryover January February March April May June July August September October November December Totals Variance, Year to Date Average monthly spread Jan. 1, 2017 carryover January February March April May June July August September October November December Totals	\$58,397 \$64,425 \$59,838 \$65,520 \$82,024 \$89,651 \$98,579 \$88,763 \$76,355 \$66,377 \$60,288 \$878,080 \$60,288 \$878,080 \$61,062 \$59,199 \$67,444 \$75,769 \$88,440 \$105,667 \$91,604 \$96,487 \$71,039	\$64,033 \$65,200 \$89,235 \$116,827 \$63,608 \$62,787 \$64,993 \$153,787 \$149,462 \$62,715 \$59,803 \$1,065,108 201 ^{**} <i>\$73,868</i> \$50,289 \$69,387 \$62,992 \$59,650 \$70,928 \$59,964 \$141,079 \$51,426 \$64,701 \$175,806	(\$44,795) (\$5,636) (\$774) (\$29,397) (\$51,307) \$18,417 \$26,664 \$33,586 (\$65,024) (\$73,107) \$3,661 \$484 (\$187,028) (\$15,586) 7 (\$10,947) \$12,796 (\$8,325) (\$3,793) \$7,794 \$4,841 \$28,475 (\$35,412) \$40,178 \$31,786 (\$104,766) \$2,529	(\$6) (\$6) (\$6) (\$6) (\$39) (\$75) (\$75) (\$6) (\$6) (\$6) (\$6) (\$6) (\$6) (\$6) (\$18)	\$176,692 \$241,891 \$331,127 \$447,954 \$511,561 \$574,348 \$639,341 \$793,128 \$942,590 \$1,005,305 \$1,065,108 \$73,868 \$124,157 \$193,543 \$256,535 \$316,186 \$387,114 \$447,078 \$588,157 \$639,583 \$704,284 \$880,090	\$816,550 \$810,908 \$810,134 \$780,737 \$729,424 \$747,835 \$774,692 \$808,279 \$743,249 \$670,103 \$673,764 \$674,248 \$933,530 \$922,584 \$935,379 \$927,049 \$923,250 \$931,044 \$935,884 \$963,612 \$858,840 \$861,351
Jan. 1, 2018 carryover January February March April May June July August September October November December Totals <i>Variance, Year to Date</i> Average monthly spread Jan. 1, 2017 carryover January February March April May June July August September October November December	\$58,397 \$64,425 \$59,838 \$65,520 \$82,024 \$89,651 \$98,579 \$88,763 \$76,355 \$66,377 \$60,288 \$878,080 \$61,062 \$59,199 \$67,444 \$75,769 \$88,440 \$105,667 \$91,604 \$96,487 \$71,039 \$63,457	\$64,033 \$65,200 \$89,235 \$116,827 \$63,608 \$62,787 \$64,993 \$153,787 \$149,462 \$62,715 \$59,803 \$1,065,108 201 ^{************************************}	(\$44,795) (\$5,636) (\$774) (\$29,397) (\$51,307) \$18,417 \$26,864 \$33,586 (\$65,024) (\$73,107) \$3,661 \$484 (\$187,028) (\$15,586) 7 (\$10,947) \$12,796 (\$8,325) (\$3,793) \$7,794 \$4,841 \$28,475 (\$35,412) \$40,178 \$31,786 (\$104,766)	(\$6) (\$6) (\$6) (\$39) (\$75) (\$75) (\$6) (\$6) (\$6) (\$6) (\$6) (\$6)	\$176,692 \$241,891 \$331,127 \$447,954 \$511,561 \$574,348 \$639,341 \$793,128 \$942,590 \$1,005,305 \$1,065,108 \$73,868 \$124,157 \$193,543 \$256,535 \$316,186 \$387,114 \$447,078 \$588,157 \$639,583 \$704,284 \$880,090	\$816,550 \$810,908 \$810,134 \$780,737 \$729,424 \$747,835 \$774,692 \$808,279 \$743,249 \$670,103 \$673,764 \$674,248 \$674,248 \$935,370 \$922,584 \$935,379 \$927,049 \$923,250 \$931,044 \$935,884 \$964,360 \$891,654 \$931,833 \$963,612 \$858,840

Sewage Revenue Fund Monthly Income/Expense Comparisons

				Journal	Year to date	
Month	Revenue	Expense 2020	Difference	Entry	expense	Balance
January 1, 2020 Carryover						\$322,501
January	\$63,185	\$45,019	\$18,166		\$45,019	\$340,667
February	\$62,159	\$71,940	(\$9,781)		\$116,960 \$150,044	\$330,886
March	\$62,815	\$33,984	\$28,830	(\$89)	\$150,944 \$200,287	\$359,716
April May	\$64,532 \$60,835	\$49,354 \$34,659	\$15,178 \$26,176	\$226	\$200,387 \$234,820	\$374,805 \$401,207
June	\$66,574	\$33,687	\$32,887	ψΖΖΟ	\$268,506	\$434,094
July	\$65,146	\$349,845	(\$284,699)	\$6,727	\$611,625	\$156,122
August	\$68,022	\$44,824	\$23,197	<i>+-,</i> ·_·	\$656,449	\$179,320
September	\$62,790	\$66,905	(\$4,114)		\$723,354	\$175,205
October	\$69,338	\$40,117	\$29,221		\$763,470	\$204,427
November	\$65,233	\$36,108	\$29,125		\$799,578	\$233,552
December	\$64,730	\$92,098	(\$27,368)	\$8	\$891,668	\$206,192
Total revenue/expenses	\$775,359	\$898,540				
Variance, Year to Date			(\$123,181)	\$6,873		
Average monthly spread			(\$10,265)			
L		2019				\$ 400 OF 4
January 1, 2019 Carryover	¢60.004	¢71 040	(0.0.47)	\$35,000	\$69,001	\$433,854
January February	\$69,001 \$63,127	\$71,348 \$72,385	(\$2,347) (\$9,258)	φ33,000	\$09,001 \$141,386	\$466,508 \$457,250
March	\$68,735	\$72,365 \$46,096	<mark>(\$9,258)</mark> \$22,638		\$187,482	\$457,250 \$479,888
April	\$64,592	\$38,024	\$26,568		\$225,506	\$506,456
May	\$68,996	\$44,004	\$24,992		\$269,511	\$531,447
June	\$61,820	\$61,364	\$456		\$330,875	\$531,903
July	\$65,270	\$46,359	\$18,910		\$377,234	\$550,813
August	\$64,779	\$42,139	\$22,640		\$419,373	\$573,454
September	\$63,538	\$299,455	(\$235,917)		\$718,828	\$337,536
October	\$66,142	\$96,220	(\$30,079)		\$815,049	\$307,458
November	\$58,405	\$62,210	(\$3,805)		\$877,259	\$303,653
December	\$73,594	\$54,687	\$18,907	(\$59)	\$932,005	\$322,501
Total revenue/expenses	\$787,998	\$934,292		624.044		
Variance, Year to Date			(\$146,294)	\$34,941		
			(042 404)			
Average monthly spread		2018	(\$12,191)			
c f i		2018	(\$12,191)			\$451 501
January 1, 2018 Carryover	\$68.470				\$89.257	\$451,501 \$430,715
January 1, 2018 Carryover January	\$68,470 \$60,295	\$89,257	(\$20,786)		\$89,257 \$116,486	\$430,715
January 1, 2018 Carryover	\$60,295	\$89,257 \$27,229	(\$20,786) \$33,066		\$89,257 \$116,486 \$142,541	\$430,715 \$463,781
January 1, 2018 Carryover January February		\$89,257	(\$20,786)		\$116,486	\$430,715
January 1, 2018 Carryover January February March	\$60,295 \$63,396	\$89,257 \$27,229 \$26,055	<mark>(\$20,786)</mark> \$33,066 \$37,341		\$116,486 \$142,541	\$430,715 \$463,781 \$501,122
January 1, 2018 Carryover January February March April May June	\$60,295 \$63,396 \$61,719	\$89,257 \$27,229 \$26,055 \$47,965 \$25,982 \$28,911	(\$20,786) \$33,066 \$37,341 \$13,754 \$38,714 \$35,815		\$116,486 \$142,541 \$190,506 \$216,488 \$245,399	\$430,715 \$463,781 \$501,122 \$514,876 \$553,589 \$589,405
January 1, 2018 Carryover January February March April May June July	\$60,295 \$63,396 \$61,719 \$64,696 \$64,727 \$65,143	\$89,257 \$27,229 \$26,055 \$47,965 \$25,982 \$28,911 \$25,363	(\$20,786) \$33,066 \$37,341 \$13,754 \$38,714 \$35,815 \$39,780		\$116,486 \$142,541 \$190,506 \$216,488 \$245,399 \$270,762	\$430,715 \$463,781 \$501,122 \$514,876 \$553,589 \$589,405 \$629,184
January 1, 2018 Carryover January February March April May June July August	\$60,295 \$63,396 \$61,719 \$64,696 \$64,727 \$65,143 \$65,407	\$89,257 \$27,229 \$26,055 \$47,965 \$25,982 \$28,911 \$25,363 \$267,004	(\$20,786) \$33,066 \$37,341 \$13,754 \$38,714 \$35,815 \$39,780 (\$201,597)		\$116,486 \$142,541 \$190,506 \$216,488 \$245,399 \$270,762 \$537,766	\$430,715 \$463,781 \$501,122 \$514,876 \$553,589 \$589,405 \$629,184 \$427,587
January 1, 2018 Carryover January February March April May June July August September	\$60,295 \$63,396 \$61,719 \$64,696 \$64,727 \$65,143 \$65,407 \$66,077	\$89,257 \$27,229 \$26,055 \$47,965 \$25,982 \$28,911 \$25,363 \$267,004 \$25,491	(\$20,786) \$33,066 \$37,341 \$13,754 \$38,714 \$35,815 \$39,780 (\$201,597) \$40,586		\$116,486 \$142,541 \$190,506 \$216,488 \$245,399 \$270,762 \$537,766 \$563,258	\$430,715 \$463,781 \$501,122 \$514,876 \$553,589 \$589,405 \$629,184 \$427,587 \$468,173
January 1, 2018 Carryover January February March April May June July August September October	\$60,295 \$63,396 \$61,719 \$64,696 \$64,727 \$65,143 \$65,407 \$66,077 \$66,356	\$89,257 \$27,229 \$26,055 \$47,965 \$25,982 \$28,911 \$25,363 \$267,004 \$25,491 \$26,456	(\$20,786) \$33,066 \$37,341 \$13,754 \$38,714 \$35,815 \$39,780 (\$201,597) \$40,586 \$39,899	(\$50)	\$116,486 \$142,541 \$190,506 \$216,488 \$245,399 \$270,762 \$537,766 \$563,258 \$589,714	\$430,715 \$463,781 \$501,122 \$514,876 \$553,589 \$589,405 \$629,184 \$427,587 \$468,173 \$508,023
January 1, 2018 Carryover January February March April May June July August September October November	\$60,295 \$63,396 \$61,719 \$64,696 \$64,727 \$65,143 \$65,407 \$66,077 \$66,356 \$64,863	\$89,257 \$27,229 \$26,055 \$47,965 \$25,982 \$28,911 \$25,363 \$267,004 \$25,491 \$26,456 \$32,885	(\$20,786) \$33,066 \$37,341 \$13,754 \$38,714 \$35,815 \$39,780 (\$201,597) \$40,586 \$39,899 \$31,978	(\$50)	\$116,486 \$142,541 \$190,506 \$216,488 \$245,399 \$270,762 \$537,766 \$563,258 \$563,258 \$589,714 \$622,599	\$430,715 \$463,781 \$501,122 \$514,876 \$553,589 \$589,405 \$629,184 \$427,587 \$468,173 \$508,023 \$540,001
January 1, 2018 Carryover January February March April May June July August September October November December	\$60,295 \$63,396 \$61,719 \$64,696 \$64,727 \$65,143 \$65,407 \$66,077 \$66,356 \$64,863 \$63,205	\$89,257 \$27,229 \$26,055 \$47,965 \$25,982 \$28,911 \$25,363 \$267,004 \$25,491 \$26,456 \$32,885 \$169,351	(\$20,786) \$33,066 \$37,341 \$13,754 \$38,714 \$35,815 \$39,780 (\$201,597) \$40,586 \$39,899	(\$50)	\$116,486 \$142,541 \$190,506 \$216,488 \$245,399 \$270,762 \$537,766 \$563,258 \$589,714	\$430,715 \$463,781 \$501,122 \$514,876 \$553,589 \$589,405 \$629,184 \$427,587 \$468,173 \$508,023
January 1, 2018 Carryover January February March April May June July August September October November December Total revenue/expenses	\$60,295 \$63,396 \$61,719 \$64,696 \$64,727 \$65,143 \$65,407 \$66,077 \$66,356 \$64,863	\$89,257 \$27,229 \$26,055 \$47,965 \$25,982 \$28,911 \$25,363 \$267,004 \$25,491 \$26,456 \$32,885	(\$20,786) \$33,066 \$37,341 \$13,754 \$38,714 \$35,815 \$39,780 (\$201,597) \$40,586 \$39,899 \$31,978 (\$106,147)		\$116,486 \$142,541 \$190,506 \$216,488 \$245,399 \$270,762 \$537,766 \$563,258 \$563,258 \$589,714 \$622,599	\$430,715 \$463,781 \$501,122 \$514,876 \$553,589 \$589,405 \$629,184 \$427,587 \$468,173 \$508,023 \$540,001
January 1, 2018 Carryover January February March April May June July August September October November December Total revenue/expenses Variance, Year to Date	\$60,295 \$63,396 \$61,719 \$64,696 \$64,727 \$65,143 \$65,407 \$66,077 \$66,356 \$64,863 \$63,205	\$89,257 \$27,229 \$26,055 \$47,965 \$25,982 \$28,911 \$25,363 \$267,004 \$25,491 \$26,456 \$32,885 \$169,351	(\$20,786) \$33,066 \$37,341 \$13,754 \$38,714 \$35,815 \$39,780 (\$201,597) \$40,586 \$39,899 \$31,978 (\$106,147) (\$17,597)	(\$50)	\$116,486 \$142,541 \$190,506 \$216,488 \$245,399 \$270,762 \$537,766 \$563,258 \$563,258 \$589,714 \$622,599	\$430,715 \$463,781 \$501,122 \$514,876 \$553,589 \$589,405 \$629,184 \$427,587 \$468,173 \$508,023 \$540,001
January 1, 2018 Carryover January February March April May June July August September October November December Total revenue/expenses	\$60,295 \$63,396 \$61,719 \$64,696 \$64,727 \$65,143 \$65,407 \$66,077 \$66,356 \$64,863 \$63,205	\$89,257 \$27,229 \$26,055 \$47,965 \$25,982 \$28,911 \$25,363 \$267,004 \$25,491 \$26,456 \$32,885 \$169,351 \$791,950	(\$20,786) \$33,066 \$37,341 \$13,754 \$38,714 \$35,815 \$39,780 (\$201,597) \$40,586 \$39,899 \$31,978 (\$106,147)		\$116,486 \$142,541 \$190,506 \$216,488 \$245,399 \$270,762 \$537,766 \$563,258 \$563,258 \$589,714 \$622,599	\$430,715 \$463,781 \$501,122 \$514,876 \$553,589 \$589,405 \$629,184 \$427,587 \$468,173 \$508,023 \$540,001
January 1, 2018 Carryover January February March April May June July August September October November December Total revenue/expenses Variance, Year to Date Average monthly spread	\$60,295 \$63,396 \$61,719 \$64,696 \$64,727 \$65,143 \$65,407 \$66,077 \$66,356 \$64,863 \$63,205	\$89,257 \$27,229 \$26,055 \$47,965 \$25,982 \$28,911 \$25,363 \$267,004 \$25,491 \$26,456 \$32,885 \$169,351	(\$20,786) \$33,066 \$37,341 \$13,754 \$38,714 \$35,815 \$39,780 (\$201,597) \$40,586 \$39,899 \$31,978 (\$106,147) (\$17,597)		\$116,486 \$142,541 \$190,506 \$216,488 \$245,399 \$270,762 \$537,766 \$563,258 \$563,258 \$589,714 \$622,599	\$430,715 \$463,781 \$501,122 \$514,876 \$553,589 \$589,405 \$629,184 \$427,587 \$468,173 \$508,023 \$540,001 \$433,854
January 1, 2018 Carryover January February March April May June July August September October November December December Total revenue/expenses Variance, Year to Date	\$60,295 \$63,396 \$61,719 \$64,696 \$64,727 \$65,143 \$65,407 \$66,077 \$66,356 \$64,863 \$63,205	\$89,257 \$27,229 \$26,055 \$47,965 \$25,982 \$28,911 \$25,363 \$267,004 \$25,491 \$26,456 \$32,885 \$169,351 \$791,950	(\$20,786) \$33,066 \$37,341 \$13,754 \$38,714 \$35,815 \$39,780 (\$201,597) \$40,586 \$39,899 \$31,978 (\$106,147) (\$17,597)		\$116,486 \$142,541 \$190,506 \$216,488 \$245,399 \$270,762 \$537,766 \$563,258 \$563,258 \$589,714 \$622,599	\$430,715 \$463,781 \$501,122 \$514,876 \$553,589 \$589,405 \$629,184 \$427,587 \$468,173 \$508,023 \$540,001
January 1, 2018 Carryover January February March April May June July August September October November December Total revenue/expenses Variance, Year to Date Average monthly spread January 1, 2017 Carryover	\$60,295 \$63,396 \$61,719 \$64,696 \$64,727 \$65,143 \$65,407 \$66,376 \$66,356 \$64,863 \$63,205 \$774,353	\$89,257 \$27,229 \$26,055 \$47,965 \$25,982 \$28,911 \$25,363 \$267,004 \$25,491 \$26,456 \$32,885 \$169,351 \$791,950 2017	(\$20,786) \$33,066 \$37,341 \$13,754 \$38,714 \$35,815 \$39,780 (\$201,597) \$40,586 \$39,899 \$31,978 (\$106,147) (\$17,597) (\$1,466)		\$116,486 \$142,541 \$190,506 \$216,488 \$245,399 \$270,762 \$537,766 \$563,258 \$589,714 \$622,599 \$791,950	\$430,715 \$463,781 \$501,122 \$514,876 \$553,589 \$589,405 \$629,184 \$427,587 \$468,173 \$508,023 \$540,001 \$433,854 \$309,902
January 1, 2018 Carryover January February March April May June July August September October November December Total revenue/expenses Variance, Year to Date Average monthly spread January 1, 2017 Carryover January	\$60,295 \$63,396 \$61,719 \$64,696 \$64,727 \$65,143 \$65,407 \$66,376 \$66,356 \$64,863 \$63,205 \$774,353	\$89,257 \$27,229 \$26,055 \$47,965 \$25,982 \$28,911 \$25,363 \$267,004 \$25,491 \$26,456 \$32,885 \$169,351 \$791,950 2017 \$82,156	(\$20,786) \$33,066 \$37,341 \$13,754 \$38,714 \$35,815 \$39,780 (\$201,597) \$40,586 \$39,899 \$31,978 (\$106,147) (\$17,597) (\$1,466) (\$18,467) \$15,803 \$20,484		\$116,486 \$142,541 \$190,506 \$216,488 \$245,399 \$270,762 \$563,258 \$563,258 \$589,714 \$622,599 \$791,950 \$82,156 \$130,950 \$173,277	\$430,715 \$463,781 \$501,122 \$514,876 \$553,589 \$589,405 \$629,184 \$427,587 \$468,173 \$508,023 \$540,001 \$433,854 \$309,902 \$291,435 \$307,238 \$327,722
January 1, 2018 Carryover January February March April May June July August September October November December Total revenue/expenses Variance, Year to Date Average monthly spread January 1, 2017 Carryover January February March April	\$60,295 \$63,396 \$61,719 \$64,696 \$64,727 \$65,143 \$65,407 \$66,077 \$66,356 \$64,863 \$63,205 \$774,353 \$63,689 \$63,689 \$64,597 \$62,810 \$61,000	\$89,257 \$27,229 \$26,055 \$47,965 \$25,982 \$28,911 \$25,363 \$267,004 \$25,491 \$26,456 \$32,885 \$169,351 \$791,950 2017 \$82,156 \$48,795 \$42,326 \$45,245	(\$20,786) \$33,066 \$37,341 \$13,754 \$38,714 \$35,815 \$39,780 (\$201,597) \$40,586 \$39,899 \$31,978 (\$106,147) (\$17,597) (\$1,466) (\$18,467) \$15,803 \$20,484 \$15,755		\$116,486 \$142,541 \$190,506 \$216,488 \$245,399 \$270,762 \$537,766 \$563,258 \$589,714 \$622,599 \$791,950 \$791,950 \$82,156 \$130,950 \$173,277 \$218,521	\$430,715 \$463,781 \$501,122 \$514,876 \$553,589 \$589,405 \$629,184 \$427,587 \$468,173 \$508,023 \$540,001 \$433,854 \$309,902 \$291,435 \$307,238 \$327,722 \$343,477
January 1, 2018 Carryover January February March April May June July August September October November December Total revenue/expenses Variance, Year to Date Average monthly spread January 1, 2017 Carryover January February March April May	\$60,295 \$63,396 \$61,719 \$64,696 \$64,727 \$65,143 \$65,407 \$66,077 \$66,356 \$64,863 \$63,205 \$774,353 \$63,689 \$63,689 \$64,597 \$62,810 \$61,000 \$64,978	\$89,257 \$27,229 \$26,055 \$47,965 \$25,982 \$28,911 \$25,363 \$267,004 \$25,491 \$26,456 \$32,885 \$169,351 \$791,950 2017 \$82,156 \$48,795 \$42,326 \$45,245 \$42,558	(\$20,786) \$33,066 \$37,341 \$13,754 \$38,714 \$35,815 \$39,780 (\$201,597) \$40,586 \$39,899 \$31,978 (\$106,147) (\$17,597) (\$1,466) (\$18,467) \$15,803 \$20,484 \$15,755 \$22,420		\$116,486 \$142,541 \$190,506 \$216,488 \$245,399 \$270,762 \$537,766 \$563,258 \$589,714 \$622,599 \$791,950 \$791,950 \$82,156 \$130,950 \$173,277 \$218,521 \$261,079	\$430,715 \$463,781 \$501,122 \$514,876 \$553,589 \$589,405 \$629,184 \$427,587 \$468,173 \$508,023 \$540,001 \$433,854 \$309,902 \$291,435 \$307,238 \$327,722 \$343,477 \$365,897
January 1, 2018 Carryover January February March April May June July August September October November December Total revenue/expenses Variance, Year to Date Average monthly spread January 1, 2017 Carryover January February March April May June	\$60,295 \$63,396 \$61,719 \$64,696 \$64,727 \$65,143 \$65,407 \$66,077 \$66,356 \$64,863 \$63,205 \$774,353 \$63,689 \$64,597 \$62,810 \$61,000 \$64,978 \$63,644	\$89,257 \$27,229 \$26,055 \$47,965 \$25,982 \$28,911 \$25,582 \$267,004 \$25,491 \$26,456 \$32,885 \$169,351 \$791,950 2017 \$82,156 \$48,795 \$42,326 \$448,795 \$42,326 \$45,245 \$448,864	(\$20,786) \$33,066 \$37,341 \$13,754 \$38,714 \$35,815 \$39,780 (\$201,597) \$40,586 \$39,899 \$31,978 (\$106,147) (\$17,597) (\$1,466) (\$18,467) \$15,803 \$20,484 \$15,755 \$22,420 \$14,780		\$116,486 \$142,541 \$190,506 \$216,488 \$245,399 \$270,762 \$537,766 \$563,258 \$589,714 \$622,599 \$791,950 \$791,950 \$791,950 \$130,950 \$173,277 \$218,521 \$261,079 \$309,943	\$430,715 \$463,781 \$501,122 \$514,876 \$553,589 \$589,405 \$629,184 \$427,587 \$468,173 \$508,023 \$540,001 \$433,854 \$309,902 \$291,435 \$307,238 \$327,722 \$343,477 \$365,897 \$380,677
January 1, 2018 Carryover January February March April May June July August September October November December Total revenue/expenses Variance, Year to Date Average monthly spread January 1, 2017 Carryover January February March April May June July	\$60,295 \$63,396 \$61,719 \$64,696 \$64,727 \$65,143 \$65,407 \$66,077 \$66,356 \$64,863 \$63,205 \$774,353 \$63,689 \$64,597 \$62,810 \$64,597 \$62,810 \$64,978 \$63,644 \$63,338	\$89,257 \$27,229 \$26,055 \$47,965 \$25,982 \$28,911 \$25,363 \$267,004 \$25,491 \$26,456 \$32,885 \$169,351 \$791,950 2017 \$82,156 \$48,795 \$42,326 \$445,245 \$42,558 \$48,864 \$40,224	(\$20,786) \$33,066 \$37,341 \$13,754 \$38,714 \$35,815 \$39,780 (\$201,597) \$40,586 \$39,899 \$31,978 (\$106,147) (\$17,597) (\$106,147) (\$17,597) (\$1,466) (\$18,467) \$15,803 \$20,484 \$15,755 \$22,420 \$14,780 \$23,114		\$116,486 \$142,541 \$190,506 \$216,488 \$245,399 \$270,762 \$537,766 \$563,258 \$589,714 \$622,599 \$791,950 \$791,950 \$791,950 \$130,950 \$173,277 \$218,521 \$261,079 \$309,943 \$350,167	\$430,715 \$463,781 \$501,122 \$514,876 \$553,589 \$589,405 \$629,184 \$427,587 \$468,173 \$508,023 \$540,001 \$433,854 \$309,902 \$291,435 \$307,238 \$327,722 \$343,477 \$365,897 \$380,677 \$403,791
January 1, 2018 Carryover January February March April May June July August September October November December Total revenue/expenses Variance, Year to Date Average monthly spread January 1, 2017 Carryover January February March April May June July August	\$60,295 \$63,396 \$61,719 \$64,696 \$64,727 \$65,143 \$65,407 \$66,077 \$66,356 \$64,863 \$63,205 \$774,353 \$63,689 \$64,597 \$62,810 \$64,597 \$62,810 \$64,978 \$63,644 \$63,338 \$64,776	\$89,257 \$27,229 \$26,055 \$47,965 \$25,982 \$28,911 \$25,363 \$267,004 \$25,491 \$26,456 \$32,885 \$169,351 \$791,950 2017 \$82,156 \$48,795 \$42,326 \$445,245 \$42,558 \$445,245 \$42,558 \$48,864 \$40,224 \$97,871	(\$20,786) \$33,066 \$37,341 \$13,754 \$38,714 \$35,815 \$39,780 (\$201,597) \$40,586 \$39,899 \$31,978 (\$106,147) (\$17,597) (\$106,147) (\$17,597) (\$1,466) (\$18,467) \$15,803 \$20,484 \$15,755 \$22,420 \$14,780 \$23,114 (\$33,095)		\$116,486 \$142,541 \$190,506 \$216,488 \$245,399 \$270,762 \$537,766 \$563,258 \$589,714 \$622,599 \$791,950 \$791,950 \$791,950 \$130,950 \$156,200 \$15	\$430,715 \$463,781 \$501,122 \$514,876 \$553,589 \$589,405 \$629,184 \$427,587 \$468,173 \$508,023 \$540,001 \$433,854 \$309,902 \$291,435 \$307,238 \$327,722 \$343,477 \$365,897 \$380,677 \$403,791 \$370,696
January 1, 2018 Carryover January February March April May June July August September October November December Total revenue/expenses Variance, Year to Date Average monthly spread January 1, 2017 Carryover January February March April May June July August September	\$60,295 \$63,396 \$61,719 \$64,696 \$64,727 \$65,143 \$65,407 \$66,077 \$66,077 \$66,356 \$64,863 \$63,205 \$774,353 \$63,689 \$64,597 \$62,810 \$61,000 \$64,978 \$63,644 \$63,338 \$64,776 \$66,126	\$89,257 \$27,229 \$26,055 \$47,965 \$25,982 \$28,911 \$25,363 \$267,004 \$25,491 \$26,456 \$32,885 \$169,351 \$791,950 2017 \$82,156 \$48,795 \$42,326 \$45,245 \$445,245 \$442,558 \$48,864 \$40,224 \$97,871 \$35,324	(\$20,786) \$33,066 \$37,341 \$13,754 \$38,714 \$35,815 \$39,780 (\$201,597) \$40,586 \$39,899 \$31,978 (\$106,147) (\$17,597) (\$106,147) (\$17,597) (\$14,466) (\$18,467) \$15,803 \$20,484 \$15,755 \$22,420 \$14,780 \$23,114 (\$33,095) \$30,803		\$116,486 \$142,541 \$190,506 \$216,488 \$245,399 \$270,762 \$537,766 \$563,258 \$7589,714 \$622,599 \$791,950 \$791,950 \$791,950 \$130,950 \$130,950 \$173,277 \$218,521 \$261,079 \$309,943 \$350,167 \$448,037 \$483,361	\$430,715 \$463,781 \$501,122 \$514,876 \$553,589 \$589,405 \$629,184 \$427,587 \$468,173 \$508,023 \$540,001 \$433,854 \$309,902 \$291,435 \$307,238 \$327,722 \$343,477 \$365,897 \$380,677 \$403,791 \$370,696 \$401,499
January 1, 2018 Carryover January February March April May June July August September October November December Total revenue/expenses Variance, Year to Date Average monthly spread January 1, 2017 Carryover January February March April May June July August September October	\$60,295 \$63,396 \$61,719 \$64,696 \$64,727 \$65,143 \$65,407 \$66,077 \$66,077 \$66,356 \$64,863 \$63,205 \$774,353 \$64,597 \$62,810 \$61,000 \$64,978 \$63,644 \$63,338 \$64,776 \$66,126 \$65,088	\$89,257 \$27,229 \$26,055 \$47,965 \$25,982 \$28,911 \$25,363 \$267,004 \$25,491 \$26,456 \$32,885 \$169,351 \$791,950 2017 \$82,156 \$48,795 \$42,326 \$45,245 \$45,245 \$448,795 \$42,326 \$45,245 \$448,795 \$42,326 \$45,245 \$448,795 \$42,326 \$45,245 \$45,245 \$448,795 \$42,326 \$45,245 \$45,245 \$448,795 \$42,326 \$45,245 \$45,245 \$46,224 \$37,334	(\$20,786) \$33,066 \$37,341 \$13,754 \$38,714 \$35,815 \$39,780 (\$201,597) \$40,586 \$39,899 \$31,978 (\$106,147) (\$17,597) (\$1,466) (\$18,467) \$15,803 \$20,484 \$15,755 \$22,420 \$14,780 \$23,114 (\$33,095) \$30,803 \$27,754		\$116,486 \$142,541 \$190,506 \$216,488 \$245,399 \$270,762 \$537,766 \$563,258 \$589,714 \$622,599 \$791,950 \$791,950 \$791,950 \$173,277 \$218,521 \$261,079 \$309,943 \$350,167 \$448,037 \$483,361 \$520,695	\$430,715 \$463,781 \$501,122 \$514,876 \$553,589 \$589,405 \$629,184 \$427,587 \$468,173 \$508,023 \$540,001 \$433,854 \$309,902 \$291,435 \$307,238 \$327,722 \$343,477 \$365,897 \$380,677 \$403,791 \$370,696 \$401,499 \$429,253
January 1, 2018 Carryover January February March April May June July August September October November December Total revenue/expenses Variance, Year to Date Average monthly spread January 1, 2017 Carryover January February March April May June July August September October November	\$60,295 \$63,396 \$61,719 \$64,696 \$64,727 \$65,143 \$65,407 \$66,077 \$66,356 \$64,863 \$63,205 \$774,353 \$63,689 \$64,597 \$62,810 \$61,000 \$64,978 \$63,644 \$63,638 \$63,644 \$63,338 \$64,776 \$66,126 \$65,088 \$62,771	\$89,257 \$27,229 \$26,055 \$47,965 \$25,982 \$28,911 \$25,363 \$267,004 \$25,491 \$26,456 \$32,885 \$169,351 \$791,950 2017 \$82,156 \$48,795 \$42,326 \$45,245 \$448,795 \$42,558 \$48,864 \$40,224 \$97,871 \$35,324 \$37,334 \$47,875	(\$20,786) \$33,066 \$37,341 \$13,754 \$38,714 \$35,815 \$39,780 (\$201,597) \$40,586 \$39,899 \$31,978 (\$106,147) (\$17,597) (\$1,466) (\$18,467) \$15,803 \$20,484 \$15,755 \$22,420 \$14,780 \$23,114 (\$33,095) \$30,803 \$27,754 \$14,896	(\$50)	\$116,486 \$142,541 \$190,506 \$216,488 \$245,399 \$270,762 \$537,766 \$563,258 \$589,714 \$622,599 \$791,950 \$791,950 \$791,950 \$173,277 \$218,521 \$261,079 \$309,943 \$350,167 \$448,037 \$483,361 \$520,695 \$568,570	\$430,715 \$463,781 \$501,122 \$514,876 \$553,589 \$589,405 \$629,184 \$427,587 \$468,173 \$508,023 \$540,001 \$433,854 \$309,902 \$291,435 \$307,238 \$327,722 \$343,477 \$365,897 \$380,677 \$403,791 \$370,696 \$401,499 \$429,253 \$444,149
January 1, 2018 Carryover January February March April May June July August September October November December Total revenue/expenses Variance, Year to Date Average monthly spread January 1, 2017 Carryover January February March April May June July August September October November December	\$60,295 \$63,396 \$61,719 \$64,696 \$64,727 \$65,143 \$65,407 \$66,077 \$66,356 \$64,863 \$63,205 \$774,353 \$64,597 \$62,810 \$61,000 \$64,978 \$63,644 \$63,338 \$64,776 \$66,126 \$65,088 \$62,771 \$61,294	\$89,257 \$27,229 \$26,055 \$47,965 \$25,982 \$28,911 \$25,363 \$267,004 \$25,491 \$26,456 \$32,885 \$169,351 \$791,950 2017 \$82,156 \$48,795 \$42,326 \$45,245 \$448,795 \$42,558 \$48,864 \$40,224 \$97,871 \$35,324 \$37,334 \$47,875 \$53,914	(\$20,786) \$33,066 \$37,341 \$13,754 \$38,714 \$35,815 \$39,780 (\$201,597) \$40,586 \$39,899 \$31,978 (\$106,147) (\$17,597) (\$1,466) (\$18,467) \$15,803 \$20,484 \$15,755 \$22,420 \$14,780 \$23,114 (\$33,095) \$30,803 \$27,754		\$116,486 \$142,541 \$190,506 \$216,488 \$245,399 \$270,762 \$537,766 \$563,258 \$589,714 \$622,599 \$791,950 \$791,950 \$791,950 \$173,277 \$218,521 \$261,079 \$309,943 \$350,167 \$448,037 \$483,361 \$520,695	\$430,715 \$463,781 \$501,122 \$514,876 \$553,589 \$589,405 \$629,184 \$427,587 \$468,173 \$508,023 \$540,001 \$433,854 \$309,902 \$291,435 \$307,238 \$327,722 \$343,477 \$365,897 \$380,677 \$403,791 \$370,696 \$401,499 \$429,253
January 1, 2018 Carryover January February March April May June July August September October November December Total revenue/expenses Variance, Year to Date Average monthly spread January 1, 2017 Carryover January February March April May June July August September October November December Total revenue/expenses	\$60,295 \$63,396 \$61,719 \$64,696 \$64,727 \$65,143 \$65,407 \$66,077 \$66,356 \$64,863 \$63,205 \$774,353 \$63,689 \$64,597 \$62,810 \$61,000 \$64,978 \$63,644 \$63,638 \$63,644 \$63,338 \$64,776 \$66,126 \$65,088 \$62,771	\$89,257 \$27,229 \$26,055 \$47,965 \$25,982 \$28,911 \$25,363 \$267,004 \$25,491 \$26,456 \$32,885 \$169,351 \$791,950 2017 \$82,156 \$48,795 \$42,326 \$45,245 \$448,795 \$42,558 \$48,864 \$40,224 \$97,871 \$35,324 \$37,334 \$47,875	(\$20,786) \$33,066 \$37,341 \$13,754 \$38,714 \$35,815 \$39,780 (\$201,597) \$40,586 \$39,899 \$31,978 (\$106,147) (\$17,597) (\$1,466) (\$18,467) \$15,803 \$20,484 \$15,755 \$22,420 \$14,780 \$23,114 (\$33,095) \$30,803 \$27,754 \$14,896 \$7,379	(\$50)	\$116,486 \$142,541 \$190,506 \$216,488 \$245,399 \$270,762 \$537,766 \$563,258 \$589,714 \$622,599 \$791,950 \$791,950 \$791,950 \$173,277 \$218,521 \$261,079 \$309,943 \$350,167 \$448,037 \$483,361 \$520,695 \$568,570	\$430,715 \$463,781 \$501,122 \$514,876 \$553,589 \$589,405 \$629,184 \$427,587 \$468,173 \$508,023 \$540,001 \$433,854 \$309,902 \$291,435 \$307,238 \$327,722 \$343,477 \$365,897 \$380,677 \$403,791 \$370,696 \$401,499 \$429,253 \$444,149 \$451,501
January 1, 2018 Carryover January February March April May June July August September October November December Total revenue/expenses Variance, Year to Date Average monthly spread January 1, 2017 Carryover January February March April May June July August September October November December	\$60,295 \$63,396 \$61,719 \$64,696 \$64,727 \$65,143 \$65,407 \$66,077 \$66,356 \$64,863 \$63,205 \$774,353 \$64,597 \$62,810 \$61,000 \$64,978 \$63,644 \$63,338 \$64,776 \$66,126 \$65,088 \$62,771 \$61,294	\$89,257 \$27,229 \$26,055 \$47,965 \$25,982 \$28,911 \$25,363 \$267,004 \$25,491 \$26,456 \$32,885 \$169,351 \$791,950 2017 \$82,156 \$48,795 \$42,326 \$45,245 \$448,795 \$42,558 \$48,864 \$40,224 \$97,871 \$35,324 \$37,334 \$47,875 \$53,914	(\$20,786) \$33,066 \$37,341 \$13,754 \$38,714 \$35,815 \$39,780 (\$201,597) \$40,586 \$39,899 \$31,978 (\$106,147) (\$17,597) (\$1,466) (\$18,467) \$15,803 \$20,484 \$15,755 \$22,420 \$14,780 \$23,114 (\$33,095) \$30,803 \$27,754 \$14,896	(\$50)	\$116,486 \$142,541 \$190,506 \$216,488 \$245,399 \$270,762 \$537,766 \$563,258 \$589,714 \$622,599 \$791,950 \$791,950 \$791,950 \$173,277 \$218,521 \$261,079 \$309,943 \$350,167 \$448,037 \$483,361 \$520,695 \$568,570	\$430,715 \$463,781 \$501,122 \$514,876 \$553,589 \$589,405 \$629,184 \$427,587 \$468,173 \$508,023 \$540,001 \$433,854 \$309,902 \$291,435 \$307,238 \$327,722 \$343,477 \$365,897 \$380,677 \$403,791 \$370,696 \$401,499 \$429,253 \$444,149

Sales Tax Fund Monthly Income/Expense Comparison Beginning Monthly Monthly Journal Ending Expense Balance Receipts Expenses Entries To-Date Balance 2020 \$595,432 \$31,268 \$81,947 \$31,268 \$646,111 \$646,111 \$90,829 \$31,070 \$62,339 \$705,870 \$705,870 \$73,659 \$37,463 \$99,802 \$742,066 \$742,066 \$77,335 \$82,442 \$182,243 \$736,959 \$736,959 \$80,750 \$102,063 \$284,307 \$715,646 \$88,815 \$206,290 \$490,597 \$598,171 \$715,646 \$598,171 \$85,544 \$33,543 \$524,139 \$650,172

July	\$J90,171	<i>ф</i> 00,044	φ 3 3,545		<i>ф</i> 524,159	φ030,17Z	φ02,00 i
August	\$650,172	\$97,320	\$30,913		\$555,053	\$716,579	\$66,407
September	\$716,579	\$85,215	\$35,990		\$591,043	\$765,804	\$49,225
October	\$765,804	\$87,491	\$37,327		\$628,370	\$815,968	\$50,164
November	\$815,968	\$120	\$41,223		\$669,593	\$774,864	(\$41,104)
December	\$774,864	\$167,287	\$46,268		\$715,861	\$895,883	\$121,019
	Totals	\$1,016,312	\$715,861	\$0.00	Change in F	und Balance	\$300,451
			2019				
January	\$793,442	\$329	\$53,896		\$53,896	\$739,875	(\$53,567)
February	\$739,875	\$169,652	\$55,779		\$109,674	\$853,748	\$113,873
March	\$853,748	\$70,032	\$44,350		\$154,025	\$879,430	\$25,682
April	\$879,430	\$72,379	\$46,618		\$200,643	\$905,191	\$25,761
Мау	\$905,191	\$78,733	\$29,890		\$230,533	\$954,034	\$48,843
June	\$954,034	\$85,285	\$37,299		\$267,832	\$1,002,019	\$47,985
July	\$1,002,019	\$84,997	\$607,712		\$875,544	\$479,304	(\$522,715)
August	\$479,304	\$82,389	\$102,196		\$977,740	\$459,497	(\$19,808)
September	\$459,497	\$88,262	\$87,797		\$1,065,538	\$459,961	\$465
October	\$459,961	\$77,368	\$42,851		\$1,108,388	\$494,478	\$34,517
November	\$494,478	\$81,425	\$30,969		\$1,139,358	\$544,934	\$50,455
December	\$544,934	\$83,396	\$32,898		\$1,172,256	\$595,432	\$50,499
	Totals	\$974,246	\$1,172,256	\$0	Change in F	und Balance	(\$198,010)
			2018				
January	\$790,693	\$79,382	\$84,251		\$84,251	\$785,823	(\$4,869)
February	\$785,823	\$85,465	\$40,969		\$125,220	\$830,319	\$44,496
March	\$830,319	\$76,849	\$32,938		\$158,158	\$874,231	\$43,912
April	\$874,231	\$74,413	\$65,151		\$223,310	\$883,493	\$9,262
Мау	\$883,493	\$86,532	\$37,351		\$260,661	\$932,673	\$49,181
June	\$932,673	\$80,468	\$48,363		\$309,024	\$964,778	\$32,104
July	\$964,778	\$379,919	\$60,164		\$369,188	\$1,284,532	\$319,755
August	\$1,284,532	\$88,873	\$33,657		\$402,844	\$1,339,749	\$55,217
September	\$1,339,749	\$77,708	\$42,833		\$445,677	\$1,374,624	\$34,875
October	\$1,374,624	\$87,481	\$612,054		\$1,057,731	\$850,051	(\$524,573)
November	\$850,051	\$74,665	\$87,375		\$1,145,107	\$837,341	(\$12,710)
December	\$837,341	\$79,503	\$123,402		\$1,268,509	\$793,442	(\$43,899)
	Totals	\$1,271,258	\$1,268,509	\$0	Change in F	und Balance	\$2,749
			2017				
January	\$928,525	\$81,168	\$47,598		\$47,598	\$962,094	\$33,570
February	\$962,094	\$83,422	\$32,039		\$79,637	\$1,013,478	\$51,383
March	\$1,013,478	\$72,554	\$45,739		\$125,376	\$1,040,293	\$26,815
April	\$1,040,293	\$69,934	\$36,912		\$162,287	\$1,073,315	\$33,023
Мау	\$1,073,315	\$75,458	\$62,421		\$224,708	\$1,086,352	\$13,037
June	\$1,086,352	\$78,366	\$100,275		\$324,984	\$1,064,443	(\$21,909)
July	\$1,064,443	\$81,919	\$54,111		\$379,095	\$1,092,251	\$27,808
August	\$1,092,251	\$83,650	\$85,857		\$464,952	\$1,090,044	(\$2,207)
September	\$1,090,044	\$73,870	\$43,336		\$508,288	\$1,120,577	\$30,534
October	\$1,120,577	\$80,013	\$93,999		\$602,287	\$1,106,591	(\$13,986)
		* · · * * *	MO44 404		¢042 710	\$976,123	(\$130,469)
November	\$1,106,591	\$110,963	\$241,431		\$843,719	φ970, IZ3	
November December	\$1,106,591 \$976,123	\$110,963 \$69,359	\$241,431 \$254,789		\$843,719 \$1,098,508	\$790,693	(\$185,430)

Month

January

February

March

April

May

June

July

Difference

\$50,679

\$59,759

\$36,196

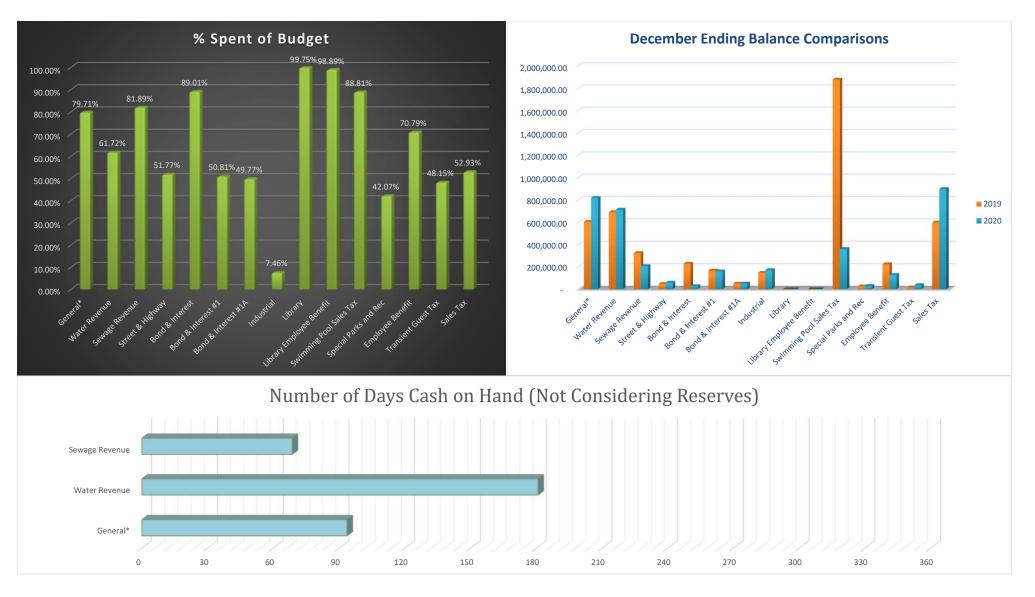
(\$5,106)

(\$21,313)

(\$117,475)

\$52,001

Monthly Summary



	Date approved or agreement	Estimated project cost (includes		Expenses to date or Amount earned	
Project	date	engineering)	Funding source	per contract	Notes
Street Replacement - Broadway, 14th to 15 and 15th, Broadway to Center		\$170,688.00	Sales Tax Fund	\$170,688.00	Completed
CIPP 2020		\$320,227.40	Sewer Revenue	\$304,294.70	Completed
AED Purchase		\$13,949.00	General Fund	\$13,949.00	Completed
CCLIP Pavement Reconstruction 10th St		\$1,683,500.00	\$1,000,000 from KDOT/ \$683,500from Sales Tax	\$683,500.00	Completed
Water Line Replacement		\$315,335.00	Water Revenue	\$0.00	Out to Bid
ADA Ramps		\$49,005.00	Sales Tax Fund	\$49,005.00	Completed
New Fire Station		\$1,195,000.00	General Fund/CDBG	\$41,910.00	Under Construction
Art Center - Mortar Pointing		\$10,000.00	General Fund	\$0.00	
Lakeview Storm Water Engineering		\$20,100.00	General	\$18,108.00	Grant Application On Hold
Broadway - 7th Street Intersection		\$250,556.00	KDOT Funding \$179,582	\$71,000.00	Completed
Water Slide Rehab		\$21,900.00	Swimming Pool	\$19,900.00	Completed
City Hall Meeting Room A/V Improvements		\$74,455.05	Audio Visual Improvements to City Hall Meeting room	\$74,455.05	Completed
Totals		\$3,954,027.45		\$1,446,809.75	
Net expense/obligation/potential expense to date			Net expense/obligation/potential expense with cost shares figured in. ential Projects	\$1,446,809.75	
Geometric Improvement: 11th Road and US 36			Access Management		
Stop Light Sensors		\$120,000.00	Temp Note and/or KDOT Funding		
	F	Projects identi	fied but not funded		
CCLIP Pavement Reconstruction 10th St		\$1,306,589.00	Temp Note and KDOT Funding		10th Street - Spring to Jackson
Broadway - 7th Street Corridor		\$2,000,000.00	Transportation Alternative Grant		
Geometric Improvement: Hwy 77 and US 36		\$672,375.00	KDOT Funding		
Geometric Improvement: 12th Rd and US 36			Access Management		